CAMBRIDGE



Ship or Sheep?

An intermediate pronunciation course

Third edition



Ann Baker

MEN

CONTENTS

Acknowledgements	iv		Section B	
Introduction for students	v		Consonants	79
Introduction for teachers	vii		23 p (pen)	81
Diagnostic Tests	ix		24 b (baby)	85
			25 t (table)	89
Section A			26 d (door)	93
Vowels	1	4	27 k (key)	97
1 i: (sheep)	3	ţ.	28 g (girl)	101
2 i (ship)	7		29 Review	105
3 e (pen)	11		30 s (sun)	107
4 æ (man)	15		31 z (zoo)	110
5 Λ (cup)	19		32 ∫ (shoe)	114
6 a: (heart)	23		33 3 (television)	117
7 Review	27		34 t∫ (chip)	120
8 p (clock)	29		35 d ₃ (January)	124
9 o: (ball)	33		36 Review	128
10 υ (book)	36		37 f (fan)	131
11 u: (boot)	39		38 v (van)	135
12 3: (girl)	43		39 w (window)	139
13 ə (a camera)	48		40 j (yellow)	143
14 Review	52		41 h (hat)	147
15 ei (male)	54		42 θ (thin)	151
16 aı (fine)	57		43 ð (the feather)	155
17 or (pox)	60		44 Review	159
18 au (house)	63		45 m (mouth)	162
19 ອບ (phone)	66		46 n (nose	165
20 тә (year)	70		47 η (ring)	168
21 eə (chair)	73		48 l (letter); (ball)	172
22 Review	76		49 r (rain)	176
			50 Review	180
			Overview	183
			Mask	185
			Key	186

THANKS AND ACKNOWLEDGEMENTS

In the preparation of this new edition I would like to thank:

Sally Mellersh (formerly of Hammersmith and West London College) for updating and expanding the *List of likely errors* to accompany the new editions of *Ship or Sheep?* and *Tree or Three?* by its inclusion on the website

(http://www.cambridge.org/elt/elt_projectpage.asp?id=2500905).

David McCreath for IT assistance and contribution to my computer literacy. Sandra Turner for help with typing.

My editors Nóirín Burke, Frances Amrani and Yvonne Harmer, as well as the following teachers from all over the world who commented during development and gave me such practical advice:

Michele Chartrand-Hirsch, France; Ian Chitty, UK; David Deterding, Singapore; Sylvie Donna, UK; Elizabeth Downey, New Zealand; Lynda Edwards, UK; Laura Hancock, UK; David Hill, Australia; Kip Kelland, Italy; Kathy Keohane, UK; Andrea Paul, Australia; Gordon Francis Robinson, Singapore; Julietta Ann Schoenmann, UK; Roger Scott, UK

Peter Hobbs and other teachers of International House Sydney, who allowed me to observe and co-teach their classes; Shân Jones, for class observation at Blacktown TAFE College.

I would like to continue to thank Amir Pirouzan, Jean Crocker and John Lipscomb for their advice and encouragement during the preparation of the original edition of *Ship or Sheep?* Also Philippa Lipscomb and other teachers of the British Council, Teheran, who helped with the first class try-outs.

The publisher has used its best endeavours to ensure that the URLs for external websites referred to in this book are correct and active at the time of going to press. However, the publisher has no responsibility for the websites and can make no guarantee that a site will remain live or that the content is or will remain appropriate.

Illustrations by: Johanna Boccardo, Pat Murray, Felicity House and Tony Wilkins

Cover design by Pentacor Book Design

Designed and typeset by Hart McLeod

INTRODUCTION FOR STUDENTS

- Seven of the 50 units in this book are review units. Each of the other units introduces a different English sound, as well as other aspects of pronunciation (e.g. stress, intonation) which are also important for successful communication in English.
- You can use this book either working alone or with a class + teacher.
- · You will need:
 - equipment to listen to the CD, and equipment to record your voice
 - a small mirror to compare your lip positions with the pictures
 - Your mask (cut it out from page 185). You will use it at the beginning of most units (but not Unit 1). You can also use it for extra practice of sounds that are difficult for you.
- First, find out which units are most important for you. To do this:
 - If possible, check your mother tongue in the List of likely errors (see website: http://www.cambridge.org/elt/elt_projectpage.asp?id=2500905) and make a printout of that part of the list.
 - Do at least one of the Diagnostic Tests (see pages ix-xi). If you are working alone, do Test A. Test B needs the help of a teacher, native speaker or near-native speaker. If you are working with a teacher, he/she will decide whether you do the tests.
- · Decide whether you want to:
 - work first on the most important units for you, or
 - begin at the beginning and work through the book, spending more time on the most important units for you. You can choose to work simultaneously on Section A (vowels) and Section B (consonants). You can also do the seven review units.
- Read *Making English sounds* before beginning each section (see pages 1–2, 79–80). This introduces some essential vocabulary.
- Symbols used in the book:
 - means this material is recorded.
 - means the answers are in the Key (see pages 186-224).

means this exercise is suitable for a group or pair of students. If you are a student working alone, you could try it by using your imagination, e.g. by imagining another student.

- means 'use the mask' (see page vi).
- means 'visit the website to practise'.
- Other symbols used:
 - Intonation is shown with arrows:

The main word stress is shown in bold, e.g. pronunciation, student. Sentence stress is shown with underlining, e.g. <u>Sentence stress</u> is <u>shown</u> with under<u>lin</u>ing, or sometimes with big and small circles:

OoOoOooOo (Sentence stress is shown with underlining).





- Phonetic symbols used in this book are the International Phonetic
 Alphabet (IPA) (the Contents page shows all the symbols used). You can
 use this book without knowing these symbols, but it is useful to learn
 them so that you can check the pronunciation of new words in a
 dictionary. The Cambridge Advanced Learner's Dictionary uses these
 symbols.
- In most units (but not in Unit 1), Exercise 2 *Minimal pairs* gives you practice in contrasting two sounds in words and sentences. If you don't have one of the two sounds in your language, practising the pairs of sounds can sometimes help you to hear and then produce the English sound.
- Dialogues are recorded. You can backtrack on the CD to repeat them as many times as you want. If you don't like backtracking, listen to the dialogue after you have done the dialogue tasks.

The Mask

There are two ways in which you can use the mask (which you cut out from page 185):

- 1 At the beginning of the minimal pair exercises Here, you are instructed to use the mask in most units after Unit 1. The mask symbol at the beginning of the exercise indicates 'use the mask'. You can start the minimal pair practice with the mask covering the written words, just looking at the pictures and listening to the pair sounds (first in words and then in sentences). This will help you to focus on really listening to the sounds first. After you have listened for the first time, you can backtrack on the CD to listen again and repeat.
- 2 Extra practice of difficult sounds You can also use the mask, for example at the end of a unit, to enjoy extra practice of sounds that are difficult for you. Here, your task with the mask is to try to produce the contrasting sounds correctly while trying to remember the words and sentences. (e.g. 1 Mask on listen and repeat. 2 Mask off read aloud. 3 Mask on remember and say aloud. 4 Mask off read aloud to check.)

Other ways of having extra practice of difficult sounds

- 1 Make playing cards by photocopying the minimal pair charts (e.g. four copies) and cutting out the pairs. You can then play some of the card games described in the review units. If working alone, play *Pick up pairs*, Unit 7, page 27 or *Pick up same sounds*, Unit 14, page 52.
- 2 Check on the website (http://www.cambridge.org/elt/elt_projectpage.asp?id=2500905) to see if there is any extra practice material for this sound.

INTRODUCTION FOR TEACHERS

- Please read the Introduction for Students on pages v-vi.
- Level This book is written for intermediate students, but previous editions have also been used by students at other levels. *Tree or Three?* is written for beginner–elementary level.
- Class/Student working alone The instructions are written for a student working alone, but can be used for classroom teaching as well. See the symbols in the students' introduction, especially
- Diagnostic Tests You can use these if you need to assess students' difficulties. But if you already know this for your class, you can choose to skip the tests and decide whether you want the students to work through the book or focus only on some units.

 Students working alone can self-administer Test A with or without your input. To administer Test B, students can be asked to record their individual performances for your assessment. Or you may prefer to do this with them so that you can immediately check possible 'reading' rather than pronouncing mistakes, by asking them to listen and repeat the item.
- List of likely errors This is on the website so that it can be added to. It can be found at http://www.cambridge.org/elt/elt_projectpage.asp?id=2500905. It would be useful for each student to have a printout of the relevant part of this list.
- Minimal pairs In this book, these are pairs of words/sentences which differ by only one sound, e.g. *Bill bought a sheep./Bill bought a ship*. These sometimes help students to hear and then pronounce sounds that are difficult for them. You may want to extend students' class practice of particular minimal pairs by inventing games or playing the following:
 - Card games These are described in Exercise 1 of the review units.
 Make more copies if using pairs from only one unit. This book is copyright, but permission is granted to make a single copy of the cards described in the review units, for the sole purpose of playing the card games outlined.
 - 'Fingers' For each pair, say words rapidly at random, e.g. sheep sheep sheep ship ship sheep ship. Students show with one or two fingers if they hear sound 1 or sound 2. Students practise in pairs and then back to back.

- 'Mingling' Each student has one of the minimal pair cards. Students mingle (move around randomly), not showing their cards but repeating their word to find the others with the same sound. They form a group, which checks correct membership. The first group to complete their set of words with the same sound wins. Students swap cards within their group and check pronunciation of new words before all mingling again to find the person in the other group with the other half of their minimal pair. Students change cards with that person and check each other's pronunciation. Then start the mingling game from the beginning so both sounds are used.
- The mask (See Introduction for Students.) The purpose of the mask is twofold:
 - to allow students to listen to and practise the minimal pair sounds first in words and then in sentences without being distracted by the written word
 - for extra practice of sounds they find difficult.

DIAGNOSTIC TESTS

All students should do Test A.

Test B requires the help of a teacher, native speaker or near-native speaker of English.

The tests are not to give you a mark. They may help you to find out which sounds and other aspects of English pronunciation could be the most difficult for you. You should also check this in the *List of likely errors* on the website: http://www.cambridge.org/elt/elt_projectpage.asp?id=2500905.

TEST A

Section 1 Sound discrimination

A2 Do not stop the recording or repeat. In each item you will hear two words. Sometimes the two words are the same. Sometimes they have one sound that is different. Listen once only to each item and tick the S (same) column or the D (different) column. If you are not sure, tick the question mark (?) column.

EXAMPLE If you hear, 'sheep sheep' tick the S column.

If you hear, 'sheep ship' tick the D column.

If you are not sure, tick the? column.

	S	D	3		S	D	3		S	D	?		S	D	3
1a				6a				12a				17a			
1b				6b				12b				17b			
2a				7a				13a				18a			
2b				7b				13b				18b			
2c				7c				14a				19a			
За				8a				14b				19b			
3b				8b				14c				20a			
4a				9a				14d				21a			
4b				9b				15a				22a			
5a				10a				15b				22b			
5b				10b				16a				23a			
5c				11a				16b				23b			
				11b				16c				24a			

Section 2 Intonation

A3 Do not stop the recording or repeat. Listen to Lucy talking to Lesley on the telephone. In some items her voice goes up () at the end. In some items her voice goes down (). Tick the or column for each item. If you are not sure, tick the? column. Listen to the example first.

EXAMPLE a) That's Lesley, isn't it?

b) That's Lesley, isn't it?

	1	~	?		1	7	?
1				6			10
2				7			
3				8			
4				9			
5				10			

Section 3 Word stress

Do not stop the recording or repeat. In each item, tick the one word that is different from the others.

EXAMPLE items column number alone / listen

- 1 nowhere birthday mistake toilet postcard
- 2 guitar eighteen today machine English
- 3 away brother breakfast frightened valley
- 4 comfortable vegetables photograph lemonade minimal
- 5 telephoning supermarket conversation exercises helicopter

TEST B

(Note: This test requires the help of a teacher, native speaker, or nearnative speaker of English.)

Ask the student to read each test item, and record the grading on the result sheet (page xii).

A student's performance can be recorded, or the student can be asked to repeat an item as many times as necessary to record a result. The reasons for mispronunciation are many, and some may be caused by reading difficulty. To check this, say the mispronounced word correctly and ask the student to repeat it. If the student can then say it correctly, add the symbol R to your grading on that item, indicating that the student can pronounce this sound but may have difficulty when reading it.

Suggested symbols for grading: ✓ no difficulty with this sound

X difficulty with this sound

R may have difficulty reading this sound

Shopping list

- 1 some cheese (cheap cheese); some tea (Chinese tea)
- 2 fifty biscuits; four fish
- 3 ten eggs (big eggs)
- 4 jam; apples and oranges; a cabbage
- 5 ten tomatoes (large tomatoes)
- 6 five kilos of veal (very good veal)
- 7 some strong string (long string)
- 8 four forks (small forks); spoons; cups; small paper plates
- 9 some good sugar; milk; coffee; a cake
- 10 pick up Jude's blue shoes at the shoe shop; two kilos of brown rice; a grapefruit
- 11 nuts; honey; half a dozen hot buns
- 12 one lemon; nine brown onions; flowers for the house
- 13 some paper for my mother's letters; collect Grandfather's leather jacket from the cleaner's
- 14 a girl's shirt and skirt (size thirteen); cold drinks (don't get dry ginger); some good bread
- 15 eight small cakes and paper plates; some sausages for supper
- 16 some vellow roses for your sister
- 17 white wine (sweet wine); some ice
- 18 beer for Bob (buy it from the pub near here)
- 19 some shampoo for Claire's hair; some pears
- 20 some tins of New Zealand peas, or frozen beans
- 21 fresh English fish from the fish shop
- 22 a toy for the little boy (a blue or yellow ball)
- 23 something for Mr Smith (it's his birthday on Thursday)
- 24 a small cheap television for the garage

RESULTS SHEET AND FINDINGS from List of likely errors

In any of the three columns, place a cross against the sound where there may be difficulty.

	SOUNDS	page	(Diagnostic Test B)	Diagnostic Test A	Findings from List of likely errors
1	/i:/ (sheep)	3		1a	
	/t ʃ/ (chip)	120		1b	
2	/1/ (ship)	7		2a	
	/f/ (fan)	131		2b, 2c	
3	/e/ (pen)	11		3a	
	/g/ (girl)	101		3b	
4	/æ/ (man)	15		4a	
	/d3/ (jam)	124		4b	
5	/aː/ (heart)	23		5a, 5b	
	/t/ (table)	89		5c	
6	/v/ (van)	135		6a, 6b	
7	/p/ (clock)	29		7a	
	/ŋ/ (ring)	168		7b, 7c	
8	/ɔ:/ (ball)	174		8a	
	/p/ (pen)	81		8b	
9	/ʊ/ (book)	36		9a	
	/k/ (key)	97		9b	
10	/uː/ (boot)	39		10a	
	/r/ (rain)	176		10b	
11	/ʌ/ (cup)	19		11a	
	/h/ (hat)	147		11b	
12	/n/ (nose)	165		12a	
	/au/ (house)	63		12b	
13	/ə/ (camera)	48		13a	
	/ð/ (the feather)	155		13b	
14	/3:/ (girl)	43		14a, 14b, 14c	
	/d/ (door)	93		14d	
15	/eɪ/ (male)	54		15a	
	/s/ (sun)	107		15b	
16	/əu/ (phone)	66		16a, 16b	
	/j/ (yellow)	143	- 3	16c	
17	/aɪ/ (fine)	57		17a	
	/w/ (window)	139		17b	
18	/1ə/ (year)	70		18a	
	/b/ (baby)	85		18b	
19	/eə/ (chair)	73		19a	
	/m/ (mouth)	162		19b	
20	/z/ (zoo)	110		20a	
	/ʃ/ (shoe)	114		21a	
	/ɔɪ/ (boy)	60		22a	
(Control	/l/ (letter)	172		22b	
23	/θ/ (thin)	151		23a, 23b	
	/ʒ/ (television)	117		24a	

Section A Vowels



Use your voice to make all vowels.

Making English sounds

short vowels

(make a short sound)

/1/ (ship)

/e/ (pen)

/u/ (book)

/æ/ (man)

/_A/ (cup)

/p/ (clock)

/ə/ (camera)

long vowels

(make a long sound)

/ɔː/ (ball)

/uː/ (boot)

/iː/ (sheep)

/a:/ (heart)

/31/ (girl)

diphthongs

(two vowel sounds)

/əu/ (phone)

/19/ (year)

/ɔɪ/ (boy)

/au/ (house)

/eɪ/ (male)

/aɪ/ (fine)

/eə/ (chair)



1 Spot the different sound.

EXAMPLE /ə/ /e/ /ʊ/ /eə/ /ɪ/

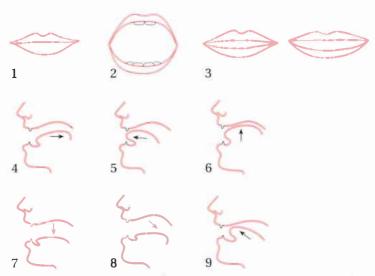
Answer: The fourth sound is a diphthong. All the others are short vowels.

- 1 /au/ /u/ /a/ /a/ /a/ 2 /ai/ /e/ /ia/ /au/ 3 /p/ /ii/ /ai/ /ai/
- 2 Match these words with the pictures below.
 - a the back of the tongue
 - a tile back of
 - b the lipsc the tip of the tongue
 - d the front of the tongue



3 Match the pictures (1-9) in A with the instructions (a-i) in B.

Α



B

- a) Open your mouth.
- b) Close your mouth.
- c) Put your tongue forward.
- d) Open your mouth a little. Then open mouth a little more.
- e) Put your tongue back.
- f) Put your tongue down.
- g) Put your tongue up.
- h) Put your tongue forward and up. Practise /iː/: eat, easy, he, she, we.
- i) Put your tongue down and back. Practise /a:/: ask, are, arm, car.

UNIT 1 /ix/ sheep

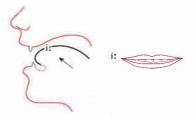
Do you like your tea sweet?Yes. Three sugars, please.





1 Target sound /iː/

Open your mouth very little to make the target sound is. /is/ is a long sound. Listen and repeat: /is/.



2 Sound /iː/



Sound /iː/ words

A6 a Listen and repeat the words.

Sound /ix/ sentences

A7 b Listen to the sentences.

A7 c Sentence stress

Notice that the most important words for the meaning of a sentence are pronounced more **LOUD**ly and s l o w ly .

The less important words are said more quietly and quickly. Listen to the sentences again and this time look at the <u>underlined</u> syllables below. Notice that they are louder and slower.

Look <u>out</u> for that <u>sheep</u>.

Stop it leaking!

What <u>love</u>ly <u>cheeks</u>!

This <u>peel's</u> got vitamin \underline{C} in it.

Throw out that bean.

He's going to leave.

A7 d Listen again and repeat the sentences.

3 Dialogue



a First practise the sound /i:/ in some of the words from this unit. Read the words aloud or visit the website to practise.

One-syllable words: cheese beef tea eat meal three cheap please me

Two-syllable words: Peter people Edam evening Eastfield biscuit cheesecake

(The stress is always on the first syllable.)

Two-syllable words: Janine repeat

(The stress is always on the second syllable.)

Note on word stress: **bold** is used here to show you which part of the word is strongly stressed, i.e. which syllable is pronounced more **LOUD**ly and s l o w ly than the other(s). Word stress doesn't usually change, except in some longer words with stress near the end. (See 4c and 4d.)

A8 b Listen to the dialogue, paying attention to the target sound. Then read the dialogue and fill the gaps (1-10) with the correct words from the box.

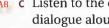
cheese Peter eat please tea beef three me teas beef

CHRISTINA: What would you like to eat, 1_____

In a café: 'It's cheaper to eat at Marguerite's'

	the cheapest.
PETER:	Er mmm oh, a 2 sandwich, please, Christina.
CHRISTINA:	Cheese mmm Janine? Would you like a 3 sandwich or a cheese sandwich?
JANINE:	A cheese sandwich, 4
PETER:	What about you, Christina? Would you like cheese or 5?
WAITRESS:	Are you all ready to order? What would you like to 6?
CHRISTINA:	Er, we'll have one beef sandwich, two cheese sandwiches and, mmm, 7 for me.
JANINE:	Tea for 8 too, please.
PETER:	Yes, make that three 9, please.

? The cheese sandwiches are



and 10___

teas.

As c Listen to the dialogue again to check your answers. Practise reading the dialogue aloud, and record your voice to compare your production of the target sound with the recording.

WAITRESS: (writing down the order) One beef sandwich, two cheese sandwiches

4 Intonation of questions with 'or'

Intonation is the voice going up or down.

This movement up or down begins on the most important word in a phrase or sentence.

In questions with 'or' the intonation usually goes down at the end.

49 a Listen and repeat.


Would you like veal or beef?

Would you like coffee or tea?

Would you like coffee, tea or milk?

b Role play

Use the menu to practise a conversation in a group of four or five. You are in a restaurant. Take turns to be the waiter. Ask each other questions, e.g. Would you like ... or ...? Then one person gives the order to the waiter, who repeats the order to check it. If possible, also practise using other menus. If it is an expensive restaurant, the waiter or waitress can be more formal, saying *Good evening* before asking for the order.





A10 c Word stress – nationalities ending in 'ese'

As you listen to the sentences about these nationalities, draw a line connecting the country and nationality in the two lists below.

Countries Nationalities (Note the stress on the last syllable.) China. Vietnamese Bali Maltese Malta Balinese Portugal Japanese Lebanon Chinese Nepalese Japan Nepal Lebanese Vietnam Portuguese

All d Moving stress

The stress of these 'ese' nationalities changes if the next word is strongly stressed. So we say, *This beef is Japanese* but, *It's <u>Jap</u>anese <u>beef</u>.*

Listen and respond, like the example.

EXAMPLE Is this bread from Beirut?

Response: Yes, it's Lebanese. It's Lebanese bread.

5 Spelling

Look back over this unit at words with the target sound, and write what you noticed about how to spell the sound /iː/.

UNIT 2 /I/ ship

- What about this fish? Can I eat it?
- Yes. Eat it.
- What about this cheese? Can I eat it?
- No, don't eat it. It's six weeks out of date.



1 Target sound /I/

Al2a a First practise the sound /i:/
(see page 3). Listen and repeat.

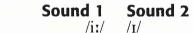
A12bb Open your mouth a *little* more to make the target sound /1/.

Listen and repeat.

Al2c C Listen and repeat both sounds together. /iː/ is long. /ɪ/ is short.



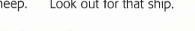
2 Minimal pairs



sheep ship

leak

Look out for that sheep. Look out for that ship.



Stop it leaking! Stop it licking!

lick

cheeks chicksWhat lovely cheeks. What lovely chicks.

pee! pill
This peel's got vitamin C in it. This pill's got vitamin C in it.

bean bin

Throw out that bean. Throw out that bin.

He's going to leave. He's going to live.

live

leave

NΛ	ın	ıma	pair	word	5
		HILL	Pull	44010	-

Al3a a Listen and repeat the words.

You will hear five words from each minimal pair. For each word, write *I* for /i:/ (sound 1) or 2 for /i/ (sound 2).

EXAMPLE Pair 1: 1, 2, 2, 2, 2

Minimal pair sentences

0

A14a C Listen to the minimal pair sentences.

Al4bd Listen to six of the sentences and write 1 for /i:/ (sound 1) or 2 for /i/ (sound 2).

e Sentence stress

The most important words in a sentence are strongly stressed. They are pronounced LOUDer and s l o w e r. Look at these examples from the minimal pair sentences. (In the brackets on the right, the big circles are the strongly stressed syllables and the small circles are the weakly stressed syllables.)

Pair 1: <u>OUT</u> ... <u>SHIP</u> Look <u>OUT</u> for that <u>SHIP!</u> (**oOooO**)

Pair 2: <u>STOP</u> ... LEAK <u>STOP</u> it <u>LEAK</u>ing. (**OoOo**)

Pair 3: LOVE ... CHICKS What LOVEly CHICKS! (oOoO)
Pair 4: PILL'S ... C This PILL'S got vitamin C in it. (oOooooOoo)

Listen to the minimal pair sentences again and <u>underline</u> the strongly stressed words in each sentence (on page 7).

A15 f Tick the words a) or b) that you hear in the sentences.

1	a) sheep	b) ship	
_	N 1	1 1 1 1	

2 a) bean b) bin

3 a) cheeks b) chicks b) chip

5 a) heel b) hill

6 a) peel b) pill

3 Dialogue

a First practise the sound /1/ in some of the words from the dialogue. Read the words aloud or visit the website to practise.

One-syllable words: film ill miss kids quick Kim Bill

Two-syllable words: (1st syllable) **crick**et **tick**ets **children min**utes **quick**ly **list**en **pit**y

(2nd syllable) begins

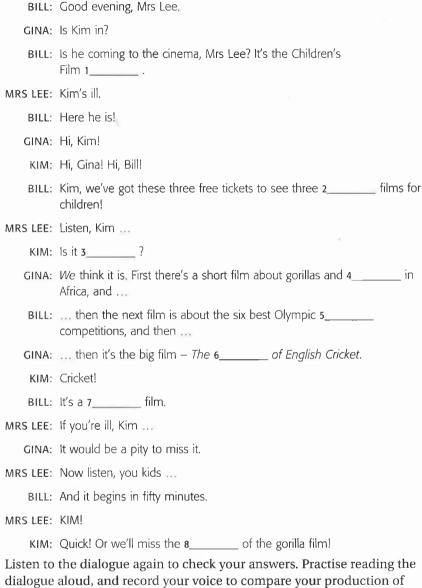
Three-syllable words: (1st syllable) history festival cinema interesting prize-winning Africa

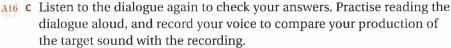
(2nd syllable) gymnastics olympic excited beginning terrific gorilla

(3rd syllable) chimpanzee

b Listen to the dialogue, paying attention to the target sound. Then read the dialogue and fill the gaps (1–8) with the correct three-syllable words from the list in 3a.

Three interesting films





d Perform the dialogue in a group of four and, if possible, record your voices. In your group, first practise speaking with feeling. Mrs Lee is getting more and more angry. The others are getting more and more excited.

In English, if you get more angry, you usually speak more loudly. if you get more excited, you usually speak more quickly.

4 Numbers

A17 a Word stress

Stressed syllables are in bold. Listen and repeat.

three	thir teen	thirty	3	13	30
four	four teen	for ty	4	14	40
five	fifteen	fif ty	5	15	50
six	six teen	sixty	6	16	60
seven	seven teen	seventy	7	17	70
eight	eigh teen	eigh ty	8	18	80
nine	nine teen	ninety	9	19	90

b Moving stress

The stress in these 'teen' numbers is different when we are counting. thirteen, fourteen, fifteen, sixteen, seventeen, etc.

c Other moving stress

The stress in these 'teen' numbers is also different when there is a strong stress in the next word.

Tim lives at number fifteen.

Tim lives at number fifteen Green Street.

Practise giving A's reply in the conversations you hear, like the example.

Example

A: The <u>den</u>tist is at <u>sev</u>enteen <u>Mill</u> Street.

B: <u>Sev</u>enty?

A: No, not seventy – seventeen.

d Mini Bingo game

Play in a group of 3–5. One person calls out the numbers from 4a but in a random order. (Take turns to call the numbers.) The others each choose one of the boxes A, B, C or D below. Listen to the numbers and if a number is in your box, cover it with a small piece of paper. When all the numbers in your box are covered, you are the winner and you shout, BINGO!

**			_									
13	3	80	60	4	16	5	15	16	60	6	15	
7	19	50	40	30	13	70	90	3	8	14	17	
17	90	8	70	5	90	40	7	18	9	90	80	

Self study student: first make a recording, saying clearly all the numbers from 4a but in a random order. Then listen and play as many boxes as you can simultaneously.

5 Spelling

Look back over this unit at words with the target sound, and write what you noticed about how to spell the sound /1/.

UNIT 3 /e/ pen

- Is this milk fresh?
- Yes. Everything in this fridge is fresh.

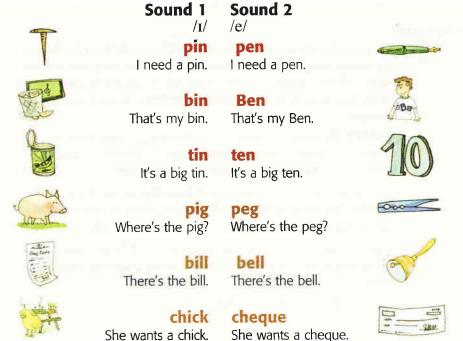


- Al9a a First practise the sound /1/ (see page 7).
- A19bb Open your mouth a *little* more to make the short target sound /e/.
 Listen and repeat.
- Al9c C Listen and repeat both sounds together: /i/ and /e/.





2 Minimal pairs



Minimal pair words

- A29a a Listen and repeat the words.
- You will hear five words from each minimal pair. For each word, write *1* for /1/ (sound 1) or *2* for /e/ (sound 2).

EXAMPLE Pair 1: 2, 2, 1, 1, 2

d) Are you listening to the Red Hot Chili Peppers?e) How did you spend your holiday, Adele?

g) Have you met my friend Adele yet, Kevin?

b) Is that better?c) Was it expensive?

f) Are you a friend of Emma's?

Friends

ADELE:	Hi, Emma! Hi, Ben! Hello, Emily! Hello; Eddie! Hi, everybody!
EVERYBODY EXCEPT KEVIN:	Hi, Adele!
EMILY:	Nice to see you again, Adele. Kevin, this is Adele. Adele this is Kevin.
ADELE:	Hi, Kevin. 1? It's terribly loud.
KEVIN:	Yes (turns the music down) 2? (Adele nods her head) 3?
ADELE:	Yes.
KEVIN:	Emma said she had a friend called Adele.
EDDIE:	Help yourself to Mexican food, Adele. It's on the kitcher bench.
EMILY:	And there's French bread on the shelf.
BEN:	4?
ADELE:	Yes, thanks, Ben. Some lemonade with a bit of ice in it.
EMMA:	5?
KEVIN:	Yes. I've just met her. She's very friendly.
BEN:	6?
ADELE:	I went to South America with my best friend Kerrie.
EVERYBODY:	Well!
EMMA:	We're all jealous.
EDDIE:	7?

c Listen to the dialogue again to check your answers. Then practise reading the dialogue aloud. Record your voice to compare your production of the target sound with the recording.

4 Intonation

Intonation is the voice going up or down on the strongest syllable of the most important word in a phrase or sentence.

ADELE: Not very. But I spent everything. I haven't any money

Intonation statements usually goes down at the end.

left.

Intonation in *WH* questions (*Who? What? Why? When? Where? How?*) usually goes down at the end.

Intonation in Yes/No questions usually goes up at the end.

A24 a Listen and repeat.

WH question: How did you spend your holiday?

Statement: I went to America.

Yes/No question: Was it expensive?

Statement: Yes. Very.

No. Not very.

A25 b Word stress

Practise the word stress in these place names. In many place names the strong stress is on the first syllable.

Denmark Venice Edinburgh Mexico Mecca Melbourne Lebanon

A smaller number of place names have the strong stress on the last syllable.

Japan Mumbai Madrid Beirut New York

In longer place names the strong stress is sometimes in the middle of the word.

the Riviera the Mediterranean Australia America Helsinki Philadelphia

c Now practise the conversation below, using the place names in 4b.

A: How did you spend your holiday?

B: I went to ...

A: Was it expensive?

B: Yes. Very. / Not very.

d Dictionary work: word stress

When you meet a new word, you can check which syllable is strongly stressed in a good dictionary (e.g. *Cambridge Advanced Learner's Dictionary*). The pronunciation of the word is shown in the International Phonetic Alphabet (IPA), with the symbol in front of the main strong stress of the word, e.g. electric /rilektrik/. Your dictionary will also show the secondary stress (usually in longer words) with the symbol in e.g. electricity /rilektrisəti/.

In *Ship or Sheep?* only the main strong stress in a word is in **bold** to show you where the stressed syllable ends, e.g. electric, electricity.

Look up some of these words in a dictionary and mark which syllable has the main strong stress.

EXAMPLE except or except

except	exercise	expect	expedition
expel	experiment	expenditure	expert
expression	extend	extra	extrovert

5 Spelling

Look back over this unit at words with the target sound, and write what you noticed about how to spell the sound /e/.

UNIT 4 /æ/ man

- Let's have a chat about that cat.
- My cat?
- Yes ... em ... it's too fat.
- Well, it is a bit fat. But it's ... mm ... a very happy cat.

Target sound /æ/

- №6a a First practise the sound /e/ (see page 11). Listen and repeat.
- A26b b Open your mouth a little more to make the target sound /æ/. Listen and repeat.
- A26c C Listen and repeat both sounds together: /e/ and /æ/.





2 Minimal pairs



Sound 1

Sound 2 /e/

/æ/

axe

Put the 'x' here.

Put the axe here.



pen

Can I borrow a pen?

pan

Can I borrow a pan?



Look at the men.

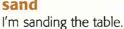
Look at the man.



send

I'm sending the table.

sand





gem

It's a lovely gem.

iam

It's a lovely jam.



bread

We had bread for lunch.

Brad

We had Brad for lunch.











16 UNIT 4 /æ/ mar	16	UNIT	4 /æ/	man
-------------------	----	------	-------	-----

			_
Mi	nıma	pair	words

A27a a Listen and repeat the words.

You will hear five words from each minimal pair. For each word write l for l (sound 1) or l for l (sound 2).

EXAMPLE Pair 1: 2, 2, 1, 1, 2

Minimal pair sentences

A28a C Listen to the minimal pair sentences.

A28bd Listen to six of the sentences and write 1 for /e/ (sound 1) or 2 for /æ/ (sound 2).

A28a e Sentence stress

Listen to the first two minimal pair sentences again and look at the circles on the left. The big circles are the strongly stressed syllables, and the small circles are the weakly stressed syllables.

OoOO Put the ' \underline{x} ' here./Put the \underline{axe} here.

ooOooO Can I borrow a pen?/Can I borrow a pan?

Listen to the rest of the sentences and <u>underline</u> the sentence stress (the **strong**ly stressed syllables in the most important words in the sentence).

OooO Look at the men./Look at the man.

oOooOo I'm sending the table./I'm sanding the table.

ooOoO It's a lovely gem./It's a lovely jam.

ooOoO We had bread for lunch./We had Brad for lunch.

129 f Tick the words a) or b) that you hear in the sentences.

I a) pen	b) pan	
2 a) men	b) man	
3 a) end	b) and	
4 a) feta	b) fatter	
5 a) pet	b) pat	

6 a) bed b) bad

3 Dialogue

- a First practise the sound /æ/ in some of the words from the dialogue. Read the words aloud or visit the website to practise.
 - 1 Allen salad habit travel Janet absent sandwich contracts cancelled
 - 2 animals Africa antelope Annabelle Anthony passengers anchovy
 - 3 alligator advertising

Which of the list of words (1, 2, 3) above have the word stress patterns below? The big circles are the strongly stressed syllables and the small circles are the weakly stressed syllables.

a) Ooo b) Oooo c) Oo

Match the sentences (1-3) below with the sentence stress patterns (a-c). The big circles are the strongly stressed words and the small circles are the weakly stressed words.

- 1 He hasn't done the backup.
- a) 000000
- 2 Aaron doesn't have to come back. b) oOoooOo
- 3 The computer has crashed.
- c) QoooQooQ

b Aaron's recorded messages

Listen to the recorded messages, paying attention to the target sound. Now listen again and complete the sentences below. Each missing word

has the sound /æ/. Number 1 has been done as an example.

- 1 Aaron works at the Ajax Travel Agency.
- 2 He's on holiday in _____.
- 3 His boss is Mrs _____.
- 4 Aaron left an _____ and ____ on his desk.
- 5 He _____ to contact Anthony about the ____ of ___ he _____ on _____.
- 6 Aaron has a _____ habit of being ____ from work.
- 7 Aaron booked a _____ to San ____ with three ____ : an anteater, an _____, and an ____
- 8 The computer has _____ and Aaron hadn't done the ____ up for the _____ programmes. Mrs Allen is very _____.
- 9 The best advertising _____ have been ____ because of Aaron's bad .
- 10 Aaron doesn't _____ to come ____ to the ____ agency because he's been _____.
- Listen to the complete sentences and check your answers then practise A31 reading the sentences aloud. Record your voice to compare your production of the target sound with the recording.

4 Sentence stress: the rhythm of English

A32 a Practise first with the names Annabelle and Janet. Notice how the important words are strongly stressed - we say them LOUDer and s l o w er. Listen and repeat.

Question: How do you shorten Annabelle and Janet?

Ann and Jan. Answer:

Listen to seven possible answers to the next question (see page 18).

Notice that when we add more weakly stressed words or syllables to A33 these sentences, we still say them in about the same length of time. We do this by saying all the weakly stressed words more quickly and quietly.

Question: Who works with Aaron?

Answers:

1.00

Ann, Jan.

2 **OoO**

- Ann and Jan.
- 3 **OoooOo**
- Annabelle and Janet.

4 00000000 There's Annabelle and there's Janet.

5 **0000000000** Well there's Annabelle and then there's Janet.

6 000O000000O0 Well first there's Annabelle and then there's

also Janet.

7 oooooOoooooooOo Well first of all there's Annabelle and then you

know there's also Janet.

(Note that although sometimes native speakers of English do speak like this with a lot of weakly stressed words, at other times they may use more strongly stressed words, e.g. 'Well, first of all there's Annabelle and then you know there's also Janet.' Both are correct. Both have the same rhythm of strong and weak stress.)

- A34 b Listen to the seven answers in 4a again and try to say them all in the same length of time. Try a few times. First practise putting your energy into the strongly stressed words. Next practise saying the weakly stressed words with less energy, so that you say them more quietly. Then practise saying the weakly stressed words more and more quickly. Record your voice and compare this with the recording.
 - c Match the questions (1–3) with the pairs of answers (a–c) below. (In the brackets, the big circles are the strongly stressed syllables and the small circles are the weakly stressed syllables.)

Ouestions:

- 1 What kind of animals did Aaron book on the San Salvador flight?
- 2 What were two of the mistakes Aaron made before he went on holiday?
- 3 Who else works at the travel agency?

Answers:

- a) Anthony, Mrs Allen. (Ooo, ooOo) Well, there's Anthony, and then there's Mrs Allen. (ooOoo, oooooOo)
- b) An <u>anteater</u>, an <u>antelope</u>, and an <u>alligator</u>. (oOoo, oOoo, ooOooo) He booked an anteater, as well as an antelope, and also an alligator. (000000, 0000000, 00000000)
- c) The map, the backup, (oO, oOo) He lost the <u>map</u>, and he didn't do the <u>backup</u>. (**oooO**, **ooooooOo**)

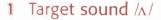
Practise reading the questions and answers aloud. Try to say the pairs of answers in the same length of time.

5 Spelling

Look back over this unit at words with the target sound, and write what you noticed about how to spell the sound $/\infty$.

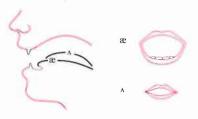
UNIT 5 /A/ cup

- I'm hungry. How much money's in the hat?
- Nothing.
- Nothing? I'm hungry too.
- Oh shut up! Everybody's hungry.



- A35a a First practise the sound /æ/ (see page 15). Listen and repeat.
- Put your tongue back a little to make the short target sound /ʌ/.
 Listen and repeat.
- A35c C Listen and repeat both sounds: /æ/ and /ʌ/.





2 Minimal pairs

Sound 1

Sound 2

/æ/ /ʌ

cup

Where's my cap? Where's my cup?

N. W. D.

hat There's a hat in the garden.

hutThere's a hut in the garden.

20 00

track

truckSee the trucks on the road.



DOGS BANNED

ban There's a ban on it.

She's got a bag.

See the tracks on the road.

bun

There's a bun on it.



A IIII

bag

bug

She's got a bug.



F. J.

ankle

My ankle was injured.

uncle

My uncle was injured.



20	UNIT 5 /A	/ cup	
Mini	imal pai	r words	
0 .		Listen and repeat the words. You will hear five words from each minimal pair. For each word write I for $/\alpha$ / (sound 1) or 2 for $/\alpha$ / (sound 2).	
		EXAMPLE Pair 1: 2, 1, 2, 1, 1	
Mini	imal pai	r sentences	
	А37а С	Listen to the minimal pair sentences.	
§ . ₩	A37b d	Listen to six of the sentences and write I for $/æ/$ (sound 1) or 2 for $/a/$ (sound 2).	
8 ×	A37a e	Sentence stress Listen to the pairs of sentences again and match them with the sentence stress patterns below. The big circles are the strong syllables and the small circles are the weak syllables.	
		EXAMPLE 000 (Pair 1) Where's my cap? / Where's my cup?	
		a) oooO b) ooOoo c) ooOooO d) ooOooOo e) oOooOo Notice that if we put too many strong stresses in a sentence, we may sound angry, especially if the intonation keeps going down. Practise the sentences below.	
		000 Where's my cup?	
		00000 My uncle was injured.	
0 ×	A38 f	Tick the words a) or b) that you hear in the sentences.	
	30	1 a) cap	
		2 a) hat b) hut	
		3 a) bag b) bug	
		4 a) mad b) mud	

3 Dialogue

5 a) hang

6 a) ran

First practise the sound /Λ/ in some of the words from the dialogue. Listen and repeat.

b) hung

b) run

lunch just much one love cousin doesn't funny rubbish enough untrue shut up unhappy understand unattractive worry lovely honey brother other nothing company wonderful month does

Listen to the dialogue, paying attention to the target sound. Then read the dialogue and fill the gaps (1-10) with the correct words from the box. They are all words like *love* spelled with *o* but pronounced $/\Lambda$.

worry lovely honey brother other nothing company wonderful month does

She doesn't love him

JASMINE:	Honey, why are you so sad?		
	(Duncan says 1)		
JASMINE:	2, why are you so unhappy? I don't understand.		
DUNCAN:	You don't love me, Jasmine.		
JASMINE:	But Duncan, I love you very much!		
DUNCAN:	That's untrue, Jasmine. You love my cousin.		
JASMINE:	Justin?		
DUNCAN:	No, his 3		
JASMINE:	Dudley?		
DUNCAN:	No. Stop being funny, Jasmine. Not that one. The 4 brother. Hunter. You think he's 5 and I'm unattractive.		
JASMINE:	Duncan! That's utter rubbish!		
DUNCAN:	And Hunter loves you too.		
JASMINE:	No he doesn't.		
DUNCAN:	Yes he 6		
JASMINE:	Duncan, just once last 7 I had lunch with Hunter. You mustn't 8 I like your 9 much better than Hunter's. Hunter's		
DUNCAN:	Oh, just shut up, Jasmine!		
JASMINE:	But honey, I think you're 10		
DUNCAN:	Oh, shut <i>up</i> , Jasmine.		
JASMINE:	Now that's enough! You're just jealous, Duncan. You shut up!		
	the dialogue again to check your answers. Then practise he dialogue aloud. Record your voice to compare your		

4 Stress and intonation

139 C

Stress and intonation are used to show feelings in English. In the dialogue in 3b, you may have noticed that Jasmine's stress and intonation changed at the end when she got angry with Duncan.

production of the target sound with the recording.

A40 a Study the sentences below, and then listen to the recording. **Emotions** N (neutral) A (angry) 1 No. he doesn't. 0000 000o 2 Yes, he does. 000 000 3 Now that's enough. ooo0 0000 4 I don't understand. 00000 00000 5 Oh just shut up. 0000 0000 Listen to the sentences and write *A* for angry or *N* for neutral. 1___ 2__ 3__ 4__ 5 Complete this statement.

If someone speaks with a lot of _____ly stressed words, with the intonation going _____ all the time, they can sound very angry.

A42 b Intonation in a list

The intonation goes up on the last strongly stressed word in each phrase, and then down at the end. Listen and repeat.

He bought a cup and some nuts.

He bought a cup, some nuts and some honey.

He bought a cup, some nuts, some honey and a brush.

c Game

'My uncle (mother/brother/cousin) went to London'

Practise this game with a group of five people. Choose any words from the list below.

EXAMPLE

- A: My uncle went to London and he spent a lot of money. He bought a bus company.
- B: My uncle went to London and he spent a lot of money. He bought a <u>bus</u> company and a toy <u>duck</u>.

Each player remembers what the others have said and then adds something to the list.

Practise saying these phrases before you start.

a cup an onion field some sacks of nuts a cuddly monkey a bus company a toy duck some honey a brush a lovely butterfly some comfortable gloves a bun shop a hundred buttons some sunglasses

5 Spelling

Look back over this unit at words with the target sound, and write what you noticed about how to spell the sound $/\Lambda$. Make a list of all the words in this unit that are pronounced $/\Lambda$ but spelt with the letter o, like love. Add other words to this list when you see them.

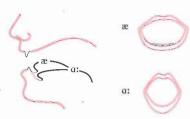
UNIT 6 /ax/ heart

- Marvellous cars, aren't they?
- Wonderful ... fantastic ... so fast ...
- They are ... they are ...



- A43a a First practise the sound /æ/ (see page 15). Listen and repeat.
- A43b b Put your tongue further back and down to make the longer target sound /a:/. Listen and repeat.
- A43c c Listen and repeat both sounds together. /æ/ is short. /aː/ is long.





2 Minimal pairs A

Sound 1 Sound 2 /æ/ /a:/

cap

carp What a lovely cap! What a lovely carp!

heart hat

He touched his hat. He touched his heart.

cat cart It's a farm cart. It's a farm cat.

ban barn There's a barn on it. There's a ban on it.

park pack I'll pack the car. I'll park the car.

Minimal pair words

A44a a Listen and repeat the words.

A44b b You will hear five words from each minimal pair. For each word write 1 for $\frac{\pi}{2}$ (sound 1) or 2 for $\frac{\pi}{2}$ (sound 2).

EXAMPLE Pair 1: 2, 1, 1, 2, 2

Minimal pair sentences

A45a C Listen to the minimal pair sentences.

A45bd Listen to five of the sentences and write 1 for $\frac{1}{2}$ (sound 1) or 2 for $\frac{1}{2}$ (sound 2).

A45a e Sentence stress

In English sentences, the important words have a strongly stressed syllable that is LOUDer and s l o w er. The unstressed syllables are quieter and quicker. This gives English its rhythm.

Listen to the minimal pair sentences again and underline the sentence stress (on page 23).

EXAMPLE What a lovely carp!

What a beautiful cup!

There's a problem with

He covered his cut.

Minimal pairs B

Sound 1

Sound 2 /a:/

CUD

carp

What a beautiful carp!



my hut.

/1/

heart

There's a problem with my heart.





He covered his cart.



bun

What's in that bun?

barn

What's in that barn?



come

'Come down,' she said.

calm

'Calm down,' she said.



Minimal pair words

Aisa a Listen and repeat the words.

A46b b You will hear five words from each minimal pair. For each word write 1 for $\frac{e}{s}$ (sound 1) or 2 for $\frac{a}{s}$ (sound 2).

EXAMPLE Pair 1: 1, 2, 1, 2, 2

Minimal pair sentences

A47a c Listen to the minimal pair sentences.

Listen to five of the sentences and write I for /A/ (sound 1) or 2 for /a:/ (sound 2).

A Sentence stress

Listen to the minimal pair sentences again and underline the sentence stress (above).

EXAMPLE What's in that bun?

A48 f	Tick the wo	ords a), b) or c) that you hear in the sentences.	
	1 a) hat	b) hut c) heart	
	2 a) cat	b) cut c) cart	
	3 a) cap	b) cup c) carp	
	4 a) bun	b) barn	
	5 a) come	b) calm	
	6 a) Patty's	b) parties	
3 Dialogu	ie		
	First practi the names	se the sound /ɑː/ in some of the names in the dialogue. Read aloud or visit the website to practise. Remember that when in the first and last names, the last name has the strongest	
	It's <u>Tar</u> a.	it's Tara <u>Dar</u> ling.	
	Bart Jackson	n Ma rgaret Mark us <u>Marsh</u> Alana	
		/ɑː/ is also in some of the words in your instructions. answer the target sound the mask the last name	
A49 b	Listen to the dialogue, paying attention to the target sound. Then read the dialogue and fill the gaps (1–5) with the correct adjectives from the box.		
	marvello	us attractive fantastic fabulous smart	
4: a party			
	(Margaret a	nd Alana are at the bar. People are laughing in the garden.)	
	ALANA:	What a 1 party this is! I'm having so much fun, Margaret.	
	MARGARET:	Where's your glass, Alana?	
	ALANA:	Here you are. Thanks. That's enough.	
	MARTIN:	Alana! Margaret! Come into the garden. Tara Darling and Markus Marsh are dancing on the grass.	
	MARGARET:	In the dark?	
	MARTIN:	They're dancing under the stars.	
	ALANA:	2! And Bart Jackson is playing his guitar.	
	MARGARET:	Just look at Tara! She can't dance but she looks very 3	
	MARTIN:	Look at Markus. What a 4 dancer!	
	ALANA:	What an 5 couple they are! Let's take a photograph of them,	

A49 c Listen to the dialogue to check your answers. Then practise reading the dialogue aloud. Record your voice to compare your production of the target sound with the recording.

4 Intonation in exclamations

We often show the feeling of surprise in an exclamation where the intonation goes a long way up and then down.

A50 a Listen and repeat.


What a fast car!

What a funny dancer!

What a marvellous photograph!

What a fantastic guitar!

b Use these words to make exclamations about the pictures.
 dark dirty fast marvellous smart unusual funny fantastic



5 Spelling

Look back over this unit at words with the target sound, and write what you noticed about how to spell the sound /aː/.

UNIT 7 REVIEW

Card game: Pick up pairs



Photocopy and cut out cards from all minimal pairs in units 1–6.

Shuffle the cards and deal them face down all over the table.

Turn over any two cards and read their sentences aloud. If they are minimal pairs, you keep them and you continue playing.

If these two cards aren't minimal pairs, turn them face down again and the next person plays.

Collect as many pairs as you can in a time limit, e.g. ten minutes.

TEST

You can use a dictionary if you wish, but you don't need to understand every word to do this test.

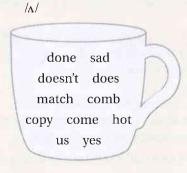
1 For each line (1, 2, 3, 4, 5), first listen to the whole line. Then circle the one word that is said twice. Note that meaning is not important in this exercise. The purpose is to review the sounds by hearing them in contrast. Some of the words are rarely used in everyday English, and this is shown by an asterisk *.

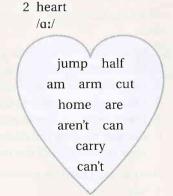
	/iː/	/I/	/e/	/æ/	/ ^ /	/a:/
1	bean	bin	Ben	ban	bun	barn
2	beat	bit	bet	bat	but	Bart
3	bead	bid	bed	bad	bud	bard*
4	peak	pick	peck	pack	Puck*	park
5	peaty*	pity	petty	Patty	putty	party

Score /5

1 cup

2 Circle the words with the same vowel sound as 1-3.





3 sheep /i:/

slip people bread piece any these stick shop she this need

Score /15

3 Intonation jumble

Match the correct intonation pattern items a–f with the conversation items 1–6. Number 1 has been done.

a) (a list)

b) (yes/no question)c) (statement)

d) (short statement)

f) (question with 'or')

e) (exclamation)

- 1 'I'm going to make some jelly.' -
- 2 'Would you like lemon or cherry?'
- 3 'Cherry.'
- 4 'Can I help?'
- 5 'I need a spoon, a bowl, some jelly crystals and some hot water.'
- 6 'What a lovely colour!'

Score /5

4 Word stress

<u>Underline</u> the main stressed syllable in these words. (Score half a mark per item.)

advertising understand Lebanon lemonade sandwich expensive sunglasses fantastic photograph guitar

Score /5

Total score /30

Additional review task using dialogues from Units 1-6

Unit	1	2	3	4	5	6
Target sound	/i:/	/I/	/e/	/æ/	/^/	/a:/
	sheep	ship	pen	man	cup	heart

From the above table, choose any target sounds that you had difficulty with.

- 1 Listen again to the dialogue in that unit, listening for the target sound.
- $\boldsymbol{2}$ Circle the target sound in any words in the dialogue.
- 3 Listen to the dialogue again and check your answers.
- 4 Check your answers in the key.
- 5 Listen to the dialogue again, listening for the target sound.
- 6 Practise reading the dialogue aloud, and record your voice to compare your production of the target sound with the recording.

You can also use this review task as a quick self-test, by doing steps 2 and 4 only.

UNIT 8 /p/ clock

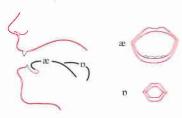
- What's wrong?
- I've got a really bad backache.
- I'm sorry to hear that.



1 Target sound /p/

- (see page 15). Listen and repeat.
- Put your tongue slightly back and bring your lips slightly forward to make the target sound /o/. Listen and repeat.
- /æ/ and /p/.





2 Minimal pairs



Sound 1

Sound 2

/æ/ /r hat h

It's hat weather.

hot

er. It's hot weather.



cat

He's got a white cat.

cot

He's got a white cot.



fax

Look for the fax.

fox

Look for the fox.



sack

Put it in a sack.

sock

Put it in a sock.



tap

Turn that tap slowly.

top

Turn that top slowly.



backs

I can see their backs.

box

I can see their box.







_	-					
١	м	In	IIM 3	pair	MICH	rdc
ľ	v i	111	шна	vali	VVU	us

- A53a a Listen and repeat the words.
- A53b b You will hear five words from each minimal pair. For each word, write 1 for /æ/ (sound 1) or 2 for /p/ (sound 2).

EXAMPLE: Pair 1: 2, 2, 1, 2, 1

Minimal pair sentences

- A54a C Listen to the minimal pair sentences.
- A54bd Listen to six of the sentences and write l for l (sound 1) or l for l (sound 2).

A54a e Sentence stress

The most important words for the meaning of a sentence are spoken with a strong stress. Listen to the minimal pair sentences again and match them with the sentence stress patterns below. The big circles are the strong syllables and the small circles are the weak syllables.

EXAMPLE oOOo (Pair 1) It's hat weather./It's hot weather.

- a) OooO b) oooOO c) ooOoO d) OoOOo e) OoooO
- A55 f Tick the words a) or b) that you hear in the sentences

1 a) cat	b) cot	
2 a) sack	b) sock	
3 a) tap	b) top	
4 a) Pat	b) pot	
5 a) baddie	b) body	
6 a) black	b) block	

3 Dialogue

- a First practise the sound /p/ in some of the words from the dialogue. Read the words aloud or visit the website to practise.
 - soft hot long strong popular horrible wants what wrong socks job got often sorry washing Mrs Bloggs
- A56 b Listen to the dialogue, paying attention to the target sound. Then read the dialogue and fill the gaps (1–6) with the correct adjectives from the box.

soft hot long strong popular horrible

advertisement for 'Onwash'





VOICE A: What's wrong with you, Mrs Bloggs?

MRS BLOGGS: What's wrong with me? I want a holiday from this I_____ job of

washing socks!

VOICE B: Buy a bottle of 'Onwash', Mrs Bloggs!

VOICE C: 'Onwash' is so 2_____ and 3_____.

VOICE D: You don't want lots of 4 water with 'Onwash'.

VOICE A: It's not a 5_____ job with 'Onwash'.

VOICE B: Use 'Onwash' often.

VOICE C: You won't be sorry when you've got 'Onwash'.

VOICE D: Everybody wants 'Onwash'.

EVERYBODY: 'Onwash' is so 6

A56 C Listen to the dialogue again to check your answers. Then practise reading the dialogue aloud. Record your voice to compare your production of the target sound with the recording.

4 Intonation in suggestions and commands

Intonation is the voice going up or down. Sometimes this shows whether the speaker is more polite and friendly or less friendly.

A57 a Listen.

Intonation goes up in a suggestion, and this sounds polite and friendly:

Have a boliday, Mrs Bloggs.

Stop washing, Mr Wong. Don't drop that pot, Ms Morris.

Put it on the box, Miss Johnson.

Intonation goes down in a command, and this sounds less friendly:

Have a holiday, Mrs Bloggs. Stop washing, Mr Wong.

Don't drop that pot, Ms Morris. Put it on the box, Miss Johnson.

-	A58	b	Intonation	dictation

Listen to the intonation in the sentences below. Decide if they are suggestions (which are polite and friendly as the intonation is going down). Or commands (which are less friendly as the intonation is going down). Draw an arrow up or down in the space before the strongly stressed word. Number 1 has been done.

1	Put these socks in the top drawer, John. command					
2	Put it on top of the <u>box</u> .					
3	Make the coffee hot, Mrs Wong.					
4	Don't wash these socks in the washing machine,					
	Robin.					
5	Don't go to the wrong office.					
6	Go to the shops, Oscar.					
7	Don't go to the wrong doctor, Bronwen.					

Listen again and then practise the sentences. Record your voice to compare your production of the intonation with the recording.

5 Spelling

Look back over this unit at words with the target sound, and write what you noticed about how to spell the sound /p/.

UNIT 9 /ɔː/ ball

- Dawn always goes for a jog in the morning.
- Don? Jogging? In the morning?
- No, not Don! His daughter-in-law, Dawn. She's very sporty.

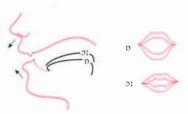


1 Target sound /ɔː/

was a First practise the sound /p/ (see page 29). Listen and repeat.

b The back of your tongue goes up a little more to make the long target sound /ɔː/. Listen and repeat.

Listen and repeat both sounds together. /p/ is short. /ɔː/ is long.



2 Minimal pairs



Sound 1

Don

/2:/

Is your name Don?

Dawn

Sound 2

Is your name Dawn?



cod

cord

This cord was in the sea.



shot He was shot.

short

He was short.



pot

It's a small pot.

port

It's a small port.



fox

Look for the fox.

forks

Look for the forks.



spot

sport I don't like these spots. I don't like these sports.





Listen and repeat the words.

You will hear five words from each minimal pair. For each word write 1 for /p/ (sound 1) or 2 for /p!/ (sound 2).

EXAMPLE Pair 1: 1, 1, 2, 2, 1



Minimal pair sentences

A61a C Listen to the minimal pair sentences.

A61b d Listen to six of the sentences and write 1 for /p/ (sound 1) or 2 for /p/ (sound 2).

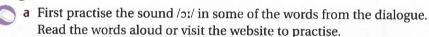
A61a e Sentence stress

Listen to the minimal pair sentences again and <u>underline</u> the sentence stress (on page 33). Notice that the strongly stressed words are **LOUD**er and s l o w er. The weakly stressed words are quieter and quicker.

A62 f Tick the words a) or b) that you hear in the sentences.

	, , , , , , , , , , , , , , , , , , , ,	
1 a) spots	b) sports	
2 a) pots	b) ports	
3 a) cod	b) cord	
4 a) shot	b) short	
5 a) Rod	b) roared	
6 a) what a	b) water	

3 Dialogue



Laura morning walking towards airport awful always reporter report sports York fault (/fɔːlt/ or /fɒlt/)

A football match



A63 b Listen to the dialogue, paying particular attention to the target sound.

Sports report from Radio Station 4

ANNOUNCER: This morning the Roarers football team arrived back from York.

Laura Short is our sports reporter, and she was at the airport.

LAURA SHORT: Good morning, listeners. This is Laura Short. All the footballers are walking towards me. Here's George Ball, the goalkeeper. Good

morning, George.

GEORGE BALL: Good morning. Are you a reporter?

LAURA SHORT: Yes. George. I'm Laura Short from Radio Station 4. Tell us about

the football match with York

GEORGE BALL: Well, it was awful. We lost, And the score was forty-four, four. But

it wasn't my fault, Laura

LAURA SHORT: Whose fault was it, George?

GEORGE BALL: The forwards. LAURA SHORT: The forwards?

GEORGE BALL: Yes. The forwards. They were always falling over or losing the ball!

c Practise reading the dialogue aloud. Record your voice to compare your production of the target sound with the recording.

4 Intonation

Intonation is the voice going up or down. We can show a feeling of surprise with an intonation that goes a long way up.

a Listen to the speakers expressing surprise.

A: Mr Short always plays football in the morning.

B: In the morning?

C: Mr Short?

D: Football?

E: Always?

In this conversation B, C, D and E are all surprised by what A says. B is surprised that he plays in the morning. C is surprised that Mr Short plays. D is surprised that he plays *football*. E is surprised that he *always* plays.

A65 b Listen and then express surprise about the part of the sentence in *italics*, like the example.

EXAMPLE I saw Victoria at the airport.

Response: At the airport?

- 1 I've put the ball in the <u>drawer</u>.
- 2 It's too warm to go walking.
- 3 Georgia was looking gorgeous this morning.
- 4 Morgan has bought forty-five forks.
- 5 I'm going to buy *a horse*.
- 6 You ought to get up at four in the morning.
- 7 I saw Orlando when I was in New York.
- 8 It's your fault.

5 Spelling

Look back over this unit at words with the target sound, and write what you noticed about how to spell the sound /ɔː/.

UNIT 10 /ບ / book

- We should put all these books in that box now, shouldn't we?

- Yes, we should.

1 Target sound /v/

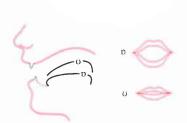
A66a a First practise the sound /p/ (see page 29). Listen and repeat.

and up a little more to make the target sound /v/.

Listen and repeat both of these short sounds: /p/ and /u/.

Pot the plant in the garden.

How do you spell 'cod'?



2 Minimal pairs



Sound 1

d 1 Sound 2 /p/ /u/

pot

put

Put the plant in the garden.



Cod

cod

could

look

How do you spell 'could'?



朝命

lock

I'll lock you up. I'll look you up.



rock

rook



The wind blew around the rock.

The wind blew around the rook



box

Give me the box.

books

Give me the books.



Minimal pair words

As a Listen and repeat the words.

You will hear five words from each minimal pair. For each word write l for p/p/ (sound 1) or p2 for p/p/ (sound 2).

EXAMPLE Pair 1: 2, 2, 1, 2, 1

Minimal pair sentences

Listen to the minimal pair sentences.

Listen to five of the sentences and write 1 for /v/ (sound 1) or 2 for /v/ (sound 2).

e Sentence stress

Any word in a sentence can become the most important word, and have the strongest stress to give the sentence a special meaning. Listen to the minimal pair sentences again and write the word which has the strongest stress in each pair in the table. Then read the special meanings.

	Strongest stress	Special meaning
Pair 1	in	Not just anywhere, e.g. near or beside it
Pair 2		Everybody else has a different answer.
Pair 3		Nobody else would do that.
Pair 4		But not under it or above it.
Pair 5		Don't trust anybody else.

F	Tick the w	ords a) o	or b) that yo	ou hear in the sentences:	
	1 a) cock		b) cook		
	2 a) lock		b) look		
	3 a) god		b) good		
	4 a) cod		b) could		

3 Dialogue

a First practise the sound /v/ in some of the words from this unit. Read the words aloud or visit the website to practise.

good book foot cook look took should could would full sugar football bookshelf cookery shouldn't couldn't wouldn't

b Listen to the dialogue, paying attention to the target sound.

4 lost book

MR COOK: Could you tell me where you've put my book, Bronwen?

MRS COOK: Isn't it on the bookshelf?

MR COOK: No. The bookshelf is full of your cookery books.

MRS COOK: Then you should look in the bedroom, shouldn't you?

MR COOK: I've looked. You took that book and put it somewhere, didn't you?

MRS COOK: The living room?

MR COOK: No. I've looked. I'm going to put all my books in a box and lock it!

MRS COOK: Look, John! It's on the floor next to your foot.

MR COOK: Ah! Good!

C Practise reading the dialogue aloud. Record your voice to compare your production of the target sound with the recording.

4 Intonation: down tags

EXAMPLE We should put all these books in that box *now*, **shouldn't** we? The intonation in most question tags is going down. This means that the speaker expects agreement. So down tags are used a lot in conversations to create agreement and rapport between the speakers.

A72 a Listen and repeat.

<u>should</u> you? <u>should</u>n't you? <u>could</u> you? <u>could</u>n't you? <u>would</u> he? wouldn't he?

He couldn't <u>cook</u>, <u>could</u> he? She could play <u>foot</u>ball, <u>could</u>n't she? You wouldn't <u>look</u>, <u>would</u> you? They would like <u>sugar</u>, <u>would</u>n't they?



b Practise in pairs. Listen and respond, like the example.

EXAMPLE She couldn't cook.

A: She couldn't cook, could she?

B: No, she couldn't.

- 1 We couldn't cook a cake without sugar.
- 2 Good footballers shouldn't eat too much pudding.
- 3 You should look at some good cookery books.
- 4 You wouldn't 'put your foot in it'*.

 (*idiom meaning say or do the wrong thing)
- 5 They wouldn't 'cook the books'*.

 (*idiom meaning change the accounts to steal money)

5 Spelling

Look back over this unit at words with the target sound, and write what you noticed about how to spell the sound /u/.

UNIT 11 /uː/ boot

- I'm full of good food.
- Such beautiful puddings!
- But too much sugar ...
- I had a huge serving of chocolate mousse with stewed fruit.
- I had the blueberry soufflé and the rhubarb strudel.
- I was very foolish. I had two servings of gooseberry fool.
- What a fool you are!

(Note: fool has two meanings: 1 a stupid person; 2 mousse, soufflé, strudel and fool are desserts)

Target sound /ux/

- 鸿 a First practise the sound /υ/ (see page 36). Listen and repeat.
- b Put your tongue up and back a little more to make the long target sound /u:/. Listen and repeat.
- Listen and repeat both sounds together. /U/ is short. /uː/ is long.

Look, a new moon!

This isn't really full proof.





Winimal pairs

Sound 1



Sound 2 /o/ /uː/

look Luke

Luke, a new moon!



pull

pool The sign said 'Pull'.

The sign said 'Pool'.



fool This isn't really foolproof.



The bird could.

at the full moon."



could

The bird cooed.

coned



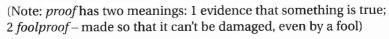
would

He wooed Julie



wooed 'He would, Julie.

at the full moon.













$\Lambda \Lambda$	ın	LIDO:	al ı	2	9.0"	18/	Or	А	c
IVI.	111	ima	21 J	סע	11	VV	UI.	u	3
									_

Bia a Listen and repeat the words.

b You will hear five words from each minimal pair. For each word write *I* for /o/ (sound 1) or *2* for /u:/ (sound 2).

EXAMPLE Pair 1: 2, 2, 1, 2, 1

Minimal pair sentences

B4a c Listen to the minimal pair sentences.

d Listen to five of the sentences and write 1 for /o/ (sound 1) or 2 for /u:/ (sound 2).

e Listen to the strong and weak stresses in: oOooOo a <u>fool</u>proof com<u>pu</u>ter. Then listen and <u>underline</u> the strong stresses in:

OooO waterproof boots
OooOo childproof containers
OOooO a waterproof coat
OOooO a wind-proof jacket
OOooO an ovenproof dish
OOooO a bullet-proof vest.

f Tick the words a) or b) that you hear in the sentences.

	,	
1 a) look	b) Luke	
2 a) full	b) fool	
3 a) pull	b) pool	
4 a) fullish	b) foolish	
5 a) would	b) wooed	

3 Dialogue

it was you!

a First practise the sound /u:/ in some of the words and phrases from the dialogue. Read the words aloud or visit the website to practise.
who school soup threw unit rudeness rudest student continue computer chewing gum excuse me good afternoon

- b Listen to the dialogue, paying attention to the target sound. Then read the dialogue and guess which words are strongly stressed. The number in brackets tells you how many strong stresses there are in that line. The first line has been done.
- B7 C Listen to the dialogue again and <u>underline</u> the strong stresses. Check your answers.

The two rudest students in the school

MISS LUKE: (1) Good afternoon girls.

GIRLS: (2) Good afternoon, Miss Luke.

MISS LUKE: (4) This afternoon we're going to learn how to cook soup.

(5) Turn on your computers and look at unit twenty-two.

LUCY: (2) Excuse me, Miss Luke.

MISS LUKE: (1) Yes, Lucy?

LUCY: (2) There's some chewing gum on your shoe.

MISS LUKE: (5) Who threw their chewing gum on the floor? Was it you, Lucy?

LUCY: (2) No, Miss Luke. It was Susan.

MISS LUKE: (1) Who?

LUCY: (2) Susan Duke.

SUSAN: (3) It wasn't me, stupid. It was Julie.

JULIE: (1) It was you!

SUSAN: (8) It wasn't me! My mouth's full of chewing gum. Look, Miss Luke!

JULIE: (4) Stop pulling my hair, Susan. It was you!

SUSAN: (1) YOU!

JULIE: (1) YOU!

MISS LUKE: (11) Excuse me! If you two continue with this rudeness, you can stay

after school instead of going to the pool.

4 Sentence stress

Listen to this conversation. Notice how the strongly stressed words are LOUDer, and the weakly stressed words are said very quickly.

A: Excuse me.

B: Yes?

A: Could you tell me where I can get some (1) shoelaces?

B: <u>Yes</u>. There's a <u>shop</u> next to the (2) <u>supermarket that sells <u>very</u> good (1) <u>shoe</u>laces. <u>I'm</u> going there <u>too</u>.</u>

b Use the words below to make more conversations like the one in 4a. Try to say the unstressed syllables quickly.

shoelaces
herbal shampoo
toothpaste
tools
football boots
tuna
chewing gum

fresh fruit juice

supermarket
swimming pool
computer shop
newspaper stand
school

5 Spelling

Look back over this unit at words with the target sound, and write what you noticed about how to spell the sound /u:/.

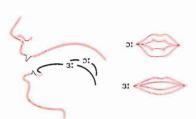
UNIT 12 /31/ girl

- All my co-workers have started ... er ... walking to work ... er ... very early in the morning.
- Oh. And do you walk to work?
- Not me ... er ... I'm the world's worst walker.



Target sound /3:/

- a First practise the sound /ɔː/ (see page 33). Listen and repeat.
- b Put your tongue forward and up a little more to make the target sound /3:/. Listen and repeat.
- C Listen and repeat both of these long sounds together: /ɔː/ and /ɜː/.



Minimal pairs A



silenca

Sound 1

/21/

four

She's got four.

It's a torn sign.

Sound 2

/3:/

fur

She's got fur.



torn

It's a turn sign.

worm

I wouldn't like worm soup.

I wouldn't like warm soup.

walker

He's a fast walker.

worker

He's a fast worker.



Winimal pair words

- 510a a Listen and repeat the words.
- You will hear five words from each minimal pair. For each word write 1 for $\frac{1}{2}$ (sound 1) or 2 for $\frac{1}{2}$ (sound 2).

EXAMPLE Pair 1: 1, 2, 1, 1, 2

Minimal pair sentences

BIIa C Listen to the minimal pair sentences.

Bilb d Listen to four of the sentences and write 1 for /ɔː/ (sound 1) or 2 for /ɜː/ (sound 2).

BIIa e Sentence stress

Listen to the minimal pair sentences again and <u>underline</u> the sentence stress (on page 43).

EXAMPLE I wouldn't like warm soup.

Minimal pairs B



Minimal pair words

Bl2a a Listen and repeat the words.

b You will hear five words from each minimal pair. For each word write *1* for /e/ (sound 1) or 2 for /3:/ (sound 2).

EXAMPLE Pair 1: 2, 2, 2, 1, 1

Minimal pair sentences

Bl3a C Listen to the minimal pair sentences.

Listen to four of the sentences and write I for /e/ (sound 1) or 2 for /3:/ (sound 2).

BI3a e Sentence stress

Listen to the minimal pair sentences again and <u>underline</u> the sentence stress (above).

EXAMPLE It's the west wind.

mai p	airs C		
	Sound 1 /A/ fun	Sound 2 /3:/ fern	
	Fabulous fun! bun	Fabulous fern! burn	
0	Look at that bun.	Look at that burn. bird	
	That's a tiny little bud.	That's a tiny little bird.	4
4	gull There's a gull on the beach.	girl There's a girl on the beach.	
mal pai	r words		
	Listen and repeat the words. You will hear five words from for /n/ (sound 1) or 2 for /3:/ (s EXAMPLE Pair 1: 1, 2, 1, 2, 1		ord write 1
Marimal pai	r sentences		
· ·	Listen to the minimal pair ser	ntences.	
	Listen to four of the sentences (sound 2).	s and write 1 for / Λ / (sound 1) of	or 2 for /3:/
илъ е	stress (above).	ntences again and <u>underline</u> th	e sentence
	EXAMPLE <u>Fabulous fun!</u>		
019	Tick the words a) or b) that you label b) bud		
	2 a) Ben's b) buns	c) bird	
	3 a) ward b) word	c) burns	
	4 a) walk b) work		
	5 a) short b) shirt		
	6 a) or b) er		
3 Dialogu	le		
-	First practise the sound /3:/ in	words from the dialogue below	w. Read the
	words aloud or visit the websi		
	were weren't nurse worst Thursday dirty Sir Herbert		sty
117 b	Listen to the dialogue, paying	attention to the target sound.	

The worst nurse



SIR HERBERT: Nurse!

COLONEL BURTON: Nurse! I'm thirsty!

SIR HERBERT: Nurse! My head hurts!

COLONEL BURTON: Nurse Sherman always wears such dirty shirts.

SIR HERBERT: He never arrives at work early.

COLONEL BURTON: He and ... er ... Nurse Turner weren't at work on Thursday,

were they?

SIR HERBERT: No, they weren't.

COLONEL BURTON: Nurse Sherman is the worst nurse in the ward, isn't he, Sir

Herbert?

SIR HERBERT: No, he isn't, Colonel Burton. He's the worst nurse in the

world!

c Practise reading the dialogue aloud. Record your voice to compare your production of the target sound with the recording.

4 Intonation: up or down tags

The intonation of question tags is usually going down. This means the speaker expects agreement. Down tags are used a lot to create agreement and rapport between the speakers.

EXAMPLE A: We were at work early, <u>weren't</u> we? B: Yes, we were.

Sometimes the intonation goes up. This means the speaker is not sure if the information is correct and is asking the listener to check it. Before an up tag there is often a slight pause..

EXAMPLE A: The nurses were at work on Thursday, weren't they? B: Yes, they were.

b Up or down?	à	9	Ь	Up	or	d	lown?
---------------	---	---	---	----	----	---	-------

Listen and mark intonation arrows on the tags (expects agreement) or (not sure). Number 1 has been done.

1 They wer	en't walking to work, were they? not sure
2 Those dir	ty shirts were Nurse <u>Tur</u> ner's, <u>weren't</u> they?
3 The ward	ls weren't <u>dir</u> ty, <u>were</u> they?
4 They wer	en't speaking <u>Ger</u> man, <u>were</u> they?
5 Those nu	rses were <u>thir</u> sty, <u>weren't</u> they?
6 The Colo	nel and Sir Herbert were the worst patients in the <u>ward</u> ,
weren't th	ney?
Dractice rec	ding the guestions above with the same interaction Decord

c Practise reading the questions above with the same intonation. Record your voice to compare your production of the intonation with the recording.

5 Spelling

Look back over this unit at words with the target sound and write what you noticed about how to spell the sound /3:/.

UNIT 13 /ə/ a camera

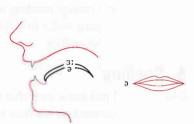
- Remember to telephone your sister the day after tomorrow, for her birthday.
- for her birthday.

 And don't forget to send a letter to your brother.
- Shall I send you a letter?
- Of course. But don't forget to telephone as soon as you arrive.



1 Target sound /ə/

- B20a a First practise the sound /3:/ (see page 43). Listen and repeat.
- B20b b Make the same sound but very very short to make the target sound /ə/.
 Listen and repeat.
- B20c C Listen and repeat both sounds together: /3:/ is long. /ə/ is very short.



2 /ə/ in unstressed words and syllables

B21a a Listen and repeat. The spelling has been changed in the words on the right to show you when to use the sound /ə/.

a photograph of Barbara



1 ə photəgraph əf Barbərə

a glass of water



- 2 ə glass əf watə
- a pair of binoculars
- a photograph of her mother and father



- 3 a pair of binoculos
- 4 a photagraph of ha mother and fatha

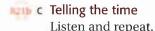
- a book about South America
- 5 ə book əbout South əmericə



b Cover the words on the left and practise questions and answers.

EXAMPLE A: What's in picture two?

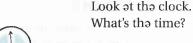
B: ə glass əf watə



Look at the clock. What's the time?

It's six o'clock.

It's a quarter to seven.



It's six ə'clock.

It's a quarta ta sevan.



EXAMPLE A: What's the time?

B: It's a quarta to twelve.



Reading aloud

a Read this story aloud or visit the website to practise. The spelling has been changed to show you when to make the sound /ə/. Record your voice to listen to your production of the target sound.



Barbara spent Sataday aftanoon looking at a beautifal book about South əmericə.

'I want to go to South omerico,' she said to hoself.

The next morning, when Barbere woke up it was six a'clock, and ha brothes and sistes we still esleep. Barbere looked at them, and then closed har eyes again.

Then she quietly got out of bed ond started to pack he suitcase.

She took same comfatable clothes out of the cupbed. She packed a pair of binoculos and ha sista's camera. She packed a photograph of haself and one of ha mother and fatha.

'I musn't faget ta have same breakfast,' she said ta haself. Bat then she looked at the clock. It was a quarta to seven.

'I'll jəst drink ə glass əf watə,' she said.

'a glass of wata,' she said.

'Watə,' she said, ənd opened hər eyes.

She was still in habed, and habrothas and sistas wa laughing at ha.

'Tell as what you wa dreaming about,' they said to ha.

Bət Barbərə didn't answə. She wəs thinking əbout hə wondəful journey to South omerico.

	B22 b	Weak forms Listen to the example of the weak form	and the strong form of was.
		EXAMPLE	
		Was she dreaming? This is the sound /a/. This is the weak for	rm of was.
		Yes, she was. This is a different sound. This is the stro	ng form of was
		Then listen and repeat. Was she thinking about South America? Was her brothers and sisters asleep? Da they like reading? Have you read about South America? Das your friend like reading? a we working hard? Has your friend been to South America?	Yes, they were. Yes, they do. Yes, I have. Yes, he does. Yes, we are. Yes, he has.
-	В23 С	Cən you swim? Tick the words a) or b) that you hear in to 1 a) has	Yes, I can.

Daiogue

a Read this dialogue and circle the sound /ə/. The first line has been done for you.

THEORING

- A: I'm going tổ thể library.
- B: Can you buy something for me at the newsagent's?
- A: But the newsagent's is a mile from the library.
- B: No. Not that newsagent's. Not the one that's next to the fish and chip shop.

 I mean the one that's near the butcher's.
- A: Oh, yes. Well, what do you want?
- B: Some chocolates and a tin of sweets and an address book.
- Listen and check your answers, then practise reading the dialogue aloud. Record your voice to compare your production of the target sound with the recording.

5 Spelling

Look back over this unit at words with the target sound, and write what you noticed about how to spell the sound /ə/.

UNIT 14 REVIEW

Card game: Pick up same sounds



Photocopy and cut out cards from all minimal pairs in Units 8–13.

Shuffle the cards and deal them face down all over the table.

Turn over any two cards and read their sentences aloud. If they are the same vowel sound you keep them and you continue playing.

If those two cards aren't the same vowel sound, turn them face down again and the next person plays.

Collect as many same sound pairs as you can in a time limit, e.g. ten minutes.

TEST

You can use a dictionary if you wish, but you don't have to understand every word to do this test.



B25 1 For each line (1, 2, 3, 4), first listen to the whole line. Then circle the one word - or part of a word - that is said twice. Note that meaning is not important in this exercise. The purpose is to review the sounds by hearing them in contrast. Some of the words are rarely used in everyday English, and this is shown by an asterisk*. Incomplete words have the rest of the word written in brackets, e.g. foll(ow).

	/D/	/2:/	/υ/	/u:/	/3:/
1	Poll(y)	Paul	pull	pool	Pearl
2	foll(ow)	fall	full	fool	furl*
3	cod	cord	could	cooed	curd*
4	wad	ward	would	wooed*	word

Score /4

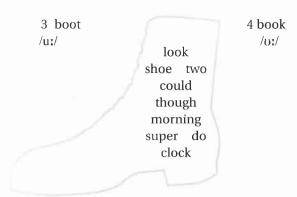
2 Circle the words with the same vowel sound as 1-4.

1 bird /31/

2 ball 10:1

bed were rude burn early board shirt worst shot

torn water girl all glass four log talk nurse



full box cook who lock threw would look tool good

Score /20

3 Listen to the sentences and mark which kind of question tag is being used:

agreement (expected) unsure (so checking the information)

- 1 You can buy bootlaces at the shoeshop, can't you?
- 2 That carpet shop sells cushions too, doesn't it?
- 3 Sue bought her flute at the music shop, didn't she?
- 4 You'd like a new cookery book, wouldn't you?
- 5 The bookshop's next to the newsagent's, isn't it?
- 6 You do want your birthday presents to be a surprise, don't you?

Score /6

Total score /30

Additional review task using dialogues from Units 8-12

Unit	8	9	10	11	12	13
Target sound	/ _O /	/3:/	/u/	/u:/	/31/	/ə/
	clock	ball	book	boot	girl	a camera

From the above table, choose any target sounds that you had difficulty with.

- 1 Listen again to the dialogue in that unit, listening for the target sound. If you have chosen the target sound /ə/, listen for that sound in any of the dialogues from Units 8-12.
- 2 Circle the target sound in any words in the dialogue.
- 3 Listen to the dialogue again and check your answers.
- 4 Check your answers in the key.
- 5 Listen to the dialogue again, listening for the target sound.
- 6 Read the dialogue aloud, and record your voice to compare your production of the target sound with the CD.

You can also use this review task as a quick self-test, by doing steps 2 and 4 only.

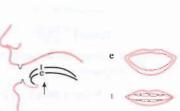
UNIT 15 /eɪ/ male

- I'm afraid I've made a mistake on this form. Is your name spelt J-A-C-K?
- No. It's J-A-H-K. And here's another mistake.
 My occupation. I'm not a wine taster. I'm a food tester.



1 Target sound /ei/

- B27a a First practise the sound /e/ (see page 11). Then practise the short sound /i/ (see page 7). Listen and repeat.
- B27b b Join the two sounds: /eeeɪ/.
- B27c C Listen and repeat the target sound /e1/.
 The second part of the sound is shorter.



2 Minimal pairs

	Sound 1 /e/	Sound 2 /eɪ/	13
1	pen What an awful pen!	pain What an awful pain!	
	shed The dog's in the shed.	shade The dog's in the shade.	
	edge It's a difficult edge.	age It's a difficult age.	
7	wet Just wet.	wait Just wait.	
Tice the answer (I w) Dairy products (I b) Vegetables	test Test this food.	taste Taste this food.	مراجع المراجع
P	pepper That's too much pepper.	paper That's too much paper.	
Minimal pair w	ords		

Minimal pair words

- B28a a Listen and repeat the words.
- You will hear five words from each minimal pair. For each word, write 1 for /e/ (sound 1) or 2 for /ei/ (sound 2).

EXAMPLE Pair 1: 1, 1, 2, 2, 1

pair sentences

- Listen to the minimal pair sentences.
- Listen to six of the sentences and write 1 for /e/ (sound 1) or 2 for /ei/ (sound 2).

e Sentence stress

First read the minimal pair sentences and try to guess which words will be stressed. Notice which words are nouns, adjectives or main verbs. These are often important, and the most important words for the meaning of a sentence are stressed.

Then listen to the sentences again and underline the sentence stress (on page 54).

EXAMPLE What an awful pen! / What an awful pain!

f	Tick the wo	rds a) o	r b) that yo	u hear in the sentences.
	l a) pen		b) pain	
	2 a) shed		b) shade	
	3 a) pepper		b) paper	
	4 a) let		b) late	
	5 a) letter		b) later	
	6 a) get		b) gate	

3 Dialogue

a First practise the target sound /eɪ/ in some words from the dialogue. Read the words aloud or visit the website to practise.

made late changed may say train waiting eight Grey timetable April station ages Baker eighteen afraid mistake today

b Listen to the dialogue, paying attention to the target sound.

* the railway station

(Mr Grey is waiting at the railway station for a train.)

MR GREY: This train's late! I've been waiting here for ages.

PORTER: Which train?

MR GREY: The 8.18 to Baker Street.

PORTER: The 8.18? I'm afraid you've made a mistake, sir.

MR GREY: A mistake? My timetable says: Baker Street train - 8.18.

PORTER: Oh no. The Baker Street train leaves at 8.08.

MR GREY: At 8.08?

PORTER: They changed the timetable at the end of April. It's the first of May

today.

MR GREY: Changed it? May I see the new timetable? What does it say?

PORTER: It says: Baker Street train - 8.08.

MR GREY: Oh no, you're right. The train isn't late. I am.

c Practise reading the dialogue aloud. Record your voice to compare your production of the target sound with the recording.

4 Intonation

a In a conversation we can show surprise by repeating the other person's words with the intonation going up. Listen.

EXAMPLES

A: I'm afraid you've made a mistake, sir.

B: A mistake?

A: They changed the timetable.

B: Changed it?

B33 b Write B's part in the conversation below by repeating the part in italics. Note that number 7 needs a different word in the answer. Draw intonation arrows following the example in 1. Check your answers by listening to the recording and then practise the intonation. Record your voice to compare your production of the intonation with the recording.

1	A:	It's the eighth of May.	B: <i>The eighth?</i>
2	A:	Yes. It's Mrs Grey's birthday today.	B:
3	A:	Yes. She's eighty-eight.	B:
4	A:	Yes. And she's going away for a holiday	B:
5	A:	That's right. And she's going by plane.	B:
6	A:	Yes. She wants to go to Spain.	B:
7	A:	That's right. Why don't <i>you</i> go with her?	В:

5 Spelling

Look back over this unit at words with the target sound, and write what you noticed about spelling the sound /e1/.

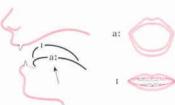
UNIT 16 /ai/ fine

- er ... Hi! ... Are you all right? ... er ... Mould you like a ride in my cart?
- No thanks. I'm fine. I'm just flying my kite and enjoying the sunshine.
- Oh ... er ... alright! Have a nice time!



1 Target sound /ai/

- a First practise the long sound /aː/ (see page 23). Then practise the short sound /ı/ (see page 7). Listen and repeat.
- b Join the two sounds: /a:a:a:ı/.
- Listen and repeat the target sound /ai/. The second part of the sound is shorter.



Minimal pairs

Sound 1

Sound 2

/a:/ bar

/ai/ buy

That was a good bar.

That was a good buy.



What a noisy bark.



What a noisy bike.

pie

eye

He loves his Pa. He loves his pie.

It's got two eyes. It's got two R's.



kite cart

It's a cart. It's a kite.





height Check the height. Check the heart.









Heidi, Caroline and Nigel

Heidi and Caroline are both typing.)
HEIDI: (Stops typing. She's smiling.) Hi, Nigel.
NIGEL: Hi, Heidi. Hi, Caroline. You're looking 1, Caroline
Silence from Caroline. She keeps typing.)
NIGEL: Would you like some 2 coffee, Caroline?

	CAROLINE:	(Keeps on typing.) No thanks, Nigel. I'm busy typing. I have 99 pages to 3 by Friday.
	NIGEL:	Never mind. Do you like motor 4 riding, Caroline?
	CAROLINE:	Sometimes. (Mobile phone rings.) My 5! Hello (Smiles.) Hi, Riley! Mmmm! (Laughs.) I'd like that Mmmm at five at the 6 it's 19 High Street bye bye! (Caroline puts away her mobile and starts typing.)
	NIGEL:	Would you like to come riding with me 7, Caroline?
	CAROLINE:	Not tonight, Nigel. I'm going for a drive with Riley. (Smiles to herself and keeps typing.)
	NIGEL:	What about 8?
	CAROLINE:	Friday? I'm going 9 with Miles.
	NIGEL:	All right then. Bye.
	HEIDI:	Caroline, Nigel's put something behind your computer.
	CAROLINE:	Is it something nice, Heidi?
	HEIDI:	No. It's a 10
- as c	dialogue a	he dialogue to check your answers. Then practise reading the loud. Record your voice to compare your production of the nd with the recording.
4 Word s	tress	
вио а	Listen and	repeat.
		e skating sky diving driving horse riding wine tasting climbing cycling
b b	Use the wo	ords above to practise this conversation.
	A: ! think _	is quite ex <u>ci</u> ting. Do <u>you</u> like it?
	B: Yes. Wot	ıld you <u>like</u> to come with me on <u>Fri</u> day?
	A: I'd really	like to. But I'm busy on Friday. Would some other time be all right?
e Chollin	~	

5 Spelling

Look back over this unit at words with the target sound, and write what you noticed about how to spell the sound /ai/.

UNIT 17 /oɪ/ boy

- I put all this oil in the rice?
- Yes, all the oil, and then let it boil.

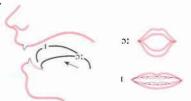


Target sound /oɪ/

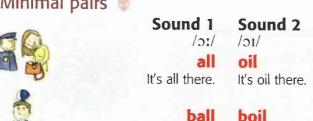
Bila a First practise the sound /ɔː/ (see page 33). Then practise the short sound /1/ (see page 7). Listen and repeat.

Bubb Join the two sounds: /ɔ:ɔ:ɔ:ɪ/.

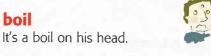
Bile C Listen and repeat the target sound /oi/. The second part of the sound is shorter.



2 Minimal pairs



It's a ball on his head.





coin Look at that golden corn. Look at that golden coin.





tore tov The paper tore. The paper toy.





Roy roar Hear the engine roar.

Hear the engine, Roy.



Minimal pair words

Biza a Listen and repeat the words. Then listen and repeat.

R42b b You will hear five words from each minimal pair. For each word, write 1 for $\frac{1}{2}$ (sound 1) or 2 for $\frac{1}{2}$ (sound 2).

EXAMPLE Pair 1: 1, 2, 1, 2, 2

Minimal pair sentences

B43a C Listen to the minimal pair sentences.

Bash d Listen to five of the sentences and write 1 for /ɔː/ (sound 1) or 2 for /ɔɪ/ (sound 2).

	_	
P	Sentence	stress

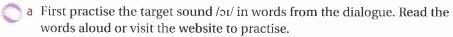
Listen to the minimal pair sentences again and notice that the most important words for the speaker's meaning are LOUDer. The less important words for the meaning are quieter. Underline the most important words in the sentences (on page 60).

EXAMPLE Hear the engine, Roy.

15	f	Tick the words	a) or b) that you hear in the sentenc	es.
----	---	----------------	---------	--------------------------------	-----

l a) corn	b) coin	
2 a) bawling	b) boiling	
3 a) all	b) oil	
4 a) aw	b) oi	
5 a) bore	b) boy	
6 a) all	b) oil	

3 Dalogue



boy toy noise voice spoilt pointing destroyed employed appointment annoying disappointing

Intonation in names

The main stress is on the last name.

Joyce Royal Roy Coyne Rolls Royce

b Listen to the dialogue, paying attention to the target sound.

Royal's Rolls Royce

(Joyce Royal takes her noisy Rolls Royce to the mechanic employed at the garage, a young boy named Roy Coyne. Roy loves Rolls Royces.)

ROY COYNE: What a terrible noise, Mrs Royal!

JOYCE ROYAL: Isn't it annoying, Roy? It's out of oil.

ROY COYNE: A Rolls Royce! Out of oil? ... And look! (pointing) ... The water's

boiling! Perhaps you've spoilt the motor. Or even destroyed it. How

disappointing! It's such a beautiful Rolls Royce! ... (raising his

voice) ... AND A ROLLS ROYCE ISN'T A TOY!

JOYCE ROYAL: How disappointing! I'll be late for my appointment.



c Practise reading the dialogue aloud. Record your voice to compare your production of the target sound with the recording.

4 Word stress

- B46 a Guess the main stressed syllable in each word in this list. (They all contain the same sound.) Then listen and check your answers.

 annoying unemployment oyster employer appointment enjoy poisonous destroyer ointment moist embroidery toilet disappointed join
 - b Dictionary work: secondary stress
 In *Ship or Sheep?* the main stress in a word is shown in **bold**,
 e.g. *employment*.

When you meet a new word, you can check the word stress in a good dictionary (e.g. *Cambridge Learner's Dictionary*). Most dictionaries use the symbol | in front of the main stressed syllable, and the symbol | to show any secondary stress (usually in longer words), e.g. //Anim'ploiment/.

Choose four of the longest words in the list in 4a and use your dictionary to check if there is any secondary stress.

5 Spelling

Look back over this unit at words with the target sound, and write what you noticed about how to spell the sound /ɔɪ/.

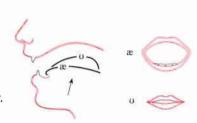
UNIT 18 /au/ house

- s your cow?
- Ferrer now I'm taking it to Roy Coyne. It's running
- and the town using much less oil.
- ain't ask about your car! I said how's your cow?
 - know, your brown cow!



Target sound /au/

- a First practise the sound /æ/ (see page 23). Then practise the sound /u/ (see page 36). Listen and repeat.
- b Join the two sounds: /æææu/.
- The second part of the sound is shorter.



2 Minimal pairs

Sound 1

Sound 2

/aː/

/au/

car cow It's the best car. It's the

It's the best cow.



bar

bow

It was a long bar.

It was a long bow.



bra

brow

Her bra was wrinkled.

Her brow was wrinkled.



grass

grouse

There's beautiful grouse here.



arch

ouch

'Arch!' he said loudly.

There's beautiful grass here.

'Ouch!' he said loudly.



mal pair words

- Listen and repeat the words.
- b You will hear five words from each minimal pair. For each word write *I* for /a:/ (sound 1) or *2* for /au/ (sound 2).

EXAMPLE Pair 1: 2, 1, 1, 2, 2

M UI	NIT 18 /a	au/ house
Minim	nal pai	r sentences
	B49a C	Listen to the minimal pair sentences.
-	в49ь d	Listen to five of the sentences and write I for /a:/ (sound 1) or 2 for /au/ (sound 2).
9	B49a C	Sentence stress First read the minimal pair sentences and notice which words are adjectives or adverbs. These are often important for the meaning of a sentence (as well as nouns and main verbs). Then listen to the sentences
		again and <u>underline</u> the sentence stress (on page 63).
		EXAMPLE It's the best car.
-	B50 f	Tick the words a) or b) that you hear in the sentences.
		1 a) car
		2 a) grass b) grouse

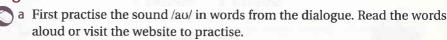
b) brow

b) how

b) ow!

b) town

3 Dialogue



ow! now how shouting house mouse couch loudly town down frown brown round found lounge ground somehow mountain around pronounce upside down

B51 b Correction

3 a) bra

4 a) ha

5 a) ah

6 a) tarn

There are six items to change in the dialogue. Read the dialogue and listen to the recording at the same time. Make the words the same as the recording.

A mouse in the house



MR BROWN: (shouting loudly) I'VE FOUND A MOUSE!

MRS BROWN: Ow! You're shouting too loudly. Sit down and don't frown.

MR BROWN: (sitting down) I've found a mouse in the house.

MRS BROWN: A town mouse?

MR BROWN: Yes. A little round mouse. It's running around in the lounge.

MRS BROWN: On the ground?

MR BROWN: Yes, It's under the couch now.

MRS BROWN: Well, get it out.

MR BROWN: How?

MRS BROWN: Turn the couch upside down. Get it out somehow. We don't want a

mouse in our house. Ours is the cleanest house in the town!

c Practise reading the corrected dialogue. Record your voice to compare your production of the target sound with the recording.

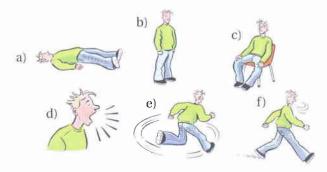
4 Stress in phrasal verbs

B52 a EXAMPLE 1 Sit down.

Listen and repeat.

- 1 He's sitting down.
- 2 He's lying down.
- 3 He's standing up.

- 4 He's turning round.
- 5 He's shouting out.
- 6 He's running around.
- b Match these pictures with the correct sentences in 4a.




B53 C EXAMPLE 2 Get it out.

Listen and repeat.

- 1 Put it down.
- 2 Take it out.
- 3 Throw it out.

- 4 Turn it down.
- 5 Work it out.
- d Match these pictures with the correct sentences in 4c.



5 Spelling

Look back over this unit at words with the target sound, and write what you noticed about how to spell the sound /au/.

UNIT 19 /ອບ/ phone

- Are you going to go to the boat show?
- Mmm ... don't know ... Maybe I'll go with Bert.
- Does Bert have a boat?
- -No.
- -Oh.

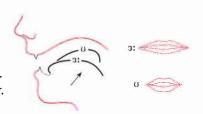


1 Target sound /ອບ/

B54a a First practise the sound /3:/ (see page 43). Then practise the sound /u/ (see page 36). Listen and repeat.

B54b b Join the two sounds: /วะวะวะบ/.

B54c C Listen and repeat the target sound /əυ/.
The second part of the sound is shorter.



2 Minimal pairs A



Minimal pair words

B55a a Listen and repeat the words.

You will hear five words from each minimal pair. For each word write *I* for /ɔː/ (sound 1) or *2* for /əʊ/ (sound 2).

EXAMPLE Pair 1: 2, 1, 1, 2, 1

pair sentences

- c Listen to the minimal pair sentences.
- Listen to five of the sentences and write 1 for /ɔː/ (sound 1) or 2 for /əʊ/ (sound 2).
 - e Sentence stress

Listen to the minimal pair sentences again and notice the strong stress on the pair words.

EXAMPLE oooO/oooO It's a green <u>fern</u>./It's a green <u>phone</u>.

Notice how all the other words in the sentence are said more quickly and quietly. Underline the sentence stress in the sentences (on page 66).

mal pairs B



mal pair words

- a Listen and repeat the words.
- 🔤 b You will hear five words from each minimal pair. For each word write 1 for /ɔː/ (sound 1) or 2 for /əʊ/ (sound 2).

EXAMPLE Pair 1: 2, 2, 1, 1, 2

mal pair sentences

Listen to the minimal pair sentences.

Listen to five of the sentences and write 1 for /ɔː/ (sound 1) or 2 for /ɔu/ (sound 2).

UNIT 19 /	pu/ phone
B59a e	Sentence stress Listen to the minimal pair sentences again and <u>underline</u> the sentence stress (on page 67).
	EXAMPLE Gino's caught.
860 f	Tick the words a), b) or c) that you hear in the sentences. 1 a) fern
3 Dialogu	le.
	First practise the target sound /əu/ in words from the dialogue. Read the words aloud or visit the website to practise. oh go no know Joe snow throw coat woke nose closed don't Jones only window over going snowball joking October hello
B61 b	Listen to the dialogue, paying attention to the target sound.
Snow in Oct	ober
	(Joe Jones is sleeping, but Joanna woke up a few minutes ago.)
	JOANNA: Joe! JOE! Hello, wake up, Joe!
	JOE: (groans) Oh! What is it, Joanna?
	JOANNA: Look out of the window.
	JOE: No. My eyes are closed, and I'm going to go to sleep again.
	JOANNA: Oh! Don't go to sleep, Joe. Look at the snow!
	JOE: Snow? But it's only October. I know there's no snow.
	JOANNA: Come over to the window, Joe.
	JOE: You're joking, Joanna. There's no snow.
	IOANNA: OK I'll put my coat on and go out and make a snowball and throw it at

your nose, Joe Jones!

c Practise reading the dialogue aloud. Record your voice to compare your production of the target sound with the recording.

Rhyming

Notice that /əu/ may sound different when followed by the letter 'l'.


a Listen and repeat.

old hole bowl cold hold stole sold told gold In the list above five words rhyme with old, and two words rhyme with hole. Which words are they?

EXAMPLE 'gold' rhymes with 'old'.

b Rhyming crossword

The clues are words which rhyme with the answer but do not have the same meaning.



Clues

Across:	Down:
l only	1 slow
2 don't	2 John
3 know	3 snow
4 Joe	4 no
5 billow	5 hello

5 Spelling

Look back over this unit at words with the target sound, and write what you noticed about how to spell the sound /əu/.

UNIT 20 /1ə/ year

- There's a bee in your beer.
- I can't hear.
- I said here's to you, my dear.
- Cheers, dear! I've been hearing that joke about a bee in my beer for nearly sixty-three years.



Target sound /19/

Bosa a First practise the sound /1/ (see page 7). Then practise the sound /ə/ (see page 48). Listen and repeat.

B63b b Join the two sounds: /1119/.

Box C Listen and repeat the target sound /19/.



Minimal pairs



Sound 1 Sound 2



ear

That ear's too big. That E's too big.



beer

It's a small bee. it's a small beer.



tea

tear

This tea tastes salty. This tear tastes salty.



pea

It's an old pea.

pier

It's an old pier.



bead

beard



He has a black bead.

He has a black beard.



Bola a Listen and repeat the words.

B64b b You will hear five words from each minimal pair. For each word, write 1 for /i:/ (sound 1) or 2 for /iə/ (sound 2).

EXAMPLE Pair 1: 2, 1, 1, 2, 2

wallal pall	Settletices
	Listen to the minimal pair sentences. Listen to five of the sentences and write l for /i:/ (sound 1) or l for /iə/ (sound 2).
∵a	Sentence stress First imagine how the minimal pair sentences will be spoken if the only stress is on the pair word.
	EXAMPLE He has a black <u>beard</u> .
	Imagine this word being said more LOUD ly and s l o w ly, and all the other words more quickly and quietly. Then listen to the sentences again and <u>underline</u> the sentence stress (on page 70).
- 869 f	Tick the words a) or b) that you hear in the sentences.
	1 a) bee b) beer
	2 a) tea
	3 a) bead b) beard
	4 a) pea b) pier
	5 a) E's b) ears
	6 a) Dee
3 Dialogu	le
	First practise the target sound /1ɔ/ in some words from the dialogue. Read the words aloud or visit the website to practise.
	dear Lear here near ly beard ed i dea Aus tria win dier disa ppear a tmosphere beer clear year hear cheers beard mountain eer beer
867 b	Listen to the dialogue, paying attention to the target sound. Then read the dialogue and fill the gaps 1–8 with the correct words from the box below.
	beer clear year hear cheers beard mountaineer beer
A bearded n	nountaineer
	(Mr and Mrs Lear are on holiday in Austria.)
	MR LEAR: Let's have a 1 here, dear.
	MRS LEAR: What a good idea! They have very good beer here. We came here last 2
	MR LEAR: The atmosphere here is very 3
	MRS LEAR: But it's windier than last year.
	MR LEAR: (speaking to the waiter) Two beers, please.
	MRS LEAR: Look, dear! Look at that 4 drinking beer.

MR LEAR: His 5 is in his beer. MRS LEAR: His beard has nearly disappeared into his 6______! MR LEAR: Sh! He might 7_____ WAITER: (bringing the beer) Here you are, sir. Two beers. MR LEAR: Thank you. (drinking his beer) Cheers! MRS LEAR: 8 ! Here's to the bearded mountaineer!

B67 c Listen to the dialogue and check your answers. Then practise reading the dialogue aloud. Record your voice to compare your production of the target sound with the recording.

4 The letter 'r' – pronounced or silent?

When there is no vowel following it, /r/ is silent. This 'rule' only applies to some speakers of English, e.g. in south-east England, South Africa, Australia. But many native speakers always pronounce /r/, e.g. in southwest England, Scotland, America. So you may choose to omit this exercise if you are learning a variety of English where /r/ is always pronounced.

B68 a Listen and repeat.

'r' not pronounced 'r' pronounced (before a vowel)

Here they are. Here are all the books.

Here's the beer. The beer is here on the table.

B69 b Read these sentences and decide which words have 'r' pronounced. Then listen and check.

I can hear Mr Lear.

He can hear us too.

Mr Lear calls her 'dear'. Dear old Mrs Lear is here in the kitchen.

He's a mountaineer. A mountaineer always spends some time each

year in the mountains.

5 Spelling

Look back over this unit at words with the target sound, and write what you noticed about how to spell the sound /19/.

| /eə/ chair

where's the wedding? Here? ...

... What ... What are you going to wear? ...

mur hair? ... And ... Oh, my dear, I wouldn't dare!



Target sound /ea/

First practise /e/ (see page 11).
Then practise /ə/ (see page 48).
Listen and repeat.

Join the two sounds: /eeeə/.

Listen and repeat the target sound /eə/.



: 🥦 - mal pairs 🌷

Sound 1 Sound 2

/rə/ /eə/

ear air

The ear isn't good. The air isn't good.

beer bear

It's a sweet beer. It's a sweet bear.

pier pear

That's an old pier. That's an old pear.

hear hair

How do you spell 'hear'? How do you spell 'hair'?

tear tear

That's a tear. That's a tear.

Cheers! chairs

'Three cheers!' he said. 'Three chairs!' he said.

pair words

Listen and repeat the words.

You will hear five words from each minimal pair. For each word, write *I* for /1ə/ (sound 1) or *2* for /eə/ (sound 2).

EXAMPLE Pair 1: 2, 2, 1, 1, 2













74 UNIT 21 /eə/ chair						
Minimal pair sentences	minimal nair contanges					
	minimal pair sentences. of the sentences and write I for /1ə/ (sound 1) or 2 for /eə/					
(sound 2).	of the contented and write I for , to , (country 1) at 2 for , or					
B72a e Sentence stre	ess					
Listen to the	Listen to the minimal pair sentences again and underline the sentence					
stress (on pag	ge 73).					
EXAMPLE H	<u>Iow</u> do you spell ' <u>hear'</u> ?					
B73 f Tick the word	ds a) or b) that you hear in the sentences.					
1 a) cheers	b) chairs					
2 a) beer	b) bear					
3 a) pier [b) pear					
4 a) here	b) hair					
5 a) dear	b) Dare					
6 a) clear	b) Claire					
7 Dielegue						
3 Dialogue	the torget cound /oe/ in words from the dialogue Road the					
	e the target sound /eə/ in words from the dialogue. Read the or visit the website to practise.					
where there						
upstairs do						
B74 b Listen to the	dialogue, paying particular attention to the target sound.					
A pair of hairclips						
	et two small hairclips, Claire. They're a pair.					
CLAIRE: Have y	ou looked carefully everywhere?					
MARY: Yes. Th	ney're nowhere here. They just aren't anywhere!					
CLAIRE: Have y	ou looked upstairs?					
	g impatient) Upstairs! Downstairs! Everywhere! They just aren't					
there!						
CLAIRE: Hm! Ar	re they square, Mary?					
MARY: Yes. Wh	hy?					
CLAIRE: Well, yo	ou're wearing one of them in your hair!					

c Practise reading the dialogue aloud. Record your voice to compare your production of the target sound with the recording.

MARY: Oh! Then where's the other one? CLAIRE: It's over there under that chair.

MARY: Hm!

The letter 'r' - pronounced or silent?

When there is no vowel following it, /r/ is silent. This 'rule' only applies to some speakers of English, e.g. in south-east England, South Africa, Australia. But many native speakers always pronounce /r/, e.g. in southwest England, Scotland, America. So you may choose to omit this exercise if you are learning a variety of English where /r/ is always pronounced.

a Listen and repeat.

'r' not pronounced 'r' pronounced (before a vowel)

Claire_and Mary Claire a pair a pair of shoes a square chair a square envelope

Bead these sentences and decide which words have 'r' pronounced. Then listen and check.

It's there. There it is.

They're here. They're under a table.

I've looked everywhere for them. I've looked everywhere in the house.

3 Spelling

Look back over this unit at words with the target sound, and write what you noticed about how to spell the sound /eə/.

UNIT 22 REVIEW

Card game: Pairs snap



Photocopy and cut out cards from all minimal pairs in Units 15–21.

Shuffle the cards and deal them face down to make a pile of cards in front of each player.

Take turns to quickly turn your top card face up and put it on top of a new pile in the middle of the table. When you see two cards together that are a minimal pair, quickly say 'Snap!' and put your hand on the pile. Then you can add all those cards to your pile.

Collect as many cards as you can in a time limit, e.g. ten minutes.

TEST

You can use a dictionary if you wish, but you don't have to understand every word to do this test.

B77 1 For each line (1, 2, 3, 4, 5), first listen to the whole line, then circle the one word, or part of a word, that is said twice. Note that meaning is not important in this exercise. The purpose is to review the sounds by hearing them in contrast. Some of the words are rarely used in everyday English, and this is shown with an asterisk *. Incomplete words have the rest of the word written in brackets, e.g. Woy(Woy).

	/eɪ/	/aɪ/	/ıc\	/au/	/əʊ/	/19/	/eə/
1	bay	buy	boy	bow (v)	bow (n)	beer	bear
2	hay	high	Hoy!*	how	Ho!	here	hair
3	A	I	Oy!*	Ow!	Oh!	ear	air
4	weigh	why	Woy(Woy*)	Wow!	woe	weir	wear
5	Tay*	tie	toy	Tao*	toe	tier	tear

Score

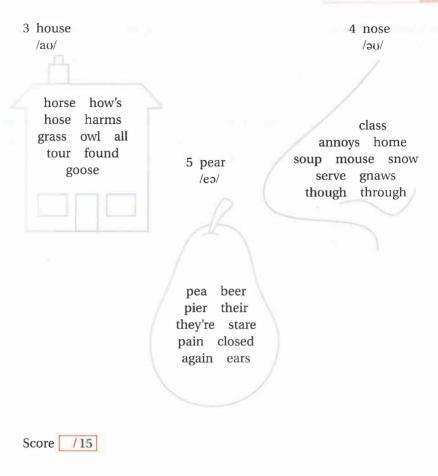
2 Circle the words with the same vowel sound as 1-5.

1 paper /ei/

edge barge page voyage percentage weight fright pain poppies pepper

2 shine /a1/

machine noise sing shy spoilt frightened darn stars sigh shorn



3 Pronounced/silent 'r'

Show where the letter 'r' is pronounced. (Score 1 for each correct line.) EXAMPLE Are Amber and Roger architects?

- 1 We're looking for a builder or an architect, Adler and Anderson.
- 2 Where are their offices?
- 3 They're over there, aren't they?
- 4 Are you an engineer or an architect, Mr Adler?
- 5 I'm a structural engineer and this is Blair Anderson, our architect.

Score /5

4 Word stress

Underline the stressed syllable in these words or phrases. (Score half a mark per item.)

timetable today cycling horse riding appointment snowball atmosphere nowhere work it out turn it down

Score /5

Total score /30 0

Additional review task using dialogues from Units 15-21

Unit	15	16	17	18	19	20	21
Target sound	/eɪ/	/aɪ/	/1c\	/au/	/əʊ/	/I9/	/eə/
	male	fine	boy	house	phone	year	chair

From the above table, choose any target sounds you had difficulty with.

- 1 Listen again to the dialogue in that unit, listening for the target sound.
- 2 Circle the target sound in any words in the dialogue.
- 3 Listen to the dialogue again and check your answers.
- 4 Check your answers in the key.
- 5 Listen to the dialogue again, listening for the target sound.
- 6 Practise reading the dialogue aloud, and record your voice to compare your production of the target sound with the recording.

You can also use this review task as a quick self-test, by doing steps 2 and 4 only.

Section B Consonants

English sounds

Use your voice for some consonant sounds:

b/ /d/ /g/ /v/ /z/ /w/ /r/ /l/ /m/ n/ /ŋ/ (ring) /d3/ (jam) /j/ (yes) 3/ (vision) /ð/ (the feather) Don't use your voice for some consonant sounds: /p/ /t/ /k/ /f/ /s/ /ʃ/ (shoe) /t \int / (cherry) / θ / (thin)



VOICE

These are 'voiced'.



NO VOICE

These are 'unvoiced'.

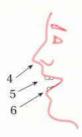
1 Are these consonants voiced or unvoiced? Write (v.) or (unv.).

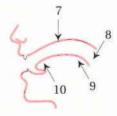
- 1 /p/_____
- 6 /f/_____
- 2 /t/_____
- 7 /v/ _____
- 3 /z/
- 8 /ð/_____
- 4 /k/_____
- 9 /0/_____
- 5 /g/_____
- 10 /ŋ/_____
- 11 /ʃ/____

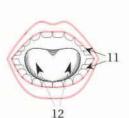
2 Match these words with the numbers in the pictures.

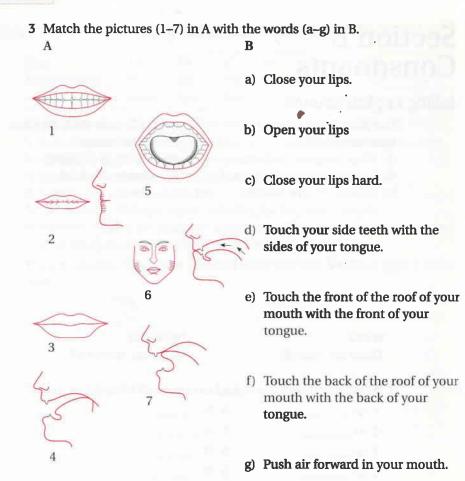
- a) the nose b) the back of the tongue c) the top teeth
- d) the top lip e) the roof of the mouth f) the sides of the tongue
- g) the throat h) the front of the tongue i) the tip of the tongue
- j) the side teeth k) the bottom teeth l) the bottom lip











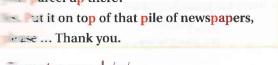
How are English consonant sounds made?

then released suddenly: /p/ /b/ /t/ /d/ /k/ /g/ stops or plosives	two parts of the mouth (or throat) which are close to each other: /f/ /v/ /s/ /z/ /h/ /θ/ /ð/ /ʒ/ fricatives	nose: /m/ /n/ /ŋ/ nasals
air being released more slowly: /t ʃ/ /dʒ/	air moving between two not so close parts: /w/ /r/ /j/	air coming round the sides of the tongue:

UNIT 23 /p/ pen

me. Please could you help me? an I help you? ... Oh, ... you want

arcel up there?





Target sound /p/

a Listen to the sound /p/. This is an unvoiced sound.

b To make the louder sound /p/ at the beginning of a word, first close your lips hard. Then push air forward in your mouth. **Then quickly open your lips to release the air suddenly.** Don't use your voice. Listen and repeat: /p/.

c Notice that sometimes /p/ is quieter because the air isn't released suddenly. Listen.

up top help helps help me.

Omit from ** to ** above to make this quieter sound.

Sound /p/

/p/ It's a useful pin.

Pen, please!

Look at the yellow pear!

cap

It's an old cap.

What a lively pup!

Do you like Poppy?









B79a a In the words on page 81, notice that the target sound is quieter in cap and at the end of pup. Listen and repeat the words.

B79b b Listen to the sentences.

B79b c Sentence stress

The most important words for the speaker's meaning are strongly stressed. This means that they are pronounced a little more LOUDly and s low ly than the other words in the sentence. Practise listening for these important words. They are underlined here.

It's a useful pin.

Pen, please.

Look at the <u>yellow</u> pear.

It's an old cap.

What a lively pup! Do you like Poppy?

B79b d Listen again and repeat the sentences.

3 Dialogue



a First practise the target sound /p/ in words from the dialogue. Read the words aloud or visit the website to practise.

The sound /p/ is louder before a vowel, and fairly loud before 'l' or 'r'.

One-syllable words: pot pie piece spoon plate plane please Two-syllable words: pencil Peter pepper pocket Poppy postcard pulling Paris airport stupid practise plastic

people apple

(The strong stress is always on the first syllable in these words.)

Two-syllable words: surprised perhaps

(The strong stress is always on the second syllable in these words.)

Three-syllable words: passenger newspaper potato impatient pepper pot.

Note on word stress: Word stress doesn't usually change. Bold is used to show you which part of the word is strongly stressed, i.e. which syllable is always pronounced more LOUDly and s l o w l y than the other(s).

Note on sentence stress: Sentence stress changes with the speaker's meaning. Underlining is used here to show you which words in the sentence are being strongly stressed, i.e. which words are pronounced more LOUDly and s l o w l y than the others:

It's a piece of potato pie on a plastic plate. Peter is surprised.

The sound /p/ is often quieter at the end of a word.









an envelope with a stamp Help! a pipe a cup What happens to the quiet sound if the next word begins with a vowel?

a cup of tea Help us!

	The sound /p/ is usually quiet and sometimes almost silent before a consonant. Listen and repeat.							
	empty helpful stop talking	upstairs perhaps stop pulling	dropped Mr Tupman	help me stop shout	ing			
b b	it is sometime gaps (1–6) an and a) have b	dialogue, paying atter es louder or quieter. T d (a–f) with the corre seen done as example ve a louder /p/ sound:	Then read the dialoct words from the s.	ogue and fill tl	he			
	past pock	et passports polic	eman pepper p	ootato				
	Words a-f hav	ve a quieter /p/ sound	:					
	upstairs s	top envelope cup	dropped help					
e corts, p	lease							
		pman are at the airport.	They have just got of	f the plane from	n Paris.)			
	OFFICIAL:	Passports, please!						
	MR TUPMAN:	Poppy! Poppy! think I'v	e lost the 1 <u>passport</u>	<u>s</u> !				
	MRS TUPMAN:	How stupid of you, Peter your 2?	er! Didn't you put the	em in	•			
	MR TUPMAN:	(emptying his pockets) postcard an a) envelo			e a			
	MRS TUPMAN:	Oh, b) taking them in the plastic bag.	hings out of your po	ckets. Perhaps	you put			
	MR TUPMAN:	(emptying the plastic by pear a plastic c) a piece of 3 p	a spoon	some paper pla	e a ates			
	MRS TUPMAN	Oh, stop pulling things are getting impatient.	out of the plastic bag	g, Peter. These p	people			
	MR TUPMAN:	Well, d) me, P	орру.					
	MRS TUPMAN:	(to official) We've lost on the plane.	our passports. Perhap	os we e)	_ them			
	OFFICIAL:	Then let the other passe	engers 5, ;	olease.				
	MR TUPMAN:	Poppy, why don't you h things in the plastic bag		ş very helpful. P	'ut the			
	OFFICIAL:	Your name, please?						
	MR TUPMAN:	Tupman.						

OFFICIAL: Please go f)_____ with this 6_____, Mr Tupman.



Esso c Listen to the dialogue again to check your answers. Then practise reading the dialogue aloud. Record your voice to compare your production of the target sound with the recording.

4 Stress and intonation



B81 a Stress

Listen and <u>underline</u> the stressed syllables. The first one in each column has been done as an example. Check your answers, then listen and repeat.

a <u>pin</u>	a <u>pen</u> cil	a paper <u>plate</u>
a pen	a postcard	a pepper pot
a pear	a picture	a plastic spider
some soap	a carpet	a piano
a pipe	a puppy 📑	an expensive present for Poppy
a spoon	an apple	

B82 b Intonation

Intonation usually goes down on the last strongly stressed word in a sentence. In a list, the intonation goes up with each item but down on the last item. Listen and repeat.

He bought a pen.

He bought a pen and a pencil.

He bought a pen and a pencil and a pin.



c Practise this game in a group of four or five. You must remember what the others have said and then add something to the list.

EXAMPLE A: Peter went to Paris and he bought a pipe.

B: Peter went to Paris and he bought a pipe and a picture.

C: Peter went to Paris and he bought a pipe, a picture and a piano.

5 Spelling

Look back over this unit at words with the target sound, and write what you noticed about how to spell the sound /p/.

UNIT 24 /b/ baby

- Le those people backpackers? ... They've got packs on their backs.
- But they aren't ... travelling. They've just been shopping and they're waiting for a bus or a cab.
- So does that mean they aren't backpackers? They're just ... er ... people with backpacks.
- Mm.

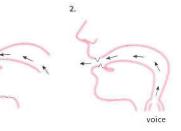


Target sound /b/

- a First practise the unvoiced sound /p/ (see page 81). Listen and repeat.
- b Use your voice to make the target sound /b/. Listen and repeat.
- some c Listen and repeat both sounds together. /p/ is unvoiced. /b/ is voiced.
- mad d Notice that sometimes /b/ is quieter because the air isn't released suddenly. Listen.

job jobs cab cabs verb verbs

It's a useful pin.



Minimal pairs



Sound 2 Sound 1

/p/ pin

/b/ bin

It's a useful bin.



pen

Pen, please!

Ben

Ben, please!



pear



Look at the yellow pear.

bear

Look at the yellow bear.



It's an old cap.

cab

It's an old cab.



What a lively pup!

pub

What a lively pub!



Do you like Poppy?

Bobby

Do you like Bobby?















MAID	ımal	nair	words
IVIIII	minai	ווטע	WULUS

- B84a a Listen and repeat-the words. Notice that the target sound is quieter in *cab* and *pub*.
- You will hear five words from each minimal pair. For each word, write *1* for /p/ (sound 1) or *2* for /b/ (sound 2).

EXAMPLE Pair 1: 2, 2, 1, 2,

Minimal pair sentences

- B85a C Listen to the minimal pair sentences.
- B85b d Listen to six of the sentences and write 1 for /p/ (sound 1) or 2 for /b/ (sound 2).

B85a e Sentence stress

Listen and <u>underline</u> the strongly stressed words in the minimal pair sentences (on page 85). Notice that when an important word has more than one syllable, like *yellow*, the sentence stress is only on the strong syllable.

EXAMPLE It's a useful bin.

r	B86	f	Tick the v	words a)	or b) that	t you hear in the sentences	s.
			1 a) pin		b) bin		

- 2 a) Poppy b) Bobby
- 3 a) pup ____ b) pub ____ 4 a) pig ___ b) big ____
- 5 a) pack b) back
- 6 a) peach b) beach

3 Dialogue

a First practise the target sound /b/ in words from the dialogue. Read the words aloud or visit the website to practise.

/b/ is LOUD before a vowel and fairly loud before 'l' and 'r'.

One-syllable words: big but been book birds blue black blouse

Two-syllable words: better busy cabbie Ruby brother buttons birthday (first syllable stressed)

Two-syllable words: about (second syllable stressed)

Three-syllable words: somebody beautiful Barbara butterflies terribly remember

/b/ is often quiet before a consonant or at the end of a word.

a cab Bob pub a proverb Bob's job.

Is it louder when the next word begins with a vowel?

the cab_over there the pub_on the corner the job_is interesting

b Listen to the dialogue, paying attention to the target sound. Notice that it is sometimes louder or quieter.

-acov Birthday

BOB: Hi. Barbara!

BARBARA: Hi, Bob. It's my birthday today.

BOB: Oh, yes! ... Your birthday! ... er ... Happy birthday, Barbara!

BARBARA: Thanks, Bob. Somebody gave me this blouse for my birthday.

BOB: What a beautiful blouse! It's got ... mm ... er ... blue butterflies on it.

BARBARA: And big black buttons.

BOB: Did ... er ... mm ... Ruby buy it for you?

BARBARA: Yes. And my brother gave me a book about birds.

BOB: I didn't remember your birthday, Barbara. I'm terribly sorry. I've been so busy with my new job. I left my old job. The one in the pub. Guess what? I'm driving a cab.

BARBARA: A cabbie! Congratulations! Don't worry about the birthday present, Bob. But, remember that proverb: 'Better late than never'.

- c Find five words in the dialogue where the sound /b/ is quieter.
- **d** Practise reading the dialogue aloud. Record your voice to compare your production of the target sound with the recording.

4 Word stress

888 a In compound nouns, the stress is on the first word. Listen and repeat.

1 a shelf a bookshelf 2 a brush a hairbrush a paintbrush 3 a card a postcard a birthday card 4 a ball a football a ping pong ball 5 a bag a handbag a shopping bag 6 a man a policeman a postman

b Talk about these pictures. Follow the example. Listen and respond.

EXAMPLE It's a bookshelf.



1 bag



2 ball




shelf

3 ball



4 bag



c Stop sounds

The sounds /p/, /b/, /t/, /d/, /k/, /g/ are 'stop sounds'. If they come at the end of a word, stop – don't add another sound. Match these compound words.

EXAMPLE shopkeeper (Remember to stress the first word.)

shop —	ball	book	mint
pet	keeper	bus	robe
hip	board	bath	shop
blood	shop	back	ball
black	pocket	base	stop
beach	bank	pepper	pack
		• • •	

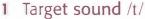
Now listen and check your answers.

5 Spelling

Look back over this unit at words with the target sound, and write what you noticed about how to spell the sound /b/.

UNIT 25 /t/ table

- Excuse me. Could you tell me the time, please?
- Yes. It's exactly twenty minutes to ten.
- Thank you.



your tongue behind your top teeth.
Then push air forward inside your mouth. **Then quickly move the tip of your tongue away from your teeth to release the air suddenly.** Don't use your voice. Listen and repeat: /t/.

b Notice that sometimes /t/ is quieter
because the air isn't released suddenly. Listen.
what forget doesn't breakfast minute minutes it's exactly

Omit from ** to ** above to make this quieter sound.





2 Sound /t/

/t/ **too**

You too?



sent

You sent the emails?



cart

Is hers the red cart?



write

Can he write well?



train

Does this train smell?



trunk

Is there a trunk here?



- B92a a In the words on page 89, notice that the target sound is quieter in the words sent, cart and write. Listen and repeat the words.
- B92b b Listen to the sentences.

892b c Sentence stress

Listen to the *Yes/No* questions again and repeat. Notice how the voice begins to go up on the most important word for the speaker's meaning. This word is spoken with a very strong stress.

You too? You sent the emails? Is hers the red cart? Can be write well? Does this train smell? Is there a trank here?

3 Dialogue

9-



a First practise the target sound /t/ in words from the dialogue. Read the words aloud or visit the website to practise.

/t/ is LOUD before a vowel.

One-syllable words: two to top ten tell tins Thai time

Two-syllable words: counter upstairs

Three-syllable words: customer telephone tomatoes

Four/five-syllable words: photographer cafeteria

Notice how two /t/ sounds join together.

I want_to take the lift_to the top. The telephone is next_to the cafeteria. /t/ is often quiet at the end of a word.

hat coat skirt shirt first want what get got right cricket bat opposite supermarket

What happens if the next word begins with a vowel?

I want a hat and a coat and a skirt and a ...

Practise a quiet /t/ here before a consonant.

hats coats skirts shirts eighth what's restaurants cricket bats

Sometimes there will be loud and quiet /t/ in the same word. Decide if these are loud (L) or quiet (Q).

EXAMPLE assistant (LQ)

travel agent () twenty-two () tonight () student () important () department store () tomatoes () toilet

Now look at the words in the box below and decide whether the target sound is loud (L) or quiet (Q).

EXAMPLE to (L), skirts (Q)

```
to ( ) skirts ( ) basement ( ) telephone ( ) cricket bat ( )
exactly() cafeteria() tomatoes() fruit() tell() top()
Thai() time() next()
```

Check your answers in the key before doing the next exercise.

b Read the dialogue below and guess the missing words with the sound /t/. Number 1 and a) have been done as examples. 1–7 have a louder /t/; a–g have a quieter /t/. Check your answers by looking in the box of words on page 90, and then by listening to the dialogue.

CUSTOMER 1:	l want 1 <u>to</u> buy a skirt.
ASSISTANT:	a) <u>Skirts</u> are upstairs on the next floor.
CUSTOMER 2:	Where can I get some 2 food?
ASSISTANT:	The cafeteria is on the first floor.
CUSTOMER 3:	Where's the b) juice, please.
ASSISTANT:	The c) counter on your left.
CUSTOMER 4:	Tins of 3
ASSISTANT:	Try the supermarket in the d)
CUSTOMER 5:	Could you 4 me where the erm travel agent's is?
ASSISTANT:	Yes, It's right next to the e) on the third floor.
CUSTOMER 6:	I want to buy a f) How do I get to the the um sports equipment?
ASSISTANT:	Take the lift to the sports department. It's on the 5 floor.
CUSTOMER 7:	Where's the 6, please?
ASSISTANT:	It's on the next floor opposite the photographer's.
CUSTOMER 8:	What's the 7 , please?
ASSISTANT:	It's g) twenty-two minutes to ten.

c Practise reading the dialogue aloud. Record your voice to compare your production of the target sound with the recording.

Intonation in questions: new information/old information

a Read the information and listen to the examples on the recording.

In Yes/No questions, intonation usually begins to go up on the most important word for the speaker's meaning.

EXAMPLE Could you <u>tell</u> me the <u>time</u>, please?

In WH questions, intonation usually begins to go down on the most important word for the speaker's meaning.

EXAMPLES What's the time, please?

How do I get to the sports equipment? Where's the toilet, please?

Notice that intonation in *WH* questions can change when we are talking about old information. The first time we ask somebody's name, we ask: *What's your name?* This is new information. But if we then forget the name and ask again, we ask: *What's your name?* because we are asking about old information that has already been given. Intonation goes up to show that this is something we have already shared.

- b Listen to customers at the information desk in a department store. Some of them are asking for new information. Some of them want to check old information they have already received just now or in the past.
 - 1 Where's the **fruit** juice? (asking for new information)
 - 2 Where's the fruit juice? (checking old information)
 - 3 What's on the next floor? (asking for new information)
 - 4 <u>How</u> do I get to the <u>res</u>taurant? (asking for new information)
 - 5 How do I get to the <u>res</u>taurant? (checking old information)
 - 6 Which floor are computers on? (checking old information)
- C Listen to more customers at the information desk and decide if they are asking for new information or checking old information. Numbers 1 and 2 have been done as examples.

1 <u>new</u>	2 <u></u>	3	4
5	6	7	8 8

d Role play

Practise with a group of 4–5 people. Take turns to be the assistant at the information desk in a department store. The others ask questions. You can sometimes choose to check the information (either straightaway or later) by asking the same question again with a different intonation.

First practise the word stress in these words you may use.

restaurant telephone travel agent's supermarket sports department toilet cafeteria photographer's fruit juice computers notebooks printers photocopiers cricket bats football boots hot water bottles blankets heaters

5 Spelling

Look back over this unit at words with the target sound, and write what you noticed about how to spell the sound /t/.

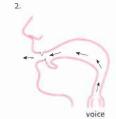
UNIT 26 /d/ door

- Iva you want to go out to a restaurant for anner tonight?
- No. It's too cold and dark. And I'm too tired. It rather stay at home and read a good book.



Target sound /d/

- a First practise the sound /t/ (see page 89). Listen and repeat.
- b Use your voice to make the target sound /d/. Listen and repeat.
- c Listen and repeat both sounds together. /t/ is unvoiced. /d/ is voiced.
- d Notice that sometimes /d/ is quieter because the air isn't released suddenly. Listen. good food goodbye friend child bird



Minimal pairs



Sound 2 Sound 1 d//t/

do too You do? You too?

send

You sent the emails? You send the emails?



card

Is the red card hers?



ride write

Can he write well? Can he ride well?



train

Does this train smell? Does this drain smell?



Is there a trunk outside?

Is the red cart hers?

drunk

drain

Is there a drunk outside?





94	UNIT	26	///	door
	OITH	20	(1)	UUUL

•						1									- 1	
п	١л	ı	n	ĸ	ma	ш	n	2	11	٠,	А		$\overline{}$	r	7	C
ľ	٧I	п	ы	ı	mal		v	а	ш	3	м	w	u	ш	u	. 3

a Listen and repeat the words. Notice that the target sound is quieter in the words *send*, *card*, *ride*.

You will hear five words from each minimal pair. For each word, write *I* for /t/ (sound 1) or *2* for /d/ (sound 2).

EXAMPLE Pair 1: 2, 1, 2, 1, 2

Minimal pair sentences

C4a c Listen to the minimal pair sentences.

C4b d Listen to six of the sentences and write 1 for /t/ (sound 1) or 2 for /d/ (sound 2)

C4a e Sentence stress

Listen to the minimal pair sentences again and <u>underline</u> the sentence stress (on page 93).

EXAMPLE You send the emails?

7	C5	f	Tick the words a) or b) that you hear in the sentences
			_

l a) writing	b) riding	
2 a) cart	b) card	

3 a) bat —	b) bad	
4 a) sent	b) send	

,	-,	_
5 a) sight	b) side	

6 a) try b) dry

3 Dialogue

a First practise the target sound /d/ in some words from the dialogue. Read the words aloud or visit the website to practise.

/d/ is LOUD before a vowel.



/d/ is often quiet at the end of a word or before a consonant.
stayed repaired It rained. bad cold They played cards.
What happens when /d/ at the end of a word is followed by a vowel?
They stayed_at home. They repaired_it today. It rained_all day.
I had_a bad cold. They played_a game of cards.

Practise these words with a louder /d/ at the beginning and a quieter /d/ at the end.

did decide decided damaged David Donald

Look at the words in the box below and decide whether the sound /d/ is loud (L) or quiet (Q).

EXAMPLE bad (Q) Daisy (L)

nobody() darling() bad()	cards () Daisy ()
date() played() dancing()	listened () don't ()
phoned() tried() today()	rained ()

Check your answers in the key before doing the next exercise.

b Read the dialogue below and guess the missing words with the sound /d/. 1–7 have a louder /d/. a–g have a quieter /d/. Number 1 and a) have been done as examples. Check your answers by looking in the box of words above, and then by listening to the dialogue.

are aged telephone line

DAISY:	Hello. This is 22882228.
DAVID:	Hello, 1 <i>Daisy</i> . This is David.
DAISY:	Oh, hi, 2
DAVID:	What did you do yesterday, Daisy? You forgot our 3, didn't you?
DAISY:	Well, it a) rained all day, David and I had a b) cold, so I er decided to stay at home.
DAVID:	Did you? I c) twenty times and 4 answered.
DAISY:	Oh, the telephone line was damaged. They repaired it 5
DAVID:	Well Daisy!!
DAISY:	What, David?
DAVID:	Oh! 6 worry about it! What did er Donald do yesterday? Did he and Diane go 7?
DAISY:	No, they didn't yesterday. They just stayed at home and d)e)
DAVID:	And what did you do? Did you play cards too?
DAISY:	No Jordan and I f) to the radio and er studied. What did you do yesterday, David?
DAVID:	I've just told you, Daisy I g) to phone you twenty times!

4 Verbs ending in ed

Verbs ending in ed are pronounced:

/d/ after a vowel or /t/ after an unvoiced voiced consonant consonant

/ɪd/ after the sound /t/ or /d/

C7 a Listen and repeat.

played brushed waited cleaned laughed painted pushed snowed shouted closed watched wanted danced filled landed walked departed stayed



CB b ed endings: /d/, /t/, /ɪd/

Talk about these pictures. Work with a partner or listen to the recording. Follow the example.

EXAMPLE stayed awake/snored

A: He stayed awake, didn't he? B: No, he didn't. He snored.



combed his hair brushed it



closed a door opened it



departed at noon landed



cried a lot laughed a lot



walked away waited a long time



whispered it shouted it



painted a room cleaned it



washed the TV watched it



danced all night played cards



emptied his glasfilled it



pulled his car pushed it



rained all day

5 Spelling

Look back over this unit at words with the target sound, and write what you noticed about how to spell the sound /d/.

UNIT 27 /k/ key

have a couple more of your caramel cookies,

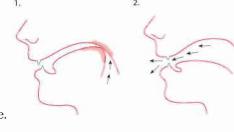
arse you can. ... And some of my chocolate cake?

anks. I like cake. But I'm allergic to chocolate.



Target sound /k/

a To make the target sound /k/
first touch the back of the roof
of your mouth with the back
of your tongue. Then push air
forward behind your tongue.
**Then quickly move your
tongue away to release the air
suddenly.** Don't use your voice.
Listen and repeat: /k/.



b Notice that sometimes /k/ is quieter because the air isn't released suddenly. Listen.

make music look book like likes

Omit from ** to ** above to make this quieter sound.

Sound /k/

/k/

coat

It's a hairy coat.

curl

He's got a lovely curl.

class

It's a brilliant class.

back

She's got a strong back.

crowing It's crowing.



In the words on page 97, notice that the target sound is quieter in the word *back*. Listen and repeat the words.

C10b b Listen to the sentences.

Cloa c Sentence stress

First try to guess some of the answers to these questions about the sentences:

Are they all questions or statements?

Does the intonation go up or down?

Which sentences have an adjective + noun?

Which is the most important word for the speaker's meaning?

Then listen to the sentences again and <u>underline</u> the sentence stress (on page 97).

EXAMPLE It's a hairy coat.

Cloa d Listen and repeat the sentences.

3 Dialogue



a First practise the target sound /k/ in words from the dialogue, plus some others. Read the words aloud or visit the website to practise.

/k/ is LOUD before a vowel.

Kate cup sky school course coffee cuckoo Karen OK American excuse me

/k/ is also guite **LOUD** before 'l' and 'r'.

cream cry crowd Christmas across class clean clear climb include

/k/ is often quiet at the end of a word.

look walk ask quick black book work milk Mrs Clark plastic electric

What happens when the next word begins with a vowel? Do the two words join together? Is the /k/ louder or quieter?

look look_up walk walk_along ask ask_anybody work work_out

book book out Mrs Clark Is Mrs Clark in?

Notice what happens when a quiet /k/ at the end of a word is followed by a louder /k/ at the beginning of the next word. Make the two sounds different. There can be a slight pause between the two sounds.

blackblack cupquickquick questionelectricelectric clockplasticplastic containerlikelike cookingbookbook case

speak speak clearly walk walk quickly

/k/ is quieter before most consonants (except 'l' and 'r'). Choose the correct heading from this box for each list of consonant clusters (1–5) below.

/kt/	/kl/ /kw/	/kr/ /ks/		
1	_ 2	_ 3	4	5
next	picked	quiet	clock	cricket
exciting	walked	Kwok	class	cream
expensive	e worked	question	clever	scream
excuse m	e asked	quality	quickly	microwave
forks	electric	quite	chocolate	incredible

In which two lists 1–5 does /k/ sound louder?

Practise saying the clusters.

Look at the words in the box below and decide whether the target sound is loud (L) or quiet (Q).

EXAMPLE like (Q) coffee (L)

milk ()	cuckoo (/) like () next () Kate ()
fork()	make () American () carved () call ()
coffee () plastic () course () cream ()

Check your answers in the key before doing the next exercise.

b Read the dialogue below and fill the gaps with the correct words from the box above. 1–8 have a louder /k/. a–f have a quieter /k/. Numbers 1 and a) have been done as examples. Check your answers by listening to the dialogue.

tuckoo clock



KAREN COOK:	Would you a) <u>like</u> some cream in your 1_ <u>coffee</u> , Mrs Clark?
KATE CLARK:	2 me Kate, Karen.
KAREN COOK:	OK Cream, 3?
KATE CLARK:	No thanks, Karen. But I'd like a little ${\bf b})$ Thanks.
KAREN COOK:	Would you like some little 4 cakes Kate?
KATE CLARK:	Thank you. Did you c) them?
KAREN COOK:	Yes. Take two. Here's a cake d), and here's a
KATE CLARK:	Excuse me, Karen. But what's that e) to your bookshelf? Is it a clock?
KAREN COOK:	It's an electric cuckoo clock. It's 5
VATE CLADY	le it n

KAREN COOK: Oh no, Kate. It's a hand 6_____ wooden clock. It was very

expensive.

KATE CLARK: Well, it's exactly six o'clock now, and it's very quiet. Doesn't it sa

'cuckoo'?

KAREN COOK: Of 7______ it does, Kate ... Look!

CLOCK: Cuckoo! Cuckoo! Cuckoo! Cuckoo! 8

KATE CLARK: Fantastic! How exciting! What a clever clock!

c Practise reading the dialogue aloud. Record your voice to compare your production of the target sound with the recording.

4 Sentence stress patterns

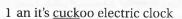
C12 a Listen and repeat.

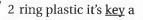
(adjective + noun) (adjective + compound noun)

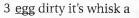
1 a <u>clean shelf</u> a clean <u>book</u>shelf
2 a <u>clean whisk</u> a clean <u>egg</u> whisk
3 a <u>black cup</u> a black <u>coff</u>ee cup
4 a <u>plastic ring</u> a plastic <u>key</u> ring
5 a <u>dirty bottle</u> a dirty <u>cola</u> bottle

6 an electric cteck an electric cuckoo clock
7 an expensive cake an expensive chocolate cake

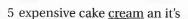
b Unjumble these sentences.







4 it's bottle dirty a cola



6 it's car comfortable coat a

7 book black a it's address







Look back over this unit at words with the target sound, and write what you noticed about how to spell the sound /k/.

UNIT 28 /g/ girl

you get me some groceries when you go out?

• *** exactly - nutmeg? gherkins? yoghurt?

enerse not! Get me some bagels if they've got any ...

... sugar, eggs, garlic ... and ... mm ... figs and if they're any good.





Target sound /q/

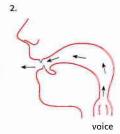
a First practise the sound /k/ (see page 97). This is an unvoiced sound. Listen and repeat.

Use your voice to make the target sound /g/. Listen and repeat.

C Listen and repeat both sounds together. /k/ is unvoiced. /g/ is voiced.

Notice that sometimes /g/ is quieter because the air isn't released suddenly. Listen.

big bag fig figs egg eggs example nutmeg



Minimal pairs 🏺

Sound 1

Sound 2 /q/

/k/

goat

It's a hairy coat.

It's a hairy goat.



curl

coat

girl

He's got a lovely curl. He's got a lovely girl.



class

glass It's a brilliant class. It's a brilliant glass.



She's got a strong bag. She's got a strong back.

back bag



crow

grow

It's crowing.

It's growing.











Mın	ımal	pair v	words

- Listen and repeat the words. Notice that the target sound is quieter in the word *bag*.
- You will hear five words from each minimal pair. For each word, write *I* for /k/ (sound 1) or *2* for /g/ (sound 2).

EXAMPLE Pair 1: 1, 2, 1, 1, 2

Minimal pair sentences

- C15a C Listen to the minimal pair sentences.
- CISE d Listen to five of the sentences and write 1 for /k/ (sound 1) or 2 for /g/ (sound 2).
 - C15a e Sentence stress

In spoken English sentences, the most important words for the speaker's meaning are strongly stressed. Strongly stressed words are LOUDer and s l o w er. Weakly stressed words are quieter and quicker. This gives English its rhythm.

Listen to the minimal pair sentences again and <u>underline</u> the strongly stressed words (on page 101).

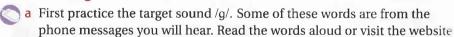
EXAMPLE He's got a lovely girl.

C16 f Tick the words a) or b) that you hear in th	he sentences
---	--------------

1 a) cold	b) gold	
2 a) back	b) bag	

- 3 a) clock b) clog
- 4 a) curl b) girl
- 5 a) frock b) frog
- 6 a) clue b) glue

3 Phone messages



to practise.

/g/ is LOUD before a vowel and quite loud before /l/ and /r/.

groups of girls giggling and gossiping together

taking great photographs of a guy in the garden cutting the grass

Maggie isn't in Glasgow. Guess again.

She's gone to Portugal and Greece until August.

/g/ is often quieter at the end of a word or before a consonant.

This is an example.

Another example is fog. Also smog.

rugs mugs hugs rugby

a jog with a big dog big dogs a big pig big pigs

a frog frog's eggs frog's legs Craig Craig's big bag Craig has jetlag. What happens when the next word begins with a vowel? Is /q/ LOUDer or quieter? big dog There's a big old dog in the garden. fog smog Fog and smog are what we've got. Read the dialogue_aloud. dialogue Greg and Craig and Maggie. Greg Craig Notice how two /g/ sounds join together. It's a big garden. He's a big guy. Has the fog gone? k/ and /g/ Quickly scan all the words in the box below and underline all those with the sound /k/. computer Maggie postcard Glasgow beginning games weekend Portugal Greece grass catch guess cut camp August girls gossip couple Carol garden Craig Check your answers before going on to 3b. b Close your book and listen to Craig and Maggie's phone messages on their answering machine, paying attention to the target sound. Then complete the sentences below. Each missing word has the sound /k/ or g/, and is in the box above. Number 1 has been done as an example. and Maggie's answering machine 1 Greg and Carol want to stay for a <u>couple</u> of days at <u>Craig</u> and Maggie 's house in Glasgow . 2 They're coming to _____ at the ____ of ____ . 3 _____ is always giggling. She wants to ____ up on all the . 4 The last time they got together, Greg and Craig played _____ _____ while the two ____ went shopping. 5 Carol says, 'I _____ you've gone away for the _____ .' 6 Craig and Maggie sent a _____ from _____, but they're going to go to Greece. 7 While Craig and Maggie are in ______, Greg and Carol are going to _____ in their _____. 8 Greg says they'll be very grateful and they'll _____ the ____. Listen to the complete sentences from 3b and check your answers. Then

practise reading the sentences aloud. Record your voice to compare

your production of the sounds /k/ and /g/ with the recording.

4 Consonant clusters

Choose the correct heading from this box for each list of consonant clusters (1–3) below.

/gl /gz/	/gr/	
1	2	3
exam	English	angry
eggs	glove	hungry
executive	glasses	grammar
earplugs	glamorous	grapefruit
hugs	singly	grateful
exactly	global	congratulations

Use your dictionary to check the word stress and meaning of any words you don't know.

Now listen to the recording of the clusters. Do you think the /g/ is quieter in any of the lists above?

5 Spelling

Look back over this unit at words with the target sound, and write what you noticed about how to spell the sound /g/.

UNIT 29 REVIEW

game: Pick up pairs

-57

Photocopy and cut out cards from all minimal pairs in Units 24, 26 and 28. Shuffle the cards and deal them face down all over the table.

Turn over any two cards and read their sentences aloud. If they are minimal pairs (consonants), you keep them and you continue playing. If those two cards aren't minimal pairs, turn them face down again and the next person plays.

Collect as many minimal pairs as you can in a time limit, e.g. ten minutes.

You can use a dictionary if you wish, but you don't have to understand every word to do this test.

1 For each line (1, 2, 3, 4, 5), first listen to the whole line. Then circle the one word that is said twice. Note that meaning is not so important in this exercise. The purpose is to review the sounds by hearing them in contrast. Some of the words are rarely used in everyday English, and this is shown by an asterisk *.

	/p/	/b/	/t/	/d/	/k/	/g/
1	paw	bore	tore	door	core	gore*
2	pill	Bill	till	dill	kill	gill
3	pay	bay	Tay	day	Kay	gay
4	P	В	tea	Dee	key	ghee*
5	Pooh!	Boo!	two	do	coo	goo

/kl/

Score /5

2 Circle the words with the same vowel sound as 1–3.

1 tree 2 clock /tr/

> dress strong understand retry distrust entertain drunk entrance electric dreaming

enclosed glass class quite walked clothes microwave chocolate glamorous quickly

3 pram /pr/

black
appreciate
place plum
brother impressive
probably breakfast
present prawn

Score / 15

- 3 Pick the different one: /t/, /d/ or /ɪd/
 - Underline the ed ending that has a different pronunciation.

EXAMPLE telephoned rained answered walked

- 1 brushed washed emptied tossed
- 2 walked watched laughed filled
- 3 waited departed combed painted
- 4 pushed snowed cleaned filled
- 5 whispered played rained shouted

Score /5

- 4 Stress
 - <u>Underline</u> the stressed syllable in each item. (Score half a mark per item.)
 - telephone remember cafeteria photographer's a policeman a postcard a paper plate American somebody a green coffee cup Score 75

Total score /30

Additional review task using dialogues from Units 23-28

Unit	23	24	25	26	27	28
Target sound	/p/	/b/	/t/	/d/	/k/	/g/
	pen	baby	table	door	key	girl

From the above table, choose any target sounds that you had difficulty with.

- 1 Listen again to the dialogue in that unit, listening for the target sound.
- 2 Circle the target sound in any words in the dialogue.
- 3 Listen to the dialogue again and check your answers.
- 4 Check your answers in the key.
- 5 Listen to the dialogue again, listening for the target sound.
- 6 Read the dialogue aloud, and record your voice to compare your production of the target sound with the CD.

You can also use this review task as a quick self-test, by doing steps 2 and 4 only.

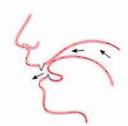
UNIT 30 /s/ sun

- creaming! What's upsetting you?
- my seter. She takes my books out of my
- and puts them somewhere else.
- tell her to stop it.
- ef course, that's the answer ... but it's
 - simple. She makes me so cross!
 - __d you speak to her?



Target sound /s/

To make the target sound /s/, touch your top teeth with the sides of your tongue. Put the tip of your tongue forward to nearly touch the roof of your mouth. Don't use your voice. Listen and repeat: /s/.



1 Sound /s/




Sue

/s/

That Sue was amazing.

I heard a bus.



piece

It's pronounced /siː/.

I want the big piece.

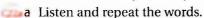


sip

price

bus

Sip it slowly. What's the price?



- b Listen to the sentences.
- c Sentence stress

The most important words for the speaker's meaning are strongly stressed. Guess which two words will be strongly stressed in each sentence above. Then listen to the sentences again and <u>underline</u> the sentence stress.

EXAMPLE I want the big piece.

d Listen and repeat the sentences.

3 Dialogue

a First practise the target sound /s/ in some of the words from the dialogue below. Read the words aloud or visit the website to practise.

sand a sum of money Saturday sailing possible seaside

/s/ in consonant clusters

let's that's it's six just sleep spend stay star Smith outside instead sweetie swimming sensible smallest skiing exciting expensive cheapskate*

* a person who only spends the smallest amount of money Notice how /s/ sounds join together.

let's stay Six Star let's sleep

23 b First just listen to the dialogue without looking at your book, paying particular attention to the target sound.

It's expensive

SAM: Let's go to the seaside on Saturday, sweetie.

SUE: Yes! Let's go sailing and water-skiing. That's exciting.

SAM: It's expensive, sweetie. Let's just sit in the sun and go swimming instead.

SUE: Let's stay in the Six Star Hotel and spend Sunday there too.

SAM: Be sensible, Sue. It's too expensive. Let's sleep outside instead.

SUE: Sleep on the sand? You never want to spend more than the smallest possible sum of money, Sam Smith – you're such a cheapskate!

c Practise reading the dialogue aloud. Record your voice to compare your production of the target sound with the recording.

4 /s/ in consonant clusters

24 a Use the prompts below to make sentences about Sam, Simon, Lucas, Sarah, Chris and Chrissie. Listen and respond, like the example.

EXAMPLE I hate hats. Response: Sam hates hats too.

	Sam	Simon	Lucas	Sarah	Chris	Chrissie
1 I hate hats.	1					
2 I like cats.		1				
3 I get headaches.						1
4 I drink milkshakes.			1			
5 I take good photographs.	1					
6 I eat chocolate biscuits.					1	
7 I laugh at jokes.				/		
8 I want some interesting books.						1

b Joining /s/ sounds

Find the correct ending to these sentences and practise joining the /s/s sounds as in the example.

EXAMPLE Chrisssspeaksssslowly.

1	Chris —	SSS	silently.
2	In winter let's	SSS	such good photographs.
3	Sam takes \	SSS	such a cheapskate?
4	Sarah laughs	SSS	speaks slowly.
5	In summer let's	SSS	ski in the snow.
6	Sue likes	SSS	sail into the sunset.
7	Lucas	SSS	some cats.
8	Is Chris	SSS	sends lots of text messages.

Listen to check and repeat.

c Read aloud. Practise the target sound in consonant clusters.

The smile of a snake

She speaks slowly, and eats special, expensive chocolates. As she steps upstairs, her long skirt sweeps over her silver slippers. She is small and smart and sweet-smelling. Her skin is like snow. 'You have stolen my heart!' I once said stupidly, and she smiled. But when she smiled, she smiled the smile of a snake.

Spelling

Look back over this unit at words with the target sound, and write what you noticed about how to spell the sound /s/.

UNIT 31 /z/ z00

- It looks so easy, doesn't it?
- It does. But it isn't.
- Look at those eyes. They're like ice.
- He always draws the bodies so well, doesn't he? Look at the arms ... the legs ... those hands.
- He's such an amazing artist.
- One of these days ... I'm going to buy one of his paintings.



Target sound /z/

- C264 a First practise the sound /s/ (see page 107). Listen and repeat.
- (26b b) Use your voice to make the target sound /z/. Listen and repeat.
- (26c c Listen and repeat both sounds together. /s/ is unvoiced. /z/ is voiced.



voice

Minimal pairs



Sound 1 18/

Sue

17/

ZOO

Sound 2

That zoo was amazing.



It's pronounced /siz/.

That Sue was amazing.

It's pronounced /zi:/.



ZID Sip it slowly. Zip it slowly.



bus I heard a bus. buzz I heard a buzz.



piece I want the big piece.

peas I want the big peas.



price

What's the price?

prize



What's the prize?

a pair words

- a Listen and repeat the words.
- b You will hear five words from each minimal pair. For each word, write *I* for /s/ (sound 1) or 2 for /z/ (sound 2).

EXAMPLE Pair 1: 2, 1, 1, 1, 2

pair sentences

- c Listen to the minimal pair sentences.
 - d Listen to six of the sentences and write 1 for /s/ (sound 1) or 2 for /z/ (sound 2).
 - e Sentence stress

Look at this pattern of strong and weak stresses in the first set of minimal pair sentences.

That Sue was amazing. That zoo was amazing. oOooOo

Listen to the minimal pair sentences again while looking at the patterns and notice how the weak stresses are quicker and quieter.

	Pair 1: oOooOo	Pair 2: ooOO	Pair 3: OoOo
	Pair 4: oOoO	Pair 5: oooOO	Pair 6: OoO
-	Tick the words a) o	r b) that you hear in	the sentences.
	La) bus	h) huzz	

1 a) Dus	 D) Duzz	i
2 a) sip	b) zip	
3 a) price	b) prize	
4 a) pence	b) pens	
5 a) police	b) please	
6 a) Sackville	b) Zackville	

■ ⊇alogue

a First practise the target sound /z/ in words from the dialogue, plus others. Read the words aloud or visit the website to practise.

/s/ and /z/ sounds

The letter 's' is usually pronounced /s/ after an unvoiced sound, and /z/ after a voiced sound

	/s/ after an unvoiced sound	/z/ after a voiced sound
plurals	snakes sacks units artists zips	animals parcels arms legs
3rd person singular	makes thinks wants repeats	smells contains draws
's	what's it's think's	something's Susan's

UNIT 31 /z/ zoo

Joining /s/ and /z/ sounds

Notice that if the two sounds are different, we say the second one more strongly.

Yes, Zena. (s_z) This parcel contains six mice. (z_s) this sack (s does Susan (z s)

Say these words that have two /s/ or /z/ sounds. Which sounds are they?

EXAMPLE Mrs (/s//z/)

1 smells 6 surprising
2 parcels 7 Lazarus
3 something's 8 sounds
4 boxes 9 sacks
5 Susan 10 zoos

Listen to the dialogue, paying attention to the /s/ and /z/ sounds. Then practise reading the dialogue aloud. Record your voice to compare your production of those sounds with the recording.

Surprises in the post office

(Zena and Susan work at the post office. They are busy sorting parcels. It's Susan's first day.)

SUSAN: This parcel smells, Mrs Lazarus.

ZENA: Call me Zena, Susan.

SUSAN: Yes ... Zena ... Something's written on it. What does it say?

ZENA: It says: 'This parcel contains six mice'.

SUSAN: Aw! Isn't that awful, Zena! Poor animals!

ZENA: And listen, Susan! What's in this sack?

SUSAN: It's making a strange hissing noise.

SACK: (hisses) Sssssssssssssssss!

SUSAN: Zena! It's a sack of snakes!

ZENA: So it is! ... And what do you think's in this box, Susan?

SUSAN: It's making a buzzing sound.

BOX: (buzzes) Zzzzzzzzzzzzzz!

SUSAN: Those are bees!

ZENA: A parcel of mice ... and a sack of snakes ... and a box of bees. What a you think about this, Susan, on your first day in the parcels office? Isn:

surprising?

SUSAN: Amazing! This isn't a post office. It's a zoo.

sonant clusters

a z/ in consonant clusters

Use the prompts below to make sentences about Ms Mills, Mr Suzuki, Mrs Moses and Miss Jones. Listen and respond, like the example.

EXAMPLE I love dogs. Response: Mr Suzuki loves dogs too.

Ms Mills Mr Suzuki Mrs Moses Miss Jones

		1110 111110			
1	I love dogs.		1		
2	I climb mountains.	1			
3	I have six cousins.			1	
4	I listen to jazz records.				/
5	I read magazines.		1		
6	I always lose things.	1			
7	I buy expensive clothes.				/
8	I have loads of friends.		/		
9	I prepare horrible meals.	1			
10	I always remember bad dreams.			1	

(Note: The following titles are only used with a family name: Mr/mistə/ for men and Ms/miz/ for women. Mrs/misiz/ is also used for married women, and Miss/mis/ for unmarried women.)

b Consonant clusters: occupations, jobs, careers Match the sentence halves together.

EXAMPLE A horse trainer trains horses.

- 1 A horse trainer -2 An engineer
- 3 A renovator
- 4 A housekeeper
- 5 A gardener
- 6 A prize giver
- 7 A wage clerk 8 A rose grower
- 9 A garage designer
- 10 A fisherman
- 11 A politician
- 12 A dressmaker

- a grows only roses.
- b kisses babies.
- c fishes.
- d designs garages.
- e sews other clothes besides dresses.
- f trains horses.
- g trims hedges.
- h sometimes washes clothes.
- i gives prizes.
- i builds bridges.
- k modernises houses.
- l pays wages.

Check your answers in the key. Then read the answers aloud. Finally, cover the second half of the sentences and try to remember them, while still being careful with the clusters.

Spelling

Look back over this unit at words with the target sound, and write what you noticed about how to spell the sound /z/.

UNIT 32 $/\int$ shoe

- She shouldn't be wearing such a shabby skirt at work, should she?
- She certainly shouldn't.
- I do wish she wouldn't.
- Shall I tell her?
- ... um ... er ... I'm not sure if you should ...



1 Target sound / ſ/

- c32a a First practise the sound /s/ (see page 107). Listen and repeat.
- C32b b Then put the tip of your tongue back a little to make the unvoiced target sound /ʃ/. Listen and repeat.
- C32c C Listen and repeat both sounds together.
 Both are unvoiced: /s/ and /ʃ/.



2 Minimal pairs













C she

C is third. She is third.

Sue shoe

I like Sue's. I like shoes.

sip

Sip it carefully.

ship

Ship it carefully.

ass

Look at that ass.

ash

Look at that ash.

sew

He won't sew it.

show

He won't show it.

puss

'Puss!' he shouted.

push

'Push!' he shouted.













nımal	pair	words
	P	

- (33a a Listen and repeat the words.
- You will hear five words from each minimal pair. For each word, write 1 for $\frac{s}{s}$ (sound 1) or 2 for $\frac{s}{s}$ (sound 2).

EXAMPLE Pair 1: 1, 2, 1, 2, 1

Minimal pair sentences

- (34a c Listen to the minimal pair sentences.
- C34b d Listen to six of the sentences and write 1 for /s/ (sound 1) or 2 for /ʃ/ (sound 2).

C34a e Sentence stress

First try to guess which two words in each of the minimal pair sentences will be strongly stressed. Then listen, and mark where the intonation begins to go down on the most strongly stressed word (on page 114).

EXAMPLE Ship it carefully.

C35 f	Tick the wo	ords a) (or b) that yo	ou hear in the sentences
	1 a) Sue's		b) shoes	
	2 a) ass		b) ash	
	3 a) puss		b) push	
	4 a) sack		b) shack	

5 a) seats b) sheets b) shave 6 a) save

Dialogue

a First practise the target sound / ʃ/ in words from the dialogue. Read the words aloud or visit the website to practise.

show Mr Shaw sure shop shut shall shake sheets shirts shrunk Mrs Marsh push wish shouldn't English Swedish finished washes washing machine special demonstration

c₃₆ b First listen to the dialogue and notice that the intonation sometimes goes up. Then read the dialogue and write a-j against the numbers 1-4 in the box below. The first one has been done as an example.

1 <u>a</u>	(five <i>Yes/No</i> questions)
2	(one question tag where the speaker is not sure of the answer)
3	(three sentences which are a list of instructions about how to do something)
4	(one unfinished statement)

A special washing machine

MRS MARSH: (a) Does this shop sell washing machines?

MR SHAW: Yes. This is the latest washing machine.

MRS MARSH: (b) Is it Swedish?

MR SHAW: No, madam. It's English.

MRS MARSH: (c) Could you show me how it washes?

MR SHAW: (d) Shall I give you a demonstration? This one is our special

demonstration machine. It's so simple. (e) You take some sheets and shirts. (f) You put them in the machine. (g) You shut this doc

And you push this button.

MRS MARSH: (h) The machine shouldn't shake like that, should it?

MR SHAW: Washing machines always shake, madam ... Ah! It's finished now

MRS MARSH: (i) But the sheets have shrunk, and so have the shirts.

MR SHAW: (j) Do you wish to buy this machine, madam?

MRS MARSH: ... I'm not sure.

c First check your answers by listening to the dialogue again. Then check in the key.

Practise reading the dialogue aloud. Record your voice to compare your production of the intonation with the recording.

4 Joining /∫/ sounds

a /ʃ/ sounds are joined between words.

EXAMPLE English_sheep

Rewrite these phrases following the example in 1.

- 1 shops in England *English shops*
- 2 ships made in Denmark ____
- 3 sheep in Scotland _
- 4 shampoo from Sweden _____
- 5 champagne from France
- 6 sheets from Ireland
- 7 shirts made in Poland
- 8 shorts from Finland
- 9 sugar from Turkey
- 10 shoes made in Spain
- C37 b Listen and check your answers.
 - c Read the phrases aloud, joining the /ʃ/ sounds.

EXAMPLE English_shops

5 Spelling

Look back over this unit at words with the target sound, and write what you noticed about how to spell the sound f.

UNIT 33 /3/ television

- Dad, what rhymes with explosion?
- Erosion.
- What about conclusion?
- Confusion.
- And television?
- Decision ... revision ... precision ...
- Stop, Dad! That's enough! Thank you.
- My pleasure. Any time.



1 Target sound /3/

- C38a a First practise the sound /ʃ/ (see page 114).
 Listen and repeat.
- C38b b Use your voice to make the target sound /3/. Listen and repeat.
- C38c C Listen and repeat both sounds. /ʃ/ is unvoiced. /ʒ/ is voiced.



2 Sound /3/

/ʒ/ casual

Michelle has a job in a shop selling casual shoes.



massage

She also has a casual job doing sports massage



occasionally

She does sports massage occasionally, not every day.



collision

Yesterday Michelle saw a collision outside the shoe shop.



measure

She was measuring a shoe for a customer.



casualty

An ambulance took two injured people to casualty.



(Note: Two meanings of *casual* in the first two sentences: 1 *casual shoes* = relaxed style or fashion [opposite: formal]; 2 *casual job* = not regular work [opposite: permanent].)

- C39a a Listen and repeat the words.
- сзэь b Listen to the sentences.

C39a C Sentence stress

In spoken English, the most important words for the speaker are strongly stressed. So there is often more than one 'correct' way of stressing a sentence, as it depends on the speaker's meaning. Guess which words might be spoken with stronger stress in the sentences. Then listen to the sentences again and <u>underline</u> the sentence stress (on page 117).

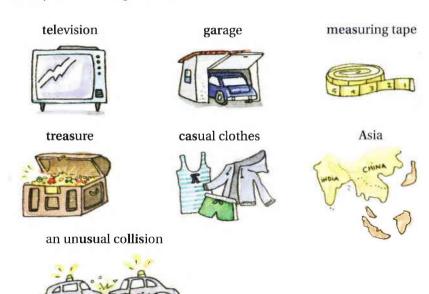
EXAMPLE Michelle has a job in a shop selling casual shoes.

C39a d Listen and repeat the sentences.

3 Television programmes

a First practise the sound /3/ in some of the words from this unit. Read the words aloud or visit the website to practise.

usually unusual pleasure



	*
C40 b Listen.	A
ion Programmes:	
el 5	

Television Programmes: Channel 5	Sharon	Shaun	Charlotte	Mrs Marsh
7.00 - Children's film: Treasure Island	1			
7.15 - News update: An Unusual Collision		1		
7.30 – Fashion show: Casual Clothes			1	
7.45 – Travel film: Crossing Asia				1
8.15 – Do-it-yourself show: <i>How to Measure</i> a New Garage	1			
8.30 – Variety show: It's a Pleasure		1		

c Make as many sentences as you can about who's watching what on TV tonight.

EXAMPLE At 8.30, Shaun's watching a variety show called *It's a Pleasure*.



d Practise with a partner. Talk about which of the television programmes above you would like to watch. Also ask each other about what shows you usually watch.

EXAMPLES What do you usually watch on Thursdays? Would you like to watch the fashion show Casual Clothes?

Intonation in thanks/responses

We usually say thank you and reply to thank you with intonation going down at the end. When somebody says 'Thank you' for doing something, we sometimes reply, 'It's a <u>pleasure</u>', or 'My <u>pleasure</u>.' Some other responses to thanks are: 'You're welcome', 'That's all right,' 'That's OK.'

C41 Practise ways of saying thank you and responses to thanks with intonation going down on the last strong stress. First listen and repeat the possible responses.

It's a pleasure. My pleasure. You're welcome.

That's all right. That's OK.

EXAMPLE A: Thank you for lending me your television.

B: It's a pleasure.

- 1 Thank you for mending my television.
- 2 Here's your measuring tape. Thank you so much.
- 3 I finished 'Treasure Island'. Thanks.
- 4 It was great to use your garage. Thanks a lot.
- 5 Thanks for the massage. It was great.

5 Spelling

Look back over this unit at words with the target sound, and write what you noticed about how to spell the sound /3/.

UNIT 34 $/t \int / \cosh p$

- Lovely little chapel for a church wedding bells ... chiming ...
- Do you think they're a good match?
- Good question. They're like chalk and cheese. She's a checkout chick; he's the chairman of a television channel. He's rich, charming ...
- But she is the national chess champion.
- Ah! ... mm ... a perfect match, I imagine.

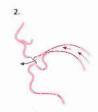
(Note: *They're like chalk and cheese* = idiom meaning they're very different.)

Target sound /t [/

C42a a First practise the sounds /t/ and /ʃ/ (see pages 89 and 114). Listen and repeat.

(42b b) To make the target sound /t ſ/, begin to make /t/. Then slowly move your tongue from the roof of your mouth. Do it again more quickly. Don't use your voice. Listen and repeat: /t ſ/.





2 Minimal pairs



Sound 1 /[/

ship

We like ships.

Sound 2 /t [/

chip

We like chips.

sheep

This is a sheep farm.

cheap

This is a cheap farm.

It's a sherry trifle.

sherry

cherry

It's a cherry trifle.

shop

I'll buy this shop.

chop

I'll buy this chop.

catch

I couldn't catch it.

cash I couldn't cash it.

watch

He's watching the television.





He's washing the television.







mal pair words

- Listen and repeat the words.
- You will hear five words from each minimal pair. For each word, write 1 for f (sound 1) or 2 for f (sound 2).

EXAMPLE Pair 1: 2, 2, 1, 2, 1

mal pair sentences

- Listen to the minimal pair sentences.
- Listen to six of the sentences and write 1 for /ʃ/ (sound 1) or 2 for /tʃ/ (sound 2).

e Sentence stress

First read the minimal pair sentences and guess which two words will be strongly stressed in each sentence. Notice which words are nouns, adjectives or main verbs. These are often important for the speaker's meaning, so they are often (but not always) the stressed words. Then listen to each sentence and underline the two strongly stressed words (on page 120).

EXAMPLE He's watching the television.

cus f	Tick the word	s a) or l	o) that you he	ear in the sentences.
	1 a) shop		b) chop	
	2 a) sherry		b) cherry	
	3 a) washing		b) watching	
	4 a) ships		b) chips	
	5 a) shin		b) chin	
	6 a) shoes		b) choose	

3 Dialogue

a First practise the target sound $t \int$ in words from the dialogue. Read the words aloud or visit the website to practise.

choose chops Charles much lunch Church butcher chicken children cheaper cheerful charming Cheshire chump chops

comb Sentence stress

Listen to the dialogue, paying attention to the target sound. Then read the dialogue and guess which words are strongly stressed in each sentence. The number in brackets tells you how many words will be strongly stressed by the speaker in that line. The first line has been done as an example. Then listen to the dialogue as many times as necessary before deciding on your answers.

At the butcher's shop


- (5) (Charles Cheshire is a very cheerful, charming butcher.)
- CHARLES: (2) Good morning, Mrs Church.
- MRS CHURCH: (5) Good morning, Charles, I'd like some chops for the children's lunch.
 - CHARLES: (2) Chump chops or shoulder chops, Mrs Church?
- MRS CHURCH: (4) I'll have four shoulder chops, and I want a small chicken.
 - CHARLES: (3) Would you like to choose a chicken, Mrs Church?
- MRS CHURCH: (2) Which one is cheaper?
 - CHARLES: (4) This one's the cheapest. It's a delicious chicken.
- MRS CHURCH: (8) How much is all that? I haven't got cash. Can I pay by credit card?
 - CHARLES: (2) Of course, Mrs Church.
- C46 C Check your answers by listening to the dialogue again. Then check in the key.
 - d Practise reading the dialogue aloud. Record your voice to compare your production of the target sound with the recording.

4 Intonation in a list

Listen to the recording of someone listing the ingredients in the recipe below. Notice how intonation keeps going up on each item of the list, but comes down at the end.

Recipe – Cheese-topped chops

Ingredients:



Practise reading this list aloud. Record your voice to compare your intonation with the recording.

b Instructions

Listen to someone giving instructions about how to make cheesetopped chops. Notice how intonation can keep going up when giving instructions about how to do something, but comes down at the end.

1 Pour a little soy sauce over the chops.



2 Chop the mushrooms, cheese and shallots.

3 Mix the mushrooms, cheese, shallots and chilli with a dash of soy sauce.

4 Grill the chops.



- 5 Spread the mixture over the chops.
- 6 Grill the chops and mixture for a few minutes.



7 Put the chops on a dish and decorate each chop with a cherry.



8 Serve the chops with fresh French salad and chips.



Practise reading these instructions aloud. Record your voice to compare your stress and intonation with the recording.

Spelling

Look back over this unit at words with the target sound, and write what you noticed about how to spell the sound $t \int$.

UNIT 35 /dʒ/ January

- Good morning. My name is Chas Jazz. I want to arrange to send an item of my luggage on to Japan.
- Just one moment, Mr Jazz ... (on phone) Hello. Could you hold on for just a moment, please?
- Just in case there's any damage to this baggage, the Jumbo etset Company in Jamestown has ...
- I'm sorry Mr Jazz, but this is not the Jumbo etset Company. Their office is just round the corner.



1 Target sound /d3/

- a First practise the sound /t ʃ/ (see page 120). Listen and repeat.
- C496 b Use your voice to make the target sound /d3/. Listen and repeat.
- C49¢ C Listen and repeat both sounds together. /tʃ/ is unvoiced. /dʒ/ is voiced.



Minimal pairs



Sound 1

/t f/ d_{3} cheap jeep

It's a cheap type of car. It's a jeep type of car.





Are you choking?

ioke

Are you joking?

Sound 2



riches

A land full of riches.

ridges

A land full of ridges.

1,



cherries

Do you like cherries?

Jerry's

Do you like Jerry's?



larch

I want a larch tree.

large

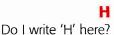
I want a large tree.



age

Do I write age here?







and pair words

- Listen and repeat the words.
- You will hear five words from each minimal pair. For each word, write 1 for t / (sound 1) or 2 for d / (sound 2).

EXAMPLE Pair 1: 2, 2, 1, 2, 1

mal pair sentences

- Listen to the minimal pair sentences.
- Listen to six of the sentences and write 1 for /t [/ (sound 1) or 2 for /dʒ/ (sound 2).

e Sentence stress

First imagine how the minimal pair sentences will be spoken if the pair word is the most important word for the speaker's meaning. <u>Underline</u> this word (on page 124). Then listen to the sentences again and mark if the voice begins to go up or down on this word.

EXAMPLE It's a cheap type of car.

f Tick the words a) or b) that	you hear in the sentences.
--------------------------------	----------------------------

1 a) choke	b) joke	
2 a) larch	b) large	
3 a) cheap	b) jeep	
4 a) chain	b) Jane	
5 a) chilly	b) Jilly	
6 a) cheered	b) jeered	

∃ ∃alogue

a First practise the target sound /dʒ/ in words from the dialogue. Read the words aloud or visit the website to practise.

jeep jail John just George edge Jerry larger injured dangerous agency travel agency jokes bridge village damaged manager passenger January dangerously



c53 b Read the dialogue below and fill the gaps (1–8) with the correct words from the box below. Then listen and check your answers.

jokes	bridge	village	damaged		
manager	passenger	Jan uary	dangerously		

A dangerous bridge

JERRY:	Just outside this 1 there's a very dangerous bridge.			
JOHN:	Yes. Charles told me two jeeps crashed on it in 2 What happened?			
JERRY:	Well, George Churchill was the driver of the larger jeep, and he was driving very 3			
JOHN:	George Churchill? Do I know George Churchill?			
JERRY:	Yes. That ginger-haired chap. He's the 4 of the travel agency in Chester.			
JOHN:	Oh, yes. I remember George. He's always telling jokes. Well, was anybody injured?			
JERRY:	Oh, yes. The other jeep went over the edge of the 5, and two children and another 6 were badly injured.			
JOHN:	Oh dear! Were both the jeeps 7?			
JERRY:	Oh, yes.			
JOHN:	And what happened to George?			
JERRY:	George? He's telling 8 in jail now, I suppose!			

c Practise reading the dialogue aloud. Record your voice to compare your production of the target sound with the recording.

4 t / t / and / d / sounds

C54 a Joining sounds

Notice that when two sounds $/t \int / \text{ or } / \text{d} 3 / \text{ come together}$, we usually say both sounds.

EXAMPLE large (/d3/ /t ʃ/) cherries

Listen and repeat.


orange juice large cherries village jail which job rich child teach German which chair college chess

How much cheese watch chain large gentleman

huge jumbo jet

b Crossword

Every answer has the sound $t \int \sigma / d3$.



Clues

Across:

- 1 Some people get married in a
- 2 We eat bread, butter and
- 3 We buy jam in a
- 4 You'll get fat if you eat too mucholate.
- 5 A game for two people.
- 6 You can see in the dark with ach.
- 7 This isn't a difficult puzzle.

Down:

- 1 A young hen is a
- 2 This book belongs to Jock. It's'. book.
- 3 The dangerous bridge is outside the village.
- 4 HRCAE are the letters of this word. It means to arrive.
- 5 Tell me a j.....e.
- 6 George's jeep was than the other jeep.

5 Spelling

Look back over this unit at words with the target sound, and write what you noticed about how to spell the sound /d3/.

UNIT 36 REVIEW

Card game: Pick up unvoiced consonants: /p/, /t/, /k/, $/\int/$, $/t\int/$

8

Photocopy and cut out cards from minimal pairs in Units 32, 34, 35 and add the cards from Units 24, 26 and 28.

Shuffle the cards and deal them face down all over the table.

Turn over any two cards and read their sentences aloud. If they both have any unvoiced consonants in the pair words, you keep them and you continue playing.

If they don't, turn them both face down again and the next person plays. Collect as many cards as you can in a time limit, e.g. ten minutes.

TEST

You can use a dictionary if you wish, but you don't have to understand every word to do this test.

C55 1 For each line (1, 2, 3, 4, 5), first listen to the whole line, then circle the one word (or part of a word) that is said twice. Note that meaning is not important in this exercise. The purpose is to review the sounds by hearing them in contrast. One word is rarely used in everyday English, and this is marked by an asterisk *. Incomplete words have the rest of the word written in brackets, e.g. *chea(p)*.

zoo (e)xam	shoe	++:	chew	Jew(ish)
(e)vam				,- , ,
(C)Adili	sham		cham(pion)	jam
zo(ne)	show		cho(sen)	Joe
Z	she	-	chea(p)	Gee!
zap	chap(ero	ne)*-	chap	Jap(anese)
	zap	27:	1 ()	

Score /5

2 Circle the words with the same consonant cluster as 1-3.

1 insect 2 orange /ns/ answer televisions chance instructions designs ancestors pens inside

pins

John's

range sponge lunch stranger much ringer French exchange bingo lounge

	3 optician	100	
	/ʃn/		
6			
Score	intonation electrician lesson illusion expansion	f te	Russian donesian ashion levision fasten
Underlin EXAMPL 1 loves 2 wants 3 bicycle 4 Laura's 5 books Score Intonation Read this	es watches matches boxes S William's Luke's Dad's oils bugs lessons 5 n S conversation and guess the intonation. Th		n and draw
	on arrows in the boxes for each item 1–10. 6 of these) (draw 3 of these) (draw 1	of thes	e)
	Would you like some <u>coff</u> ee?	or thes	1
	I'd actually like some hot <u>choc</u> olate		2
CHARLES:			3
	You know how to make that, <u>don't</u> you?		4
	You just heat up the milk, put the chocolate in t	he cup	5
	And then pour the hot milk over it.		6
SUSAN:	And add some of these <u>marsh</u> mallows I brough	t.	7
	Would <u>you</u> like some hot chocolate?		8
CHARLES:	With a few extra marshmallows?		9
SUSAN:	Mmmm!		10
Score	/5		
Total sco	re /30		



Additional review task using dialogues from Units 30-35

Unit	30	31	32	33	34	35
Target sound	/s/	/z/	/ ʃ /	/3/	/t ∫ /	/d3/
	sun	Z00	shoe	televis	ion chip	Januar

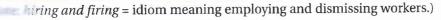
From the above table, choose any target sounds that you had difficulty with

- 1 Listen again to the dialogue in that unit, listening for the target sound.
- 2 Circle the target sound in any words in the dialogue.
- 3 Listen to the dialogue again and check your answers.
- 4 Check your answers in the key.
- 5 Listen to the dialogue again, listening for the target sound.
- 6 Practise reading the dialogue aloud, and record your voice to compare your production of the target sound with the CD.

You can also use this review task as a quick self-test, by doing steps 2 and 4 only.

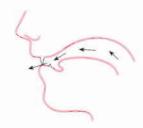
UNIT 37 /f/ fan

- = of, Ms Fox.
- the only four. We finish at five, Mr Foot.
- had enough of this office for one day.
 - much hiring and firing. I'm off.
- just put those files on the floor, Mr Foot.
 - ime carefully. And don't forget the flowers for
 - ar wife.





To make the target sound /f/, touch your top teeth with your bottom lip. Blow out air between your lip and your teeth. Don't use your voice. Listen and repeat: /f/.



Minimal pairs A

Sound 1

It's a sharp pin

/f/

fin

It's a sharp fin.

Sound 2





peel

/p/

pin

Peel this orange.

feel

Feel this orange.





pork

There's no pork here.

fork

There's no fork here.





pull

The sign said 'Pull'.

full

The sign said 'Full'.





snip

Snip these flowers.

sniff

Sniff these flowers.





palm

He showed me his palm.

farm

He showed me his farm.



Minimal pair words

C58a a Listen and repeat the words.

c58b b You will hear five words from each minimal pair. For each word, write 1 for /p/ (sound 1) or 2 for /f/ (sound 2).

EXAMPLE Pair 1: 2, 1, 2, 1, 2

Minimal pair sentences

C59a C Listen to the minimal pair sentences.

C59b d Listen to six of the sentences and write 1 for /p/ (sound 1) or 2 for /f/ (sound 2).

C59a e Sentence stress

Listen to the minimal pair sentences again and <u>underline</u> the strongly stressed words (on page 131).

EXAMPLE He showed me his palm.

Minimal pairs B

Sound 1 Sound 2

/h/ /f/

hold fold

Hold this paper. Fold this paper.



Llike heat on the back. Llike feet on the back.

hill fill

That sign said 'Hill'. That sign said 'Fill'.

heel feel

This heel's different. This feels different.

honey funny

This is honey. This is funny.

hole foal

It's got a little hole. It's got a little foal.

Minimal pair words

a Listen and repeat the words.

Good b You will hear five words from each minimal pair. For each word, write I for /h/ (sound 1) or 2 for /f/ (sound 2).

EXAMPLE Pair 1: 1, 1, 1, 2, 2

Minimal pair sentences

C61a C Listen to the minimal pair sentences.

(sound 2).	of the sentences and write 1 for /h/ (sound 1) or 2 for /t/
	ess minimal pair sentences again and <u>underline</u> the strongly ds (on page 132).
EXAMPLE F	old this paper.
f Tick the word	ds a), b) or c) that you hear in the sentences.
l a) pin	b) fin
2 a) peel	b) feel
3 a) snipping	
4 a) heel	b) feel
5 a) harm	b) farm
6 a) pole	b) hole c) foal
Dalogue	
polite going up. a Practise these intonation go	quests can be down at the end but it usually sounds more e six requests from the dialogue with the bing up. Read the sentences aloud or visit the website to
practise.	
1 Please phon	e my office after five <u>days</u> , Mrs <u>Phillips</u> .
2 Please give	a friendly <u>laugh</u> .
3 Please use t	his felt-tipped <u>pen</u> , Mrs <u>Phill</u> ips.
4 Please look	er soft and <u>beau</u> tiful.
5 Please sit or	this <u>so</u> fa.
6 Please fill in	this <u>form</u> .
read the dialo The first gap	the dialogue, paying attention to the target sound. Then ogue and fill the gaps (a–f) with the requests (1–6) above. has been done as an example. dialogue again and check your answers. Then check in the
nny photographer	
PHOTOGRAPHER:	Good afternoon. How can I help you?
FRED:	I'm Fred Phillips. I want a photograph of myself and my wife Phillippa.
PHOTOGRAPHER:	Certainly, Mr Phillips. a) <u>Please fill in this form</u> .
PHILLIPPA:	I'll fill it in, Fred.

b) Mr Phillips, do you prefer a full front photograph or a PHOTOGRAPHER: profile? FRED: A full front, don't you think, Phillippa? PHILLIPPA: Yes. A full front photograph. FRED: Full front PHILLIPPA: (hands in the form) It's finished.

PHOTOGRAPHER: Thank you, Mrs Phillips. c) Is it comfortable?

PHILLIPPA: Yes, It feels fine.

PHOTOGRAPHER: Mr Phillips, d)_

FRED: That's difficult. If you say something funny I can laugh.

PHOTOGRAPHER: And, Mrs Phillips, e)

FRED: (laughs)

PHOTOGRAPHER: That's it finished.

FRED: Finished?

PHOTOGRAPHER: Finished, Mr Phillips.

PHILLIPPA: Will the photograph be ready for the fifth of February?

PHOTOGRAPHER: Yes. f)

c Practise reading the dialogue aloud. Record your voice to compare your production of the target sound and the intonation with the recording.

Intonation in *if* sentences

Match the beginning of these *if* sentences (1–7) with the endings (a–g).

1 If Fred laughs, -2 If Grandfather flies,

3 If you want to eat fish,

4 If you telephone information,

5 If you fry food,

6 If they're from France,

7 If you finish before the others,

a he gets frightened.

b they can speak French.

c you're first.

d it gets full of fat.

e they're helpful.

f he looks funny.

g you need a knife and fork. C64 Listen to check and repeat. Notice how the intonation goes up and then

down. **EXAMPLE**

If Fred laughs, he looks funny.

Spelling 5

Look back over this unit at words with the target sound, and write what you noticed about how to spell the sound /f/.

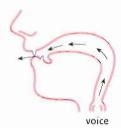
UNIT 38 /v/ van

- e vou ever been to Venice?
- never. But I've heard you've just come back
 - enice, haven't you?
- holiday I've ever had. The food was fabulous.
- vou buy anything in Venice?
- - this vest.
- Yes ... A berry-coloured Venetian vest!
 - Very fashionable!



Target sound /v/

- a First practise the sound /f/ (see page 131). This is an unvoiced sound. Listen and repeat.
- Use your voice to make the target sound /v/. Listen and repeat.
- C Listen and repeat both sounds: /f/ and /v/.



Minimal pairs A



Sound 1

Safe here?

Sound 2 /v/

save

Save here?



/f/

safe

vine

Vine in the garden?



fail

veil It's a fail?



few

It's a veil?



This room has a few?

view This room has a view?



Fine in the garden?

fast

vast

They need a fast ship?

They need a vast ship?



ferry Ferry late?

Very late?



Minimal pair words

C66a a Listen and repeat the words.

for /f/ (sound 1) or 2 for /v/ (sound 2).

EXAMPLE Pair 1: 2, 1, 2, 2, 1

Minimal pair sentences

c Listen to the minimal pair sentences. (Note: These are statements used as questions, so the intonation goes up.)

C67b d Listen to six of the sentences and write 1 for /f/ (sound 1) or 2 for /v/ (sound 2).

C67a e Sentence stress

Native speakers of English only sometimes use statements as questions. Listen to the minimal pair sentences again and notice how the speaker's voice begins to go up on the most important word for the speaker's meaning. This word is spoken with the strongest stress. <u>Underline</u> this word and any other strongly stressed words you hear in each sentence (on page 135).

EXAMPLE This room has a view?

Minimal pairs B



1		1
mal	pair	words
	P 411	110100

- **a** Listen and repeat the words. Then listen and repeat.
- b You will hear five words from each minimal pair. For each word, write 1 for $\frac{b}{s}$ (sound 1) or 2 for $\frac{v}{s}$ (sound 2).

EXAMPLE Pair 1: 1, 2, 1, 2, 1

mal pair sentences

- C Listen to the minimal pair sentences.
- d Listen to six of the sentences and write 1 for /b/ (sound 1) or 2 for /v/ (sound 2).

e Sentence stress

Listen to the minimal pair sentences again and underline the two strongly stressed words in each sentence (on page 136).

f Tick the words a), b) or c) that you hear in the sentences.

1 a) lift	b) lived	
2 a) half	b) halve	
3 a) fast	b) vast	
4 a) boat	b) vote	
5 a) bolts	b) volts	
6 a) safe	b) save	

Dialogue

- a First practise the target sound /v/ in some of the words from the dialogue. Read the words aloud or visit the website to practise. view lived five of have love village valley very Vander lovely Victor living arrived Vivienne
- b Intonation in statements

Intonation usually goes down at the end of a statement. Listen to the intonation in this dialogue. Then practise reading it aloud. Record your voice to compare your intonation and production of the target sound with the recording.

Fre view

VIVIENNE: Has the Vander family lived here for very long, Victor?

VICTOR: Five and a half years, Vivienne. We arrived on the first of February.

VIVIENNE: What a lovely view you have!

VICTOR: Yes. It's fabulous.

VIVIENNE: Look! You can see the village down in the valley

VICTOR: Yes. We just love living here because of the view.

4 Stress and intonation



c72 a Listen to this description and draw a down arrow on the last strong stress in each sentence. Check your answers and then practise reading the description aloud. Record your voice to compare your production of the target sound with the recording.



This is a photograph of a fat farmer arriving at a village.

The village is in a valley.

The farmer's driving a van.

It's the seventeenth of November.

It's a fine day but it's very cold.

Some of the leaves have fallen from the vine in the foreground of the photograph.

b Remember that intonation often goes down at the end of statements, short answers, WH questions, questions with 'or'.

Match these questions and answers, and draw down arrows on the last strong stress.

EXAMPLE What month is it in this photograph? November

1 Who's <u>dri</u>ving the <u>van</u>?

A vine.

2 How many leaves have fallen from the vine?

Arriving.

3 Where do the villagers live?

Five.

4 Is the van <u>leaving</u> or a<u>rriving</u>?

In the valley.

5 In the <u>foreground</u> of the <u>pho</u>tograph, is it a <u>vine</u> or a <u>fir</u> tree?

6 Near the <u>vill</u>age are there <u>four</u> or <u>five</u> fir trees?





Listen to check your answers, then practise saying the questions and answers.

Spelling



Look back over this unit at words with the target sound, and write what you noticed about how to spell the sound /v/.

UNIT 39 /w/ window

- at do you want for your birthday?
 - atever you want to give me.
- atch? A wallet? ... um ... A wig? A wetsuit? A welcome
 - = 2:? ... er ... A woolly vest? Some wine? A grape vine?
 - atever.



Target sound /w/

- a First practise the sound /v/ (see page 135). Listen and repeat.
- b Make your lips round and hard to make the short target sound /w/. Listen and repeat.
- c Listen and repeat the two sounds: /v/ and /w/.



Minimal pairs



Sound 1



/v/ we

V didn't come before U.

We didn't come before you.



west

That's the vest.

That's the west.



vet

wet

The dog's vet.

The dog's wet.



vine

wine

This is my best vine.

This is my best wine.



veil

It's a blue veil. It's a blue whale.

whale



mal pair words

- a Listen and repeat the words.
- b You will hear five words from each minimal pair. For each word, write 1 for $\frac{v}{sound 1}$ or 2 for $\frac{w}{sound 2}$.

EXAMPLE Pair 1: 1, 1, 1, 2, 2



Min	ımal	nair	sentences
IVIIII	IIIII	Pun	SCHECHECS

D4a C Listen to the minimal pair sentences.

d Listen to five of the sentences and write 1 for /v/ (sound 1) or 2 for /w/ (sound 2).

D4a e Sentence stress

Listen to the minimal pair sentences again and <u>underline</u> the two strongly stressed words in each sentence (on page 139).

EXAMPLE This is my best vine.

f Tick the words a) or b) that you hear in the sentences.

TICK THE WE	nus uj	or b) that yo	unc
1 a) vine		b) wine	
2 a) V		b) we	
3 a) veal		b) wheel	
4 a) verse		b) worse	
5 a) veils		b) whales	
6 a) vet		h) wet	

3 Dialogue

First practise the target sound /w/ in words from the dialogue below. Read the words aloud or visit the website to practise.

well what wet walk warm with white wine went walked woods wild sweet William Wednesday wasn't wearing walnut railway quiet quickly twenty squirrels wonderful Winona afterwards

D6 b Sentence stress

Listen to the dialogue, paying attention to the target sound. Then read the dialogue and guess which words are strongly stressed in each sentence. The number in brackets tells you how many words will be strongly stressed in that line. The first line has been done as an example

A walk in the woods.



VIRGINIA: (2) I saw ... William again on Wednesday, Winona.

WINONA: (4) Oh? William again ... (Winona laughs.) ... Well, what happened

VIRGINIA: (4) We went for a lovely walk in the woods.

WINONA: (6) Oh? In the wet? Wasn't it very wet on Wednesday?

VIRGINIA: (6) It was very cold and wet. But we were wearing very warm clothes

(4) and we walked quickly to keep warm.

WINONA: (6) Is that the woods next to the railway? It's not very quiet.

VIRGINIA: (6) Yes. But further away from the railway it was very quiet

(4) and there were wild squirrels everywhere. We counted

(2) twenty squirrels.

WINONA: (5) Twenty squirrels? And what did you do for lunch?

(2) A picnic with the squirrels?

- VIRGINIA: (5) It was too wet. Afterwards we went to a restaurant. It was
 - (6) twelve o'clock. We had walnut cake and sweet white wine.
 - (1) It was wonderful.
- WINONA: (3) So? William again ... Well ...?
- VIRGINIA: (1) Well? (Virginia and Winona laugh.)
- Keeping Check your answers by listening to the dialogue again. Then check in the key.
 - d Practise reading the dialogue aloud. Record your voice to compare your production of the sentence stress and the target sound with the recording.

Stress and intonation

a Intonation usually goes down at the end of WH questions and short answers.

EXAMPLE

Where was it quiet?

In the woods.

Match the answers (a–h) to the questions (1–8) about the dialogue. Then listen to check and repeat.

1 Where was it quiet?

a The squirrels.

2 What did they watch?

b Everywhere.

3 What did they drink?

c To keep warm.

4 Where were the squirrels?

d In the woods.

5 Why did they walk quickly?

e Twelve o'clock.

6 What did they eat for lunch?

f Went for a walk.

7 What time did they have lunch?

g Walnut cake.

8 What did William and Virginia do on Wednesday? h Sweet white wine.

Practise reading the questions and answers aloud. Record your voice to compare your production of the intonation with the recording

b Intonation: old information/new information

Notice that intonation in WH questions can change when we are talking about old information, e.g. the first time we ask somebody's name, we ask: 'What's your name?' This is new information. But if I then forget the name and ask again, I ask: 'What's your <u>name</u>?' because I am asking about old information that has already been given. The intonation goes up to show that this is something we have already shared.

Listen to Winona, later in the day, asking Virginia some questions about information they had shared.

Where were the squirrels exactly?

What time did you say you had lunch?

Why did you walk quickly?

This is all old information that Virginia and Winona had already shared so the intonation goes up.

Now listen to Winona asking for new information.

What did you both talk about?

When did you arrange the meeting?

Listen and mark whether these questions are old information or new information. The first two have been done as examples.

- 1 What did you say you drank? old information
- 2 What colour did you wear? new information
- 3 What did Victor say?
- 4 Why did you walk quickly?
- 5 What did Victor wear?
- 6 Where did you go with Victor?

Da c Linking /w/

The sound /w/ is used in rapid spoken English to link other sounds. The sound /w/ links words ending in /u/ or /u/, e.g. who, you, how, go, hellowhen the next word begins with a vowel. Listen to the examples then listen to six short interactions where this linking happens. Mark where you could hear linking /w/ in 1–6 below.

/w/ /w/ /w/
EXAMPLES Who_is? You_are. Go_away!

- 1 A: Hello, everybody! How are you? B: Hello, Emma. Oh I'm OK now.
 I had the flu and felt terrible.
- 2 A: Who isn't here? B: Joe isn't. A few others aren't.
- 3 A: Is Sue OK? Anybody know B: I don't know if Sue is off with about Sue? B: I don't know if Sue is off with
- 4 A: How do I get to a garage? B: You go under a bridge and through a village.
- 5 A: Do you understand? B: No, I don't really.
- 6 A: Oh, it's so unfair! You always B: Grow up! get two ice creams!



Check your answers in the key. Then practise the interactions with a partner. Record your voices to compare your production of linking /w/with the recording.

5 Spelling

Look back over this unit at words with the target sound, and write what you noticed about how to spell the sound /w/.

UNIT 40 /j/ yellow

- Did you use to use a computer when you were younger?
- No. When I was young there didn't use to be any computers. I just used to play with a yo-yo ... um ... I haven't played with a yo-yo for years ... er ... Have you got a yo-yo?
- No, just a computer.

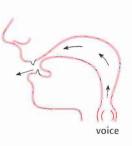


1 Target sound /j/

First practise the sound /iː/ (see page 3). Listen and repeat.

Diab b To make the target sound /j/, begin to make the sound /i:/ but very quickly move your tongue to make the next sound. Do not touch the roof of your mouth with your tongue or you will make another sound like /dʒ/(see page 124). Listen and repeat.

Dioc C Listen and repeat both sounds: /dʒ/ and /j/.



2 Minimal pairs



Sound 1

/d3/

joke That's a wonderful joke.

Sound 2

/j/ volk

That's a wonderful yolk.



juice There's no juice.

use

There's no use.



HIL

jamWould you like jam?

n yam

Would you like yam?



Jess, I love you.

Jess yes

Yes, I love you.



jeers

He sang over the jeers.

vears

He sang over the years.







1	44	UNIT	40	/i/	yellow	
ш				' J'	CHICAL	

MIL	ımal	Dair	WORDS	•
141111	miai	Pan	words	,

- Dila a Listen and repeat the words.
- You will hear five words from each minimal pair. For each word, write *1* for /dʒ/ (sound 1) or 2 for /j/ (sound 2).

EXAMPLE Pair 1: 2, 1, 2, 1, 1

Minimal pair sentences

- D12a C Listen to the minimal pair sentences.
- D12b d Listen to five of the sentences and write 1 for $\frac{d}{d}$ (sound 1) or 2 for $\frac{d}{j}$ (sound 2).

D12a e Sentence stress

Listen to the minimal pair sentences again and <u>underline</u> the strongly stressed words (on page 143). Stressed syllables are LOUDer and s l o w er. Unstressed syllables are quieter and quicker. This gives English its rhythm.

EXAMPLE Would you like jam?

f Tick the words a) or b) that yo	ou hear in the sentences.
-----------------------------------	---------------------------

- 6 a) jet b) yet

3 Dialogue

a First practise the target sound /j/ in words from the dialogue. Read the words aloud or visit the website to practise.

York years Young news few Hugh stew tunes huge yellow yesterday tutor student onion newspaper produces beautiful excuse me used to did you use to music knew New tubes stupid university tuba Europe

b Read the dialogue below and fill the gaps (1–8) with the correct words from the box below. Then listen to the recording and check your answers.

music knew New tubes stupid university tuba Europe

Not so stupid

JOHN YEE: Excuse me. Did you use to live in York?

JOE YOUNG: Yes.

JOHN YEE: Did you use to be a tutor at the 1______ ?

JOE YOUNG: Yes. For a few years.

	JOHN YEE:	Do you rememb	oer H	ugh Yip? He was a 2	student
	JOE YOUNG:	Hugh Yip? Did h	ne use	e to have a huge yellow jeep?	
	JOHN YEE:	Yes. And he use	ed to	play beautiful tunes on the 3_	
	JOE YOUNG:	Yes, I 4 Do you have an	~	gh. He used to be a very stupions of Hugh?	d student.
	JOHN YEE:	Yes. He's a milli	onaire	e now in 5 York.	
	JOE YOUNG:	A millionaire? Pl	aying	the tuba?	*
	JOHN YEE:	· ·		jam in 6, and tins o I read about Hugh in	
	JOE YOUNG:	Oh! Well, he wa	ısn't s	5O 8	
С				loud. Record your voice to with the recording.	compare your
	important of more strong sentence ch dialogue sai	one for the mea gly stressed tha aanges slightly.	ning n the Liste eren	pose to make any word the gof a sentence, and to make other words. The meaning on to one of the questions fit meanings because each tiss.	e that word g of the rom the
	1 <u>Did</u> you u	se to live in Yo	rk?	Suggests the meaning: (The different opinions about to What's the truth?)	
	2 Did <u>you</u> u	se to live in Yo	rk?	Suggests: (I did. Or someb What about you?)	ody else did
	3 Did you <u>u</u>	<u>se</u> to live in Yo	rk?	Suggests: (But not now.)	
	4 Did you u	se to <u>live</u> in Yo	rk?	Suggests: (But maybe you somewhere else.)	worked
	5 Did you u	se to live in <u>Yo</u>	<u>rk</u> ?	Suggests: (Not some other	city.)
D15b				e said with five different me orrect suggested meaning (~
	1 <u>He</u> had a	yellow jeep.	a) (l	But not any more. Not now	.)
	2 He <u>had</u> a	yellow jeep.	b) (But nobody else did.)	
	3 He had a	yellow jeep.	c) (I	Not a car or any other kind	of vehicle.)
	4 He had a	<u>yell</u> ow jeep	d) (Just one. Not several of the	m.)
	5 He had a	yellow <u>jeep</u> .	e) (I	Not a red one or any other	colour.)

Die b Linking /j/

The sound /j/ is used in rapid spoken English to link other sounds. The sound /j/ links words ending in /i:/ or /ı/, e.g. *she*, *he*, *I*, *we*, *my*, *boy*, *say*, *they*, when the next word, begins with a vowel. Listen to the examples then listen to six short interactions where this linking happens. Mark where you could hear linking /j/ in 1–6 below.

1 A: Let's play a card game.

B: OK, I'll deal.

2 A: That boy is very rude.

B: Yes, he ought to be more polite.

3 A: Are those printouts of my emails? B: Yes, they are.

4 A: He always feels sad when he's alone.

B: I understand. I often do too.

5 A: Say it again, please.

B: I said today is my eightieth birthday.

6 A: They all had a good cry at the funeral.

B: There wasn't a dry eye in the

church.



Check your answers in the key. Then practise the interactions with a partner. Record your voices to compare your production of linking /j/ with the recording.

c About you

Read these answers and answer T (True) or F (False) or D (Don't know).

- 1 When you were three you used to dress yourself. ()
- 2 When you were six months old you used to feed yourself. ()
- 3 When you were a baby you used to be beautiful. ()
- 4 When you were first at school you used to be stupid. ()
- 5 When you were younger you used to really like music. ()



Choose one of the statements, or make up a similar one, and ask somebody about it.

EXAMPLE When you were (ten) years old, did <u>you</u> use to like (cycling)?

5 Spelling

Look back over this unit at words with the target sound, and write what you noticed about how to spell the sound /j/.

UNIT 41 /h/ hat

- Have you ever been to a hospital?
- Yes. I wasn't actually ill. But I used to play hockey, and I injured my hand. I had to go to Hill End Hospital.
- How did it happen?
- Oh, somebody just hit my hand very hard with a hockey stick.



Target sound /h/

To make the target sound /h/, push a lot of air out very quickly. Do not touch the roof of your mouth with your tongue. Listen and repeat: /h/.



2 Minimal pairs



Sound 1

(no sound)

Is Tom ill in hospital?

Sound 2

/h/

hill

heel

Is Tom Hill in hospital?



eel

That's a beautiful eel. That's a beautiful heel.



and

Put your head and heart into it.

hand

Put your head, hand, heart into it.



old

Old Mrs Smith's hand.

hold





She's lost her earring.

hear

She's lost her hearing.



islands

I love the islands.

highlands

I love the highlands.













Minimal pair words

- Disa a Listen and repeat the words.
- You will hear five words from each minimal pair. For each word, write 1 for no sound (sound 1) or 2 for /h/ (sound 2).

EXAMPLE Pair 1: 2, 2, 1, 2, 1

Minimal pair sentences

- 1919a c Listen to the minimal pair sentences.
- Listen to six of the sentences and write I for no sound (sound 1) or 2 for /h/ (sound 2).

D19a e Sentence stress

Listen to the minimal pair sentences again. Notice that the speaker can choose to make any word the most important one for the meaning of a sentence, and to make that word more strongly stressed than the other words. When you are reading English books or newspapers a word that is much more strongly stressed than the others in a sentence is printed in italics or in bold italics. Notice this in the sound 1 sentence in Pair 3: Put your head and heart into it. The speaker does this to suggest the meaning: 'not just your head but also your heart', so the pronunciation of and changes. Here it is pronounced /ænd/ when it is strongly stressed. It is usually weakly stressed, and pronounced /ənd/.

D20	f	Tick the words a) or	b) that you	hear in	the sentences.

1 a) eels	b) heels	
2 a) and	b) hand	
3 a) eye	b) high	
4 a) art	b) heart	
5 a) ow	b) how	
6 a) air	b) hair	

3 Dialogue



a First practise the target sound /h/ in words from the dialogue. Read the words aloud or visit the website to practice.

he how has had have hit heard hope house horse Holly husband happened behind perhaps unhappy hospital horrible Helena

b Read the dialogue and fill in the gaps. After each number there are two gaps. The first gap is a word starting with /h/. The second gap is a word starting with a vowel. Choose words from the box below. Number 1 has been done as an example.

all hospital heard having ambulance accident how unhappy hit Helena ice-cream injured operation

A horrible accident

EMMA: Hi, Holly.

HOLLY: Emma, have you 1_heard_? There's been a horrible _accident_.

EMMA: Oh, dear! What's happened?

HOLLY: Helena's husband has had an accident on his horse.

EMMA: 2_____ awful! Is he ____ ?

EMMA: How did it happen?

HOLLY: He was 4_____ by an _____ van. It was on the crossing just

behind his house.

EMMA: How horrible!

HOLLY: He's 5_____ an emergency _____ in hospital now.

Poor 6_____! She's so ______

EMMA: Perhaps 7______ 'll be _____ right, Holly.

HOLLY: I hope so.

c Check your answers by listening to the dialogue, then practise reading the dialogue aloud. Record your voice to compare your production of the target sound with the recording.

4 Intonation

9

D22 a Exclamation

Listen and repeat.

Oh dear?

How horrible!

How awful!

How terrible!

Practise responding to these statements with an exclamation.

EXAMPLE A: Hamish has had an accident.

B: How awful!

- 1 A helicopter has hit Adrian's house.
- 2 Harry's holiday hotel was hit by the hurricane.
- 3 Andrew spent all his holiday in hospital.
- 4 Haley hit herself with a heavy hammer.
- 5 Ellen's husband is ill in hospital.
- 6 I've hurt my hand and I can't hold anything.

b Word linking with /h/

Notice that in rapid spoken English, words are sometimes linked by the disappearance of the sound /h/. The sound /h/ often disappears in the weak forms of: *he, him, his, her, has, had, have.* Like the word *and* in 2e. the pronunciation of these words changes with strong or weak stress in a sentence.

	Strong stress	Weak stress	
he	/hi:/	/hɪ/ or /ɪ/	Where is he?
him	/hɪm/	/ım/	I told him.
his	/hɪz/	/1Z/	She's his wife.
her	/h3/	/ə/	I <u>told</u> her.
has	/hæz/	/əz/	What has happened?
had	/hæd/	/əd/	They had seen it.
have	/hæv/	/əv/	They have gone.

Now listen and mark the disappearing /h/ sound in the questions below while you read silently.

EXAMPLE 1 Who found (h)im?

Detective at work: disappearing /h/

- 1 Who found him?
- 2 What's his name? Harry?
- 3 Who else have you spoken to? She's his wife?
- 4 What's her phone number? She hasn't a phone? Has she got a mobile?
- 5 What has the neighbour said about him?
- 6 What had he eaten?

Check your answers in the key. Then practise the questions. Record your voice to compare your production of these weakly stressed 'h' words with the recording.

5 Spelling

1

Look back over this unit at words with the target sound, and write what you noticed about how to spell the sound /h/.

UNIT 42 θ thin

- What did you think of the new theatre?
- I thought it would have been better. It cost thousands to rebuild. But I thought it was nothing special. What did you think?
- I thought it was really something!



1 Target sound /θ/

To make the target sound $/\theta/$, put your tongue between your teeth. Blow out air between your tongue and your top teeth. *Do not* use your voice. Listen and repeat: $/\theta/$.



2 Minimal pairs A



Sound 1 Sound 2

/s/ $/\theta/$

mouse mouth

What a sweet little mouse! What a sweet little mouth!





sum

thumb

Is this sum OK?

Is this thumb OK?



sick

thick



It's very thick.



sink

think

He's sinking.

He's thinking.



Dass

path



There's a mountain pass.

There's a mountain path.



Data a Listen and repeat the words.

You will hear five words from each minimal pair. For each word, write l for /s/ (sound 1) or 2 for / θ / (sound 2).

EXAMPLE Pair 1: 1, 2, 1, 2, 1

Minimal pair sentences

D26a c Listen to the minimal pair sentences.

D26b d Listen to five of the sentences and write l for /s/ (sound 1) or l for / θ / (sound 2).

D26a e Sentence stress

Listen to the minimal pair sentences again and <u>underline</u> the sentence stress (on page 151).

EXAMPLE Is this sum OK?

Minimal pairs B



Minimal pair words

p27a a Listen and repeat the words.

b You will hear five words from each minimal pair. For each word, write 1 for f (sound 1) or 2 for f (sound 2).

EXAMPLE Pair 1: 2, 1, 1, 1, 2

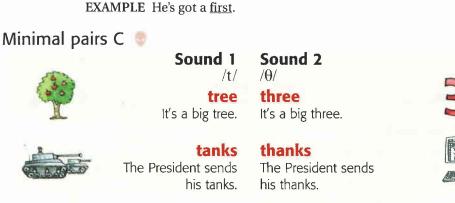
Minimal pair sentences

D28a c Listen to the minimal pair sentences.

D28b d Listen to three of the sentences and write 1 for /f/ (sound 1) or 2 for / θ / (sound 2).

D28a e Sentence stress

Listen to the minimal pair sentences and <u>underline</u> the sentence stress.





sheet

The knife was hidden in a sheet. in a sheath.

sheath



Minimal pair words D29a a Listen and repeat the words. D29b b You will hear five words from each minimal pair. For each word, write 1 for /t/ (sound 1) or 2 for θ / (sound 2). **EXAMPLE** Pair 1: 1, 2, 1, 1, 2 Minimal pair sentences D30a C Listen to the minimal pair sentences. $^{\text{D30b}}$ d Listen to three of the sentences and write 1 for /t/ (sound 1) or 2 for / θ / (sound 2). D30a e Sentence stress Listen to the minimal pair sentences and <u>underline</u> the sentence stress (on page 52). EXAMPLE It's a big tree. f Tick the words a) or b) that you hear in the sentences. 1 a) sink b) think 2 a) mouse b) mouth 3 a) tin b) thin 4 a) taught b) thought 5 a) moss b) moth 6 a) fought b) thought 3 Dialogue a First practise the target sound θ in words from the dialogue below. Read the words aloud or visit the website to practise. three thirsty thank you thousand Thursday author Catherine Samantha nothing something mathematician Ruth Roth worth month moth moths b In this dialogue, each numbered line has a word that is especially important because of Ruth's strong response to what Catherine says. Read the dialogue and underline the most important word in each numbered line. Number 1 has been done as an example. Gossips Samantha Roth is only thirty. CATHERINE:

RUTH: (1) Is she? I thought she was thirty-three. Samantha's birthday was last Thursday. CATHERINE: RUTH: (2) Was it? I thought it was last month. The Roths' house is worth six hundred thousand. CATHERINE: RUTH: (3) Is it? I thought it was worth three hundred thousand.

Ross Roth is the author of a book about moths. CATHERINE:

RUTH: (4) Is he? I thought he was a mathematician.

CATHERINE: I'm so thirsty.

RUTH: (5) Are you? I thought you drank something at the Roths'.

CATHERINE: No. Samantha gave me nothing to drink.

RUTH: (6) Shall I buy you a drink?

CATHERINE: Thank you.

D32 c Check your answers by listening to the dialogue. Notice that the especially important words are much LOUDer and slower, and the intonation goes up.

d Practise reading the dialogue aloud. Record your voice to compare your production of the intonation and the target sound with the recording.

4 Intonation

In the dialogue Ruth expresses surprise with intonation going up.

p33 a Listen and repeat.

Α

Is she? Was he? Is it? Are you?

b Match the statements below in A (1–7) with the correct responses in B (a-g).

1 Catherine is at the theatre.-

a Are you? I thought you drank something.

2 Ross Roth is thirty-three.

b Is she? I thought she was at the Roths'.

3 It's Samantha's birthday today.

c Is he? I thought he was thirty.

4 I'm so thirsty.

d Is she? I thought she was thirtythree.

5 The Roths' house is north of here.

e Is it? I thought it was last month.

6 Mrs Roth is thirty.

f Is it? I thought it was worth 300,000.

7 The Roths' house is worth 600,000.

g Is it? I thought it was south.

D34

Check your answers by listening to the recording. Listen to each statement and respond.



Practise with a partner.

5 Spelling

Look back over this unit at words with the target sound, and write what you noticed about how to spell the sound θ .

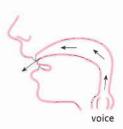
UNIT 43 /ð/ the feather

- Did these people talk about their neighbours?
- Well, yes they talked a bit ... er ... about ... this and that.
- That's what I hate about those people. They're there at their windows just watching everybody in the street, and then they gossip about it for the next week.
- Everybody talks about other people. I mean here you are talking about them!



1 Target sound /ð/

- D35a a First practise the sound θ (see page 151). Listen and repeat.
- D35b b Use your voice to make the target sound /ð/. Listen and repeat: /ð/.
- D35c C Listen and repeat both sounds: $/\theta$ / is unvoiced. $/\delta$ / is voiced.



Minimal pairs A



Sound 2 Sound 1

d//ð/

Dan than

Smith is bigger than Jones. Smith is bigger, Dan Jones.





they Day arrived. They arrived.

dare

there

Jim there's his friend.



Jim dares his friend.

those

Those after lunch.



doze Doze after lunch.

either

I don't know her sister either.





Ida I don't know her sister, Ida.



Minimal pair words

D36a a Listen and repeat the words.

b You will hear five words from each minimal pair. For each word, write *I* for /d/ (sound 1) or 2 for /ð/ (sound 2).

EXAMPLE Pair 1: 1, 1, 2, 1, 2

Minimal pair sentences

D_{37a} C Listen to the minimal pair sentences.

D37b d Listen to five of the sentences and write I for d (sound 1) or d for d (sound 2).

D37a e Sentence stress

Listen to the minimal pair sentences again and <u>underline</u> the sentence stress (on page 155).

EXAMPLE Doze after lunch.

Minimal pairs B

Sound 1 Sound 2

/z/ /ð/

close clothe

The shop sign said 'Closing.' The shop sign said 'Clothing'.



Breeze means air moving. Breathe means air moving.

boos booth

The boos echoed loudly. The booth echoed loudly.

size scythe

That's a large size. That's a large scythe.

Minimal pair words

D38a a Listen and repeat the words.

For /z/ (sound 1) or 2 for /ð/ (sound 2).

EXAMPLE Pair 1: 2, 1, 1, 2, 1

Minimal pair sentences

D39a C Listen to the minimal pair sentences.

Listen to four of the sentences and write I for z (sound 1) or z for δ (sound 2).

D39a e Sentence stress

Listen to the minimal pair sentences again and <u>underline</u> the sentence stress (above).

EXAMPLE That's a large size.

D40	Tick the word	s a) or b)	that you hear in	the sentences.
	1 a) Ida		b) either	
	2 a) day		b) they	
	3 a) dares		b) there's	
	4 a) size		b) scythe	
	5 a) bays		b) bathe	
	6 a) boos		b) booth	

3 Dialogue



a First practise the target sound /ð/ in words from the dialogue. Read the words aloud or visit the website to practise.

the this that than there other another rather together leather feathers Brothers smoother either with clothes

b Listen to the dialogue, paying attention to the target sound.

The hat in the window

MISS BROTHERS: I want to buy the hat in the window.

ASSISTANT: There are three hats together in the window, madam. Do you

want the one with the feathers?

MISS BROTHERS: No. The other one.

ASSISTANT: The small one for three hundred and three euros?

MISS BROTHERS: No. Not that one either. The one over there. The leather one.

ASSISTANT: Ah! The leather one. Now this is another leather hat, madam.

It's better than the one in the window. It's a smoother leather.

MISS BROTHERS: But I'd rather have the one in the window. It goes with my

clothes.

ASSISTANT: Certainly, madam. But we don't take anything out of the window

until three o'clock on Thursday.

c Practise reading the dialogue aloud. Record your voice to compare your production of the target sound with the recording.

Sentence stress



D42 a Talk about the three hats using the words from the box below.

A: Which hat do you think is ____ than the others?

B: The one with the feathers.

C: The leather hat.

D: The one for three hundred and three euros.

better	more fashionable
cheaper	more stupid
prettier	more comfortable
uglier	more expensive



D43 b Intonation

Match the WH questions (1–7) with the statements (a–g). Listen and respond.

- 1 What's this?
- a These are zips.
- 2 What are those?



b That's Zack.

3 What's that animal?



c This is X.

4 What's this letter?



d This is the 200.

5 What's that number?



e Those are zebras.

6 What are these?



f That's a zero.

7 Who's that?



g That's a 🗻 bu.

5 Spelling

1

Look back over this unit at words with the target sound, and write what you noticed about how to spell the sound /ð/.

UNIT 44 REVIEW

Card game: Pick up voiced consonants:

/z/ (zoo), /ʒ/ (television), /dʒ/ (January), /v/ (van), /w/ (window), /j/ (yellow), /h/ (hat), /ð/ (the feather)

1

Photocopy and cut out cards from Units 31-43.

Shuffle the cards and deal them face down all over the table.

Turn over any two cards and read their sentences aloud. If they both have any voiced consonants in the minimal pair words, you keep them and you continue playing.

If they don't, turn them face down again and the next person plays. Collect as many cards as you can in a time limit, e.g. ten minutes.

TEST

You can use a dictionary if you wish, but you don't have to understand every word to do this test.

1 For each line (1, 2, 3, 4, 5), first listen to the whole line, then circle the one word (or part of a word) that is said twice. Meaning is not important in this exercise. The purpose is to review the sounds by hearing them in contrast. Some words are rarely used in everyday English, and this is shown by an asterisk *. Incomplete words have the rest of the word written in brackets, e.g. fou(nd).

/ f /	/v/	/w/	/j/	/h/	/0/	/ð/
1 fee	V	we	ye*	he	the(sis)	thee*
2 fou(nd)	vow	Wow!	yow(l)	how	thou(sand)	thou*
3 foe*	vo(te)	woe*	yo(ga)	hoe	tho(le)*	though
4 fie*	vie	why	-	high	thigh	thy*
5 fis(t)	vis(cose)	whis(per)	_	his(tory)	this(tle)	this
	_					

Score 5

2 Circle the words with the same consonant cluster as 1–3.

1 gift /ft/

coughed arrived laughed kissed wished loved lofty soft fifth lift 2 moths /θs/

months
clothes
paths lengths
Judith's
naturopaths

Thursday tablecloths smooths three

3 swan /sw/

sword
Swedish enquire
sweeten swum
square swear suite
suitable swift

Score /15

D45 3 Word linking

Listen and add the sound /j/ (yellow) or /w/ as in the example.

EXAMPLE Well, who is the boss? I am.

/w/ /j/ Well, who is the boss? I am.

YASMIN: 1_asked you_a question, Wesley.

WESLEY: Oh_I'm sorry_I didn't hear you, Yasmin.

YASMIN: You_often do that, and I_always get annoyed.

WESLEY: Oh_is that so? Why_is that, Yasmin?

YASMIN: It's just annoying! Why are you doing it, Wesley?

WESLEY: Just to annoy you, Yasmin.

Score /5

4 Word stress

<u>Underline</u> the stressed syllable in these words. (Score half a mark per item.)

valley village beautiful railway Europe perhaps hospital mathematician author leather

Score /5

Total score /30

Additional review task using dialogues from Units 37-43

Unit	37	38	39	40	41	42	43
Target sound	/f /	/v/	/w/	/j/	/h/	/\theta/	/ð/
	fan	van	window	yellow	hat	thin	the feather

From the above table, choose any target sounds that you had difficulty with.

- 1 Listen again to the dialogue in that unit, listening for the target sound.
- 2 Circle the target sound in any word in the dialogue.
- 3 Listen to the dialogue again and check your answers.
- 4 Check your answers in the key.
- 5 Listen to the dialogue again, listening for the target sound.
- 6 Practise reading the dialogue aloud, and record your voice to compare your production of the target sound with the recording.

You can also use this review task as a quick self-test, by doing steps 2 and 4 only.

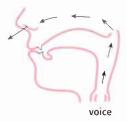
UNIT 45 /m/ mouth

- I'm thinking of moving.
- Oh. Where to?
- mm ... I'm not sure. I might move to Manchester
 ... mm ... or I may go to Cambridge ... Sometimes
 I'm ... imagining myself moving to ... Munich ...
 or Rome or ... maybe Marseille or ...
- Well don't call the removers until you make up your mind.



1 Target sound /m/

To make the target sound /m/, close your lips. Use your voice. /m/ comes through your nose. Listen and repeat: /m/.



2 Sound /m/

/m/

mile

The mile is very old.

mine

This is mine.

mummy

He loves his mummy.

comb

I want a comb.

name

He's proud of his name.

- Direct and repeat the words
- Listen to the sentences.



Listen to the sentences again and <u>underline</u> the sentence stress (above). Stressed syllables are LOUDer and s l o w er. Unstressed syllables are quieter and quicker. This gives English its rhythm.

EXAMPLE This is mine.

nind Listen and repeat the sentences.











Dialogue



a First practise the target sound /m/ in words from the dialogue below. Read the words aloud or visit the website to practise.

summer family charming small smart muffins Cambridge Tim some from Malcolm Micham MacCallum time Mum met come make home maybe manners tomorrow remember

b Read the dialogue and guess the missing words with the sound /m/. The first one has been done. The missing words are all in the box below.

time Mum met come make home maybe tomorrow remember

Mum's muffins

MALCOL		um, may 11m Mitcham come 1 <u>home</u> with me for tea morrow?
MRS MACCALLU	JM: Of	course, Malcolm. Have I 2 Tim before?
MALCOL	_M: Yo	u met him in the summer. He's very small.
MRS MACCALLU	ch	n, yes. I 3 Tim. He's very smart. And he has arming 4 Does his family 5 from imbridge?
MALCOL		s. And Oh, Mum! Will you 6 some home ade muffins, tomorrow?

MRS MACCALLUM: Mm. 7 . If I have 8

MALCOLM: I told Tim about your muffins, 9 . That's why he's coming for tea 10

D48 c Check your answers by listening to the dialogue. Then practise reading the dialogue aloud. Record your voice to compare your production of the target sound with the recording.

Intonation

'Mm' has many meanings, depending on the intonation.

- **D49 a** Listen to four dialogues with different meanings of 'Mm'.
 - 1 Mmm means 'What did you say?'
 - 2 Mm means 'yes'
 - 3 Mmmmm means 'How nice!'
 - 4 Mmm ... means 'I'm thinking about what to say.'

- **b** Read this conversation and guess which intonation and meaning 'Mm' will have in B's answers.
 - A: Would you like some home-made muffins?
 - B: (1) Mm?
 - A: Would you like some muffins?
 - B: (2) Mm ...
 - A: Well, make up your mind.
 - B: (3) Mm.
 - A: Here you are.
 - B: (4) (eating) Mm!
 - A: I'm glad you like them. I made them myself. Would you like to try them with marmalade?
 - B: (5) Mm?
 - A: Marmalade. They're marvellous with marmalade. Would you like some?
 - B: (6) Mm.
 - A: Here you are.
 - B: (7) (eating) Mm!



- D50 c Listen to the conversation and check your answers.
 - d Practise reading the conversation aloud. Record your voice to compare your production of the target sound and the intonation with the recording.



Practise in pairs, taking turns to be A and B.

5 Spelling

Look back over this unit at words with the target sound, and write what you noticed about how to spell the sound /m/.

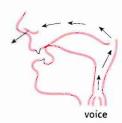
UNIT 46 /n/ nose

- Hello ... Oh! ... No, never ... Nothing ... No. Nobody ... No, we didn't ... I'm not interested ... No, definitely not ... No. I didn't phone you ... No. I did not send you an email ... No. Not in the least ... Can't you take no for an answer? ... No, I don't want to make a donation to anything. I haven't any money. And please don't phone me again.



Target sound /n/

To make the target sound /n/, don't D51 close your lips. Put your tongue on the roof of your mouth. Touch your side teeth with the sides of your tongue. Use your voice. /n/ comes through your nose. Listen and repeat: /n/.



2 Minimal pairs



Sound 1

Sound 2

/m//n/mile

Nile

The mile is very old. The Nile is very old.





nine

This is nine.



mummy

He loves mummy.

This is mine.

money

He loves money.



comb

cone

I want a comb. I want a cone.



name

mane

He's proud of this name.

He's proud of this mane.



Minimal pair words

D52a a Listen and repeat the words.

D52b b You will hear five words from each minimal pair. For each word, write 1 for /m/ (sound 1) or 2 for /n/ (sound 2).

EXAMPLE Pair 1: 1, 1, 1, 2, 2

166	UNIT 46	/n/ nose								
Minir	nal pai	r sentences								
0c		Listen to the minimal pair sentences. Listen to five of the sentences and write I for /m/ (sound 1) or 2 for /n (sound 2)								
9 	D53a e	Sentence stress Listen to the minimal pair sentences again and match each pair with the stress patterns (a–e) below. The big circles are the strongly stressed word in the sentence and the small circles are the weakly stressed words. EXAMPLE a) 0000 Pair 4: I want a comb. / I want a cone.								
		a) 0000 b) 000 c) 000000								
-	1054 f	d) oOooO e) ooOo Notice that the weakly stressed words are said more quickly, and that the pronunciation of some words changes if they are weakly stressed, e.g. /ov/ becomes /əv/, is /ız/ becomes /z/ or /əz/, a is pronounced /ə/. Tick the words a) or b) that you hear in the sentences.								
		1 a) combs b) cones								
		2 a) mine								
		3 a) name								
		4 a) some								
		5 a) warm b) warn								
		6 a) money								
3 D	ialogu	ie								
	a	First practise the target sound /n/ in words from the dialogue. Read the words aloud or visit the website to practise.								
		no not near name noise Notting Hill morning manager avenue furnished unfurnished don't want rent month friends pounds evening Northend apartment central inexpensive one can than down fifteen London Martin Syllabic /n/								
		In the following words /n/ is usually a syllable.								
		often station oven kitchen accommodation prison eleven forbidden television certainly thousand Nelson garden agence								
	555 b	First listen to the dialogue, paying attention to the target sound. Then read the dialogue and fill the gaps $(1-8)$ by choosing eight words from the list above (syllabic /n/).								
A4		and detter and an								

At an accommodation agency

MARTIN:	Good morning. My name is Martin Nelson. Are you the manager
MANAGER:	Yes, I am. How can I help you, Mr I?

MARTIN: I want an apartment in central London.

MANAGER: 2_____, Mr Nelson, How much rent do you want to pay?

MARTIN: No more than £1,000 a month.

MANAGER: £1,000 a month? We don't often have apartments as inexpensive as

that. Not in central London. We have one apartment for £2,179 a month in Notting Hill. It's down near the 3 in Northend

Avenue.

MARTIN: Is it furnished?

MANAGER: No. It's unfurnished. The kitchen has no 4______. It's forbidden to

use the 5 No friends in the apartment after 6 in the evening. No noise and no 7_____ after 11.15 p.m. No . . .

MARTIN: No thank you! I want an apartment, not a 8 !

- **DSS** c Listen to the dialogue again and check your answers.
 - d Practise reading the dialogue aloud. Record your voice to compare your production of the target sound with the recording.

4 Mini bingo game

Disa a Practise saying these numbers. Listen and repeat, paying attention to the sound /n/.

		11							
20	21	22	23	24	25	26	27	28	29
70	71	72	73	74	75	76	77	78	79
90	91	92	93	94	95	96	97	98	99



b Play in a group of five people. (A student studying alone can record the numbers, and then choose two of the boxes below.)

One person calls out the numbers above in any order. Take turns to call the numbers.

The others each choose one of the boxes A. B. C or D below.

Cross out each number in your box as it is called (or put a small piece of paper on top of each number as it is called).

The first person to cross out all their numbers wins.

Α	В					C		D			
9	20	99	1	79	11	77	79	99	1	79	9
15	79	71	13	9	7	18	19	97	17	19	18
97	19	10	99	27	10	11	91	29	99	21	70

5 Spelling

Look back over this unit at words with the target sound, and write what you noticed about how to spell the sound /n/.

UNIT 47 /ŋ/ ring

- What are you doing in the holidays?
- I'm thinking about going somewhere near Naples.
- Naples! How interesting! What are you planning to do there?
- Nothing much ... swimming ... lying in the sun ...
 having a good time.....eating ... drinking ...
 just relaxing.
- Ah! How charming!



1 Target sound /ŋ/

To make the target sound /ŋ/, touch the back of the roof of your mouth with the back of your tongue. Use your voice. /ŋ/ comes through your nose. Listen and repeat: /ŋ/.



2 Minimal pairs A



Minimal pair words

D58a a Listen and repeat the words.

D58b b You will hear five words from each minimal pair. For each word, write 1 for /n/ (sound 1) or 2 for /n/ (sound 2).

EXAMPLE Pair 1: 2, 1, 1, 2, 1

Minimal pair sentences

D59a C Listen to the minimal pair sentences.

D59b d Listen to six of the sentences and write 1 for $\frac{1}{n}$ (sound 1) or 2 for $\frac{1}{n}$ (sound 2)

D59a e Sentence stress

Listen to the minimal pair sentences again and underline the sentence stress (on page 168).

EXAMPLE What a win!

Minimal pairs B

Sound 2 Sound 1

 $/\eta k/$ $/\eta/$

wink wing

I'll give you a wing. I'll give you a wink.

> sink sing

He's sinking. He's singing.

rink ring

he rink was a perfect circle. The ring was a perfect circle.

> stink sting

What a terrible stink! What a terrible sting!

> bank bang

Bang it quickly. Bank it quickly.

Minimal pair words

D60a a Listen and repeat the words.

D606 b You will hear five words from each minimal pair. For each word, write 1 for $/\eta k/$ (sound 1) or 2 for $/\eta/$ (sound 2).

EXAMPLE Pair 1: 2, 2, 1, 1, 2

Minimal pair sentences

Doia C Listen to the minimal pair sentences.

Delb d Listen to five of the sentences and write 1 for $\frac{1}{9}$ (sound 1) or 2 for $\frac{1}{9}$ (sound 2)

Sentence stress

1

Dela e Listen to the minimal pair sentences again and <u>underline</u> the sentence stress (on page 169).

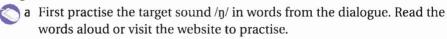
EXAMPLE I'll give you a wing.

D62	f	Tick the	words a), l	b) or c) that	t you hear in the sentences.
		1 a) Ron		b) wrong	

2 a) ran b) rang 3 a) sinks b) sings

6 a) sinners b) sinkers c) singers

3 Dialogue



ring strong string King Lang **mor**ning **eve**ning **some**thing **in**teresting

/nk/: pink drink thinking Duncan

/ŋg/: fingers Angus

verb + ing: hanging ringing singing banging bringing putting talking whispering shouting standing saying going doing holding helping walking getting sleeping running happening.

D63 b Correction

There are nine items to change in the dialogue. First listen to the dialogue, paying attention to the target sound. Then read the dialogue and listen at the same time. Make the words the same as the recording.

Noisy neighbours

(Duncan King is lying in bed trying to sleep. Sharon King is standing near the window watching the neighbours, Angus and Susan Lang.)

DUNCAN KING: (angrily). Bang! Bang! Sharon! What are the Langs doing at

nine o'clock on Sunday morning?

SHARON KING: Well, Angus Lang is talking, Duncan.

DUNCAN KING: Yes, but what's the banging noise, Sharon?

SHARON KING: (looking out of the window) Angus is standing on a ladder and

banging some nails into the wall with a hammer. Now he's

hanging some strong string on the nails.

DUNCAN KING: And what's Susan Lang doing?

SHARON KING: Susan's bringing something interesting for Angus to drink.

Now she's putting it under the ladder, and ... Ohh!

DUNCAN KING: What's happening?

SHARON KING: The ladder's going ...

DUNCAN KING: What's Angus doing?

SHARON KING: He's holding the string in his fingers and he's shouting to Susan.

DUNCAN KING: And is Susan helping him?

SHARON KING: No. She's running to our house. Now she's ringing our bell.

BELL: RING! RING! RING!

DUNCAN KING: I'm not going to answer it. I'm sleeping.

c Practise reading the corrected dialogue aloud. Record your voice to compare your production of the target sound with the recording.

4 Intonation

D64 a Practise these WH questions and statements with the intonation going down. Talk about the pictures. Listen and respond, like the example.

EXAMPLE

A: What's Sharon King doing?

B: She's looking out of the window.



Sharon King



Angus Lang



Susan Lang



Mrs Lang



Angus



Mr Lang



Duncan King



b Practise in pairs, as in the example above.

5 Spelling

Look back over this unit at words with the target sound, and write what you noticed about how to spell the sound /ŋ/.

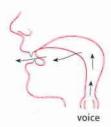
UNIT 48 /1/ letter

- Do you like marshmallows?
- Yes, they're lovely. But I also like lollipops. How about you?
- I like lollipops too. But what I really like is chocolate and vanilla ice cream.
- Mmm!



1 Target sound /1/

- D65a a First practise the sound /n/ (see page 165). Listen and repeat.
- D65b b To make the target sound /l/, the air goes over the sides of your tongue and out of your mouth. Listen: /l/.
- D65c C Listen and repeat both sounds: /n/ and /l/.



2 Minimal pairs

	/n/ no We need no tables.	low We need low tables.	
	night It's a bright night.	light It's a bright light.	
9	nine That nine is too long.	line That line is too long.	
	Jenny I love Jenny.	jelly I love jelly.	
	snap That's a snapping noise.	slap That's a slapping noise.	

Minimal pair words

- D66a a Listen and repeat the words.
- b You will hear five words from each minimal pair. For each word, write for /n/ (sound 1) or 2 for /l/ (sound 2).

EXAMPLE Pair 1: 2, 1, 2, 1, 2

Minim	nal pai	r sentences
()—×		Listen to the minimal pair sentences. Listen to five of the sentences and write 1 for n (sound 1) or 2 for n (sound 2)
()	D67a e	Sentence stress Listen to the minimal pair sentences again and <u>underline</u> the sentence stress (on page 172).
		EXAMPLE We need no tables.
	D68 1	Tick the words a) or b) that you hear in the sentences. 1 a) night
3 Di	alogu	11/ = 11/ =
	a	First practise the target sound /l/ in words from the dialogue. Read the words aloud or visit the website to practise. leg lunch like love later lettuce lovely Lily lemonade hello eleven melon nearly usually yellow Mrs Carpello please plate black Lesley glass left lamb slice o'clock early salad really jelly olives First listen to the dialogue, paying attention to the target sound. Then read the dialogue and fill the gaps (1–10) by choosing the correct words from the box below. glass left lamb slice o'clock early salad really jelly olives
Early f	or lun	ch at the office canteen
		(Lesley is the cook. Lily Carpello is nearly always early for lunch.)
		LILY: Hello, Lesley.
		LESLEY: Hello, Mrs Carpello. You're very 1 for lunch. It's only eleven 2
		LILY: When I come later there's usually nothing 3
		LESLEY: What would you like, Mrs Carpello?
		LILY: Leg of 4, please.
		LESLEY: And would you like a plate of 5? It's lettuce with black 6

LILY: Mm. Lovely. I 7_____ like olives.

LESLEY: A 8_____ of lemonade?

LILY: Yes, please. I'd like that. And I'd love a 9_____ of melon and some of

that yellow 10_____

c Check your answers by listening to the dialogue again. Then practise reading the dialogue aloud. Record your voice to compare your production of the target sound with the recording.

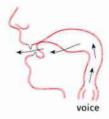
4 Final /I/ and /I/ before a consonant: /I/ ball

- Tell me about your Uncle Phil, Carol.
- Well, he's small. And he's old and wrinkled ... and he smiles ... and he travels all round the world with his twelve animals. And he sells beautiful jewellery.
- -What a very unusual uncle!
 - of a Notice that /l/ sounds a little different when it comes at the end of a word or before a consonant.

 To make this /l/ sound, move the back of the tongue up towards the roof of the mouth. Listen:

 /l/ ball. Listen and repeat: /l/ ball.





b Dialogue

First practise this /l/ sound in words from the dialogue. Read the words aloud or visit the website to practise.

/1/ at the end of a word

Bill tell I'll Paul fall pull small

/I/ before a consonant

help difficult fault spoilt child holding salesman myself always

Syllabic /l/ - each /l/ sound is a syllable

little uncle careful special bicycle sensible beautiful gentleman

c Read the dialogue and fill the gaps (1–6) by choosing the correct words from the list above (syllabic /l/). Then listen to the dialogue and check your answers.

A spoilt little boy in a bicycle shop

PAUL:	What a 1 bicycle!
UNCLE BILL:	Paul! Be 2!
SALESMAN:	Excuse me, sir. This child is too small to ride this bicycle. It's a very difficult bicycle to \dots
UNCLE BILL:	Be careful, Paul!
PAUL:	You always tell me to be careful. Don't help me. I won't fall.
SALESMAN:	But, sir. This is a very 3 bicycle. It's
PAUL:	Don't pull the bicycle, Uncle Bill. I'll do it myself.
UNCLE BILL:	Be 4, Paul. This 5 says it's a
	(Paul falls)

PAUL: It was Uncle Bill's fault. He was holding the 6_

d Practise reading the dialogue aloud. Record your voice to compare your production of the target sound with the recording.

p72 e Intonation in exclamations

Practise exclamations about the pictures below. Listen and respond, like the example.

EXAMPLE What a tall gentleman! gentleman



Spelling

Look back over this unit at words with the target sound, and write what you noticed about how to spell the sound /l/.

UNIT 49 /r/ rain

- Would you like to come rowing with me and Caroline on Friday?
- -Yes, but I'm terribly busy writing, Rachel ...
- Oh come on, Blake, take a break! You need to relax. Remember the last time we went rowing. 'Row, row, row your boat gently down the stream. Merrily, merrily, merrily, life is but a dream.'
- Oh, all right. 'Row, row, row your ...'



Target sound /r/

To make the target sound /r/, turn the tip of your tongue up as in the picture. Do not touch the roof of your mouth with your tongue. The sides of your tongue should touch your top back teeth. Listen and repeat: /r/.



2 Minimal pairs













Sound 1

/1/ /r/

long

It's the long road.

light

Is it light?

load

It's a long load.

jelly

Do you like jelly?

fly

I'd like to fly it.

glass There's some glass. Sound 2

wrong

It's the wrong road.

right Is it right?

road

It's a long road.

Jerry Do you like Jerry?

fry

I'd like to fry it.

grass There's some grass.













Minim	וובח ובו	rwarde
IVIII III II	וומע ומו	r words

D74a a Listen and repeat the words.

D74bb You will hear five words from each minimal pair. For each word, write 1 for $\frac{1}{s}$ (sound 1) or 2 for $\frac{r}{s}$ (sound 2).

EXAMPLE Pair 1: 1, 1, 2, 2, 2

Minimal pair sentences

D75a C Listen to the minimal pair sentences.

D756 d Listen to six of the sentences and write 1 for /l/ (sound 1) or 2 for /r/ (sound 2)

D75a e Sentence stress

Listen to the minimal pair sentences again and match each pair with one of the stress patterns (a–f) below. The big circles are the strongly stressed words in the sentence and the small circles are the weakly stressed words (or syllables).

EXAMPLE a) **ooOO** (Pair 1) It's the <u>long road</u>. / It's the <u>wrong road</u>.

a) ooOO b) OoO c) ooO d) ooOO e) oOoOo f) oooOo

Notice that the weakly stressed words are said more quickly, and this changes the pronunciation, e.g. to and do are pronounced /tə/ and /də/.

D76 f Tick the words a) or b) that you hear in the sentences.

1 a) long	b) wrong	
2 a) jelly	b) Jerry	
3 a) glass	b) grass	
4 a) collect	b) correct	
5 a) lane	b) rain	
6 a) flea	b) free	

3 Dialogue



a First practise the target sound /r/ in words from the dialogue. Read the words aloud or visit the website to practise.

Rose Ruth Ruby really Russia railway Roland very Jerry parent Lara lorry married Europe cleverest America proud pretty library librarian waitress central restaurant countries Austria Australia interesting electrician children drive secretary grown up Greece France everywhere

b Listen to the dialogue, paying attention to the target sound.

A proud parent

LARA: Are all the children grown up now, Ruth?

RUTH: Oh, yes, Lara. Ruby is the cleverest one. She's a librarian in the public

library.

LARA: Very interesting. And what about Laura?

RUTH: She's a secretary at the central railway station.

LARA: And what about Rose? She was always a very pretty child.

RUTH: Rose is a waitress in a restaurant in Paris. She's married to an electrician.

LARA: And what about Jerry and Roland?

RUTH: Jerry drives a lorry. He drives everywhere in Europe.

LARA: Really? Which countries does he drive to?

RUTH: France and Austria and Greece and Russia.

LARA: And does Roland drive a lorry too?

RUTH: Oh, no. Roland is a pilot, Lara.

LARA: Really? Which countries does he fly to?

RUTH: Australia and America.

c Practise reading the dialogue aloud. Record your voice to compare your production of the target sound with the recording.

4 Intonation

D78 a Finish these sentences about Mrs Reed's children. Find the answers in the dialogue above. Practise intonation going up in the unfinished part of the sentence, and down when the sentence finishes.

EXAMPLE Ruby isn't a <u>train</u> driver – she's a li<u>bra</u>rian.

1	Jerry isn't an elec <u>trie</u> ran –
2	Rose isn't a secretary –
3	Roland isn't a photographer –
4	Laura isn't a waitress –

5 Ruby isn't a lorry driver –

b Silent /r/

When there is no vowel following it, /r/ is silent. This 'rule' only applies to some speakers of English, e.g. in south-east England, South Africa, Australia. But many native speakers always pronounce /r/, e.g. in south-west England, Scotland, America. So you may choose to omit this exercise if you are learning a variety of English where /r/ is always pronounced.



Listen to this conversation while reading it silently. Notice that every letter 'r' is silent. Then practise reading the conversation aloud.

In the airport

ANNOUNCER: R.T. Airways flight number four four seven to New York will depart

later this afternoon at 16.40 hours.

DR DARLING: Wonderful! I'm going to the bar to order some more German beer.

MR MARTIN: Where's the bar?

DR DARLING: It's upstairs. There's a bookshop too. And a supermarket. This is a

marvellous airport!

MR MARTIN: Oh dear! I wanted to get to New York earlier.

Ah! Here's an air hostess.

Excuse me. I don't understand. Has there been an emergency?

AIR HOSTESS: Oh, no, sir. There's just a storm, and the weather forecast says it

will get worse. So the plane will leave a little later this afternoon.

MR MARTIN: Are you sure?

AIR HOSTESS: Oh, yes, sir. Our departure time is at 4.40 this afternoon.

5 Spelling

Look back over this unit at words with the target sound, and write what you noticed about how to spell the sound /r/.

UNIT 50 REVIEW

Card game: Pick up pairs



Photocopy and cut out cards from all minimal pairs in units 45-49.

Shuffle the cards and deal them face down all over the table.

Turn over any two cards and read their sentences aloud. If they are minimal pairs, you keep them and you continue playing.

If these two cards aren't minimal pairs, turn them face down again and the next person plays.

Collect as many minimal pairs as you can in a time limit, e.g. 10 minutes.

TEST

You can use a dictionary if you wish, but you don't need to understand every word to do this test.



D80 1 For each line (1, 2, 3, 4, 5), first listen to the whole line, then circle the one word (or part of a word) that is said twice. Meaning is not important in this exercise. The purpose is to review the sounds by hearing them in contrast. Some of the words are rarely used in everyday English, and this is shown by an asterisk *. Incomplete words have the rest of the word written in brackets, e.g. par(agraph).

	/m/	/n/	/ŋ/	/1/	/r/
1	Pam	pan	pang*	pal	par(agraph)
2	Mum	Mon(day)	mung*	mull	Murr(ay)
3	some	sun	sung	sull(y)*	Surr(ey)
4	Tim	tin	ting*	till	tyr(anny)
5	my	nigh*	-	lie	rye

Score

2 Circle the words with the same consonant clusters as 1–2.

1 bread /br/

2 wings /nz/

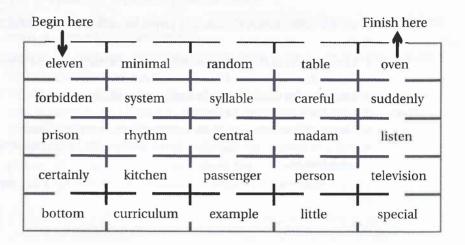
blend spring bridge umbrella brush spread embrace bled bride

wrongs winks kings whims springs shrinks songs thongs wins thinks

Score

3 Sound maze

All the words in this maze can be pronounced with a syllabic consonant, e.g. *table(l)*, *station(n)*, *Adam(m)*. You can only cross to a square that has syllabic /n/.



/10 Score

4 Syllabic /l/ and /m/

From the maze in $\bf 3$ above, list five words with syllabic /l/ and five words with syllabic /m/. (Score half a mark per item.)

Syllabic /l/	,	 	

Syllabic /m/

Score /5

Total score /30

Additional review task using dialogues from Units 45-49

Unit	44	45	46	47	48
Target sound	/m/	/n/	/ŋ/	/1/	/r/
	mouth	nose	ring	letter	rain
				ball	

From the table above, choose any target sounds that you had difficulty with.

- 1 Listen again to the dialogue in that unit, listening for the target sound.
- 2 Circle the target sound in any word in the dialogue.
- 3 Listen to the dialogue again and check your answers.
- 4 Check your answers in the key.
- 5 Listen to the dialogue again, listening for the target sound.
- 6 Practise reading the dialogue aloud, comparing your production of the target sound with the recording.

You can also use this review task as a quick self-test, by doing steps 2 and 4 only.

OVERVIEW

Card game: Overview minimal pairs snap



Photocopy and cut out cards from all minimal pairs in Units 1-49, or from units you have had difficulty with.

Shuffle the cards and deal them face down to make a pile of cards in front of each player.

Take turns to quickly turn your top card face up on top of a new pile in the centre of the table. When you see two cards appear that are a minimal pair, quickly say 'Snap!' and put your hand on the pile. Then you can add all those cards to your pile.

Collect all the cards you can in a time limit, e.g. ten minutes.

TEST



D81 1 For each line (1, 2, 3, 4, 5, 6, 7), first listen to the whole line, then circle the one word that is said twice. Meaning is not important in this exercise. The purpose is to review the sounds by hearing them in contrast. Some of the words are rarely used in everyday English. This is shown by an asterisk*. Incomplete words have the rest of the word written in brackets, e.g. fou(nd).

	/i:/	/I/	/e/	/æ/	/N/	/a:/	
1	beat	bit	bet	bat	but	Bart	
	/a/	/2:/	/0/	/u:/	/31/		
2	cod	cord	could	cooed	curd		
	/e _I /	/aɪ/	/21/	/au/	/eu/	/ɪə/	/eə/
3	A	I	Oy!	Ow!	Oh!	ear	air
	/p/	/b/	/t/	/d/	/k/	/g/	
4	P	В	T	D	key	ghee*	
	/s/	/z/	/ʃ/	/3/	/t ∫ /	/d3/	
5	so	zo(ne)	show	-	cho(sen)	Joe	
	/ f /	/v/	/w/	/j/	/h/	/θ/	/ð/
6	fee	V	we	ye*	he	the(sis)	thee'
	/m/	/n/	/ŋ/	/1/	/r/		
7	Pam	pan	pang*	pal	par(agrap	h)	

Draw the correct intonation arrow (or) in each box.						
1 end of statement / WH question / command / 'agreement' tag less friendly / new information						
English sounds						
The purpose of this exercise is not						
A	В					
Vowels						
1 /i:/ /::/ /::/ /:i/ 1	a)	'diphthongs' – made of two vowe sounds				
2 /1/ /e/ /u/ /ə/ /æ/ /ʌ/ /ɒ/	b)	'long vowels' – a longer sound				
3 /ıə/ /uə/ /eə/ /eɪ/ /aɪ/	c)	'short vowels' - a shorter sound				
Consonants	d)	'nasals' – air coming through the nose				
/t ʃ/ /dʒ/		'lateral' – air coming around the sides of the tongue				
5 /f/ /v/ /θ/ /ð/ /s/ /z/ /ʃ/ /ʒ/ /h/	e)	'approximants' – air moving between two parts of the mouth which are not so close to each other				
6 /r//j//w/	f)	'fricatives' – air moving between two parts of the mouth which are very close to each other				
7 /m/ /n/ /ŋ/ /l/	g)	'plosives' or 'stops' – air released suddenly 'affricates' – air released slowly				
	end of statement / WH queless friendly / new informate Yes/No question / unfinished	Draw the correct intonation arrow (1 end of statement / WH question less friendly / new information 2 Yes/No question / unfinished so 'unsure' tag / friendly / old information English sounds The purpose of this exercise is not to sounds, but to give you an overview for English sounds are made. Match the sounds in A (1–7) with the make the sounds. The first has been of the sounds are made. A B Vowels 1 /iz//3z//az//uz//zz//az//az/ a) 2 /iz//e//vo//ə//æ//Az//b/ b) 3 /iə//vo//eə//ei//zz//az/ c) Consonants d) 4 /p//b//t//d//k//g/ /tʃ//dʒ/ 5 /f//v//θ//ð//s//z//ʃ//ʒ//h/ e) 6 /r//j//w/ f)				

MASK

8

You can use this mask to just look at the minimal pair pictures and really listen to the sounds first.

You can also revise difficult sounds using the mask.

(e.g. 1 Mask on – listen and repeat. 2 Mask off – read aloud. 3 Mask on – remember and say aloud. 4 Mask off – read aloud to check.)

Cut along the dotted line



Diagnostic Test A: Answers and interpretation

Section 1 On the Result sheet (page xii) place a cross against any items that were incorrect or had a question mark or no answer was written. This indicates work on these sounds may be needed.

Check in the *List of likely errors* on the website (http://www.cambridge.org/elt/elt_projectpage.asp?id=2500905).

Same (1a, 5c, 8b, 9b, 12b, 15b, 17b, 18b, 19b, 24a)

Different (all other items)

Section 2 1 up

2 down

3 down 7 down

4 up 8 down

5 up9 up

6 up 10 down

Errors in this section indicate that work on intonation may be needed. Check for this aspect of pronunciation in the *List of likely errors*.

Section 3

1 mistake

2 English

3 away

4 lemonade

5 conversation

Errors in this section indicate that work on word stress may be needed. Check for this aspect of pronunciation in the *List of likely errors*.

Section A Vowels

Making English sounds

1 The first sound is a diphthong. All the others are short vowels.

2 The second sound is a short vowel. All the others are diphthongs.

3 The first sound is a short vowel. All the others are long vowels.

2 1b 2c 3d 4a

3 1b 2a 3d 4e 5c 6g 7f 8i 9h

UNIT 1 /iz/ sheep

3c 1 Peter

2 cheese

3 beef

4 please

5 beef

6 eat

7 tea

8 m

9 teas

10 three

4c China – Chinese, Bali – Balinese, Malta – Maltese, Portugal – Portuguese,

Lebanon – Lebanese, Japan – Japanese, Nepal – Nepalese,

Vietnam - Vietnamese

4d Yes, it's Chinese. It's Chinese tea.

Yes, it's Japanese seaweed.

Yes, it's Balinese. It's Balinese ice cream.

Yes, it's Vietnamese. It's Vietnamese rice.

The sound /i:/ is usually written with the letters 'ee' (three, sweet), 'ea' (eat, speak), 'e' (be, these). Some other spellings: 'i' (policeman), 'eo' (people), 'ei' (ceiling), 'ie' (piece).

UNIT 2 /I/ ship

2b Pair 2: 2, 2, 1, 2, 2

Pair 3: 1, 1, 2, 1, 2

Pair 4: 1, 2, 2, 1, 1

Pair 5: 2, 2, 1, 1, 1

Pair 6: 2, 2, 1, 2, 1

2d 1 (2) 2 (1) 3 (2) 4 (1) 5 (2) 6 (2)

2e Pair 1: Look out for that sheep!/Look out for that ship!

Pair 2: Stop it leaking!/Stop it licking!

Pair 3: What lovely cheeks!/What lovely chicks!

Pair 4: This <u>peel's</u> got vitamin \underline{C} in it./This <u>pill's</u> got vitamin \underline{C} in it.

Pair 5: Throw out that bean./Throw out that bin.

Pair 6: He's going to leave./He's going to live.

2f 1 a – He wants a sheep for his birthday.

2 b – That's a very small bin.

3 b - Look at these chicks.

4 a – That's a cheap machine.

5 a – What a high heel!

6 b – Don't eat that pill.

3c 1 festival 2 prize-winning 3 interesting 4 chimpanzees

5 gymnastics 6 History 7 terrific 8 beginning

UNIT 4 /æ/ man

2b Pair 2: 1, 2, 2, 1, 1

Pair 3: 1, 1, 2, 2, 2

Pair 4: 2, 1, 1, 2, 2

Pair 5: 1, 1, 1, 2, 2

Pair 6: 2, 1, 1, 2, 1

2d 1 (2) 2 (1) 3 (1) 4 (2) 5 (2) 2e Look at the men./Look at the man.

I'm sending the table./I'm sanding the table.

It's a <u>love</u>ly gem./It's a lovely jam.

We had bread for lunch./We had Brad for lunch.

2f 1 b – I've bought a new pan.

2 a – Did you see the men?

3 b – Did you say 'and'?

4 b – I like the fatter cheese.

5 a – Don't pet the dog.

6 a – These are bedclothes.

3a 1 c 2 a 3 b

1b 2c 3a

3b 2 Amsterdam 3 Allen 4 anchovy, salad sandwich

5 had, map, Africa, had, Saturday 6 bad, absent

7 passenger, Salvador, animals, antelope, alligator

8 crashed, back, advertising, angry 9 contracts, cancelled, management

6(1)

10 have, back, travel, sacked

4c 1b 2c 3a

5 The sound /æ/ is always written with the letter 'a' (angry, taxi).

UNIT 5 /A/ cup

2b Pair 2: 1, 1, 2, 1, 2

Pair 3: 1, 2, 1, 2, 1

Pair 4: 2, 2, 1, 2, 1

Pair 5. 1, 2, 2, 1, 2

Pair 6: 2, 1, 1, 2, 2

2d 1 (2) 2 (1) 3 (1) 4 (2) 5 (1) 6 (2)

2e Pair 2: d) **ooOooOo** There's a <u>hat</u> in the <u>gar</u>den./There's a <u>hut</u> in the

g<u>ar</u>den.

Pair 3: c) **ooOooO** See the <u>tracks</u> on the <u>road</u>./ See the <u>trucks</u> on the

road.

- 4c 1 No, not forty fourteen.
 - 2 No, not ninety nineteen.
 - 3 No, not sixty sixteen.
 - 4 No, not eighty eighteen.
 - 5 No, not thirty thirteen.
- The sound /1/ is usually written with the letter 'i' (finish, window), and with the letter 'y' at the end of a word (very, study).

Some other spellings: 'e' (example, because), 'u' (minute), 'ee' (coffee), 'ay' (Monday).

UNIT 3 /e/ pen

2b Pair 2: 1, 2, 2, 1, 2

Pair 3: 2, 1, 1, 2, 2

Pair 4: 1, 1, 1, 2, 2

Pair 5: 2, 1, 1, 2, 1

Pair 6: 1, 1, 2, 2, 1

2d 1 (1) 2 (1) 3 (2) 4 (2) 5 (2) 6 (1)

2e Pair 1: I need a pin./I need a pen.

Pair 2: That's my bin./That's my Ben.

Pair 3: It's a big tin./It's a big ten.

Pair 4: Where's the pig?/Where's the peg?

Pair 5: There's the bill./There's the bell.

Pair 6: She wants a chick./She wants a cheque.

2f 1 a – Give me another pin, please.

2 b – There's a peg over there.

3 a - I buy them in tins.

4 a – I'll just sit the alarm clock on this shelf.

5 b – He needs a new desk.

6 b – She'll just peck at her food.

jealous (2) help (1) everybody (4) any (2) bench (1) Kevin (2)

America (4) Mexican (3) Emily (3) Ben (1) very (2) bread (1)

Eddie (2)

3c 1d 2b 3f 4a 5g 6e 7c

ex'cept 'exercise ex'pect expe'dition ex'pel ex'periment ex'penditure 'expert ex'pression ex'tend 'extra 'extrovert

The sound /e/ is usually written with the letter 'e' (pen, hotel).

Some other spellings: 'ea' (heavy, ready), 'a' (any, many), 'ie' (friend),

'ai' (again).



Pair 4: b) ooOoo There's a <u>ban</u> on it./There's a <u>bun</u> on it.

Pair 5: a) **oooO** She's got a <u>bag</u>./She's got a <u>bug</u>.

Pair 6: e) **oOooOo** My <u>an</u>kle was <u>injured</u>./My <u>un</u>cle was <u>injured</u>.

2f 1 a – What a dirty cap!

2 b – This hut is too small.

3 b - There's a black bug on the table.

4 a - They live in a mad house.

5 a – I hang my coat on the door.

6 b - The children run quickly.

3c 1 nothing 2 honey 3 brother 4 other

5 lovely 6 does 7 month 8 worry

9 company 10 wonderful

4a 1 N 2 A 3 A 4 N 5 A; words for statement: strong, down

5 The sound /A/ is usually written with the letter 'u'.

Some other spellings: 'oe' (does), 'ou' (cousin), 'o' (many common words with the sound /a/ have this spelling, e.g. words in 3c above; others: love, above, onion, monkey, comfortable, gloves, coloured, London, money)

UNIT 6 /ax/ heart

Minimal pairs A

2b Pair 2: 1, 2, 2, 1, 2

Pair 3: 1, 1, 2, 2, 1

Pair 4: 2, 1, 2, 2, 1

Pair 5: 1, 1, 1, 2, 2

2d 1 (2) 2 (1) 3 (1) 4 (2) 5 (1)

2e Pair 1: What a <u>lovely cap!</u>/What a <u>lovely carp!</u>

Pair 2: He touched his hat./He touched his heart.

Pair 3: It's a farm cat./It's a farm cart.

Pair 4: There's a ban on it./There's a barn on it.

Pair 5: I'll pack the car./I'll park the car.

Minimal pairs B

2b Pair 2: 2, 2, 1, 2, 1

Pair 3: 2, 1, 2, 2, 1

Pair 4: 1, 1, 2, 2, 1

Pair 5: 2, 1, 2, 1, 1

2d 1(1) 2(1) 3(2) 4(1) 5(2)

2e Pair 1: What a beautiful cup!/What a beautiful carp!

Pair 2: There's a <u>prob</u>lem with my <u>hut</u>./There's a <u>prob</u>lem with my <u>heart</u>.

Pair 3: He covered his cut./He covered his cart.

Pair 4: What's in that bun?/What's in that barn?

Pair 5: 'Come down', she said. / 'Calm down', she said.

2f 1 c - He's broken my heart.

2 b - That's a bad cut.

3 a - I gave him a cap.

4 b – There's a mouse in this barn.

5 a – Why don't you come down?

6 a - I don't like Patty's.

3c 1 marvellous 2 fantastic 3 smart 4 fabulous 5 attractive

5 The sound /aː/ is usually written with the letter 'a' (father, ask).

Some other spellings: 'au' (aunt), 'al' (half), 'ear' (heart), 'ar' (star).

UNIT 7 Review

- 1 1 ban 2 bet 3 bud 4 peak 5 party
- 2 1 done, doesn't, does, come, us
 - 2 half, arm, are, aren't, can't
 - 3 people, piece, these, she, need
- 3 3 d 4 b 5 a 6 e
- 4 <u>ad</u>vertising understand Lebanon lemonade sandwich expensive sunglasses fantastic photograph guitar

Additional review task

- Unit 1 cheaper, cheapest, eat, Marguerite's, cheese, please, beef, tea, teas, me, three, Christina, Peter, Janine
- Unit 2 interesting, films, evening, Mrs /misiz/, is, Kim, in, coming, cinema, it's, Children's, film, festival, ill, Bill, we've (weak form of we), tickets, prizewinning, children, listen, is it, gorillas, chimpanzees, Africa, six, Olympic, gymnastics, competitions, big, History, English, Cricket, terrific, pity, miss, kids, begins, fifty, minutes, quick, beginning.
- Unit 3 friends, Emma, Ben, hello /heləu/ or /hələu/, Emily, Eddie, everybody, except, Adele, again /əgen/ or /əgeɪn/, Kevin, Red, Peppers, terribly, ves, better, said, help, yourself, Mexican, bench, French, bread, shelf, get, lemonade, met, yet, very, friendly, spend, America, best, Kerrie, well, jealous, expensive, spent, everything, any, left
- Unit 4 Aaron, Ajax Travel, Amsterdam, Mrs Allen, anchovy, salad, sandwich, contact, Anthony, map, Africa, had, Saturday, bad, habit, absent, passenger, San Salvador, animals, anteater, antelope, alligator, crashed, backup, advertising, programmes, angry, contracts, cancelled, management, have, come back, sacked

Strong forms: He had to ...; He hadn't done the ...; He doesn't have to ...



Unit 5 doesn't, love, honey, Duncan, nothing, unhappy, understand, much, untrue, cousin, Justin, brother, Dudley, funny, one, other, Hunter, lovely, unattractive, utter rubbish, does, just once, month, lunch, mustn't, worry, company, just, shut up, wonderful

Note: but is usually pronounced with the weak form /bət/.

Unit 6 party, bar, laughing, garden, after dark, marvellous, Margaret, glass, Alana.
Tara Darling, Markus Marsh, dancing, grass, stars, Bart, guitar, she can't dance, dancer, photograph, Martin
Note: Strong forms: They are. Here you are.

UNIT 8 /p/ clock

2b Pair 2: 1, 1, 2, 1, 2 Pair 3: 2, 2, 1, 1, 2

> Pair 4: 1, 2, 2, 2, 1 Pair 5: 1, 2, 1, 2, 2

Pair 6: 2, 2, 1, 2, 1

2d 1 (2) 2 (1) 3 (1) 4 (2) 5 (1) 6 (1)

Pair 2: b) **oooOO** He's got a <u>white cat</u>./He's got a <u>white cot</u>.

Pair 3: a) OooO <u>Look</u> for the fax./<u>Look</u> for the fox.

Pair 4: e) **OoooO** Put it in a sack./Put it in a sock.

Pair 5: d) **OoOOo** <u>Turn</u> that <u>tap slowly</u>./<u>Turn</u> that <u>top slowly</u>.

Pair 6: c) **ooOoO** I can <u>see</u> their <u>backs</u>./I can <u>see</u> their <u>box</u>.

2f 1 b – What a pretty little cot!

2 a - He tried to put his head in a sack.

3 b - The top was made of metal.

4 a - Which Pat do you want?

5 a – I liked the baddie in that film.

6 b - Write in block letters.

3c 1 horrible 2 soft 3 strong 4 hot 5 long 6 popular

4b 2 box (command)

3 hot, Mrs Wong (suggestion)

4 washing machine, Robin (suggestion)

5 office (command)

6 shops, Oscar (suggestion)

7 doctor, Bronwen (suggestion)

5 The sound /o/ is written with the letter 'o' (on, stop). Some other spellings: 'a' (want, what), 'au' (because).

UNIT 9 /ɔː/ ball

2b Pair 2: 2, 2, 1, 1, 1

Pair 3: 1, 1, 2, 1, 2

Pair 4: 1, 2, 1, 2, 1

Pair 5: 2, 2, 2, 1, 1

Pair 6: 2, 1, 1, 2, 1

2d 1(2) 2(2) 3(1) 4(2) 5(1) 6(1)

2e Pair 1: Is your name <u>Don</u>?/Is your name <u>Dawn</u>?

Pair 2: This cod was in the sea./This cord was in the sea.

Pair 3: He was shot./He was short.

Pair 4: It's a small pot./It's a small port.

Pair 5: <u>Look</u> for the <u>fox</u>./<u>Look</u> for the <u>forks</u>.

Pair 6: I don't like these spots./I don't like these sports.

2f 1 b – My doctor doesn't like these sports.

2 a – These pots are very dirty.

3 b - Look at that white cord on the water.

4 a - Mr Smith was shot.

5 a – The lion walked towards Tom and Rod.

6 a - I said, 'What a dog!'

4b 1 In the drawer?

2 It's too warm?

3 Georgia?

4 Forty-five forks?

5 A horse?

6 At <u>four</u> in the <u>morning</u>?

7 Orlando? In New York?

8 My fault?

The sound /ɔː/ is written with the letter 'aw' (Dawn), 'or' (cord), 'a' (ball), 'augh' (daughter).

UNIT 10 /v/ book

2b Pair 2: 1, 2, 2, 1, 1

Pair 3: 2, 2, 2, 1, 1

Pair 4: 2, 1, 2, 1, 1

Pair 5: 1, 1, 2, 1, 2

2d 1(1) 2(2) 3(1) 4(2) 5(2)

2e Pair 2: you

Pair 3: I'll

Pair 4: around

Pair 5: me



2f 1 b – That cook is very noisy.

2 a - Lock it up carefully.

3 a - He's my godfather.

4 a - How do you spell 'cod'?

The sound /u/ is usually written with the letters 'oo' (foot, good) or 'u'

(push, put).

Other spelling: 'o' (woman).

UNIT 11 /uz/ boot

2b Pair 2: 1, 1, 1, 2, 2

Pair 3: 2, 1, 1, 2, 1

Pair 4: 2, 2, 1, 2, 1

Pair 5: 2, 1, 1, 2, 1

2d 1 (2) 2 (1) 3 (1) 4 (1) 5 (1)

2e waterproof boots

a wind-proof jacket

childproof containers

an <u>ov</u>enproof <u>dish</u>

a waterproof coat

a <u>bull</u>et-proof <u>vest</u>

2f 1 a – Look, I want you to come here.

2 a - That's full.

3 a - Did you say 'Pull'?

4 b - That's a foolish skirt.

5 b - He wooed Mary.

3c GIRLS: (2) noon, Luke

MISS LUKE: (4) noon, learn, cook, soup

(5) turn, pu, look, un, two

LUCY: (2) cuse, Luke

MISS LUKE: (1) Yes

LUCY: (2) chew, shoe

MISS LUKE: (5) who, chew, floor, you, Lu

LUCY: (2) No, Su

MISS LUKE: (1) Who

LUCY: (2) Su, Duke

SUSAN: (3) me, stu, Ju

JULIE: (1) you

SUSAN: (8) was, me, my, mouth's, full, chew, Look, Luke

JULIE: (4) Stop, hair, Su, you

SUSAN: (1) <u>YOU</u> JULIE: (1) <u>YOU</u>

MISS LUKE: (11) <u>use, me, you, two, tin, rude, stay, school, stead, go, pool</u> The sound /uː/ is usually written with the letters 'u' (music) or 'oo' (food).

Some other spellings: 'o' (do), 'ou' (you), 'ui' (fruit), 'oe' (shoe), 'ew' (new), 'wo' (two), 'ough' (through).

UNIT 12 /3:/ girl

5

Minimal pairs A

2b Pair 2: 1, 2, 2, 2, 1

Pair 3: 1, 1, 2, 2, 1

Pair 4: 1, 2, 2, 1, 2

2d 1 (1) 2 (2) 3 (1) 4 (1)

2e Pair 1: She's got four./She's got fur.

Pair 2: It's a torn sign./It's a turn sign.

Pair 3: I wouldn't like warm soup./I wouldn't like worm soup.

Pair 4: He's a fast walker./He's a fast worker.

Minimal pairs B

2b Pair 2: 1, 1, 2, 1, 2

Pair 3: 1, 1, 1, 2, 2

Pair 4: 2, 2, 1, 2, 1

2d 1 (1) 2 (2) 3 (1) 4 (2)

2e Pair 1: The <u>sign</u> says <u>ten</u>./The <u>sign</u> says <u>turn</u>.

Pair 2: Look at it, Ben./Look at it burn.

Pair 3: It's a <u>col</u>ourful <u>bed</u>./It's a <u>col</u>ourful <u>bird</u>.

Pair 4: It's the west wind./It's the worst wind.

Minimal pairs C

2b Pair 2: 2, 2, 1, 2, 1

Pair 3: 1, 1, 2, 1, 2

Pair 4: 1, 1, 2, 2, 2

2d 1 (1) 2 (2) 3 (2) 4 (1)

2e Pair 1: Fabulous fun./Fabulous fern.

Pair 2: Look at that bun./Look at that burn.

Pair 3: That's a tiny little bud./That's a tiny little bird.

Pair 4: There's a gull on the beach./There's a girl on the beach.

- 2f 1 a That's a very small bed.
 - 2 b He's got a lot of buns.
 - 3 a That's a very long ward.
 - 4 a Why don't you walk faster?
 - 5 b She always wears shirt dresses.
 - 6 b His name's John ... er ... Thomas, I think.
- 4b 2 not sure
 - 3 expects agreement
 - 4 not sure
 - 5 expects agreement
 - 6 expects agreement
- The sound /3:/ is usually written with the letters 'ur' (turn), 'or' (worm), 'ir' (bird) or 'er' (fern).

UNIT 13 /a/ a camera

- 3c la 2b 3b 4b 5a 6b
- 4b A: I'm going to the library.
 - B: Can ya buy samething fa me at the newsagant's?
 - A: Bot the newsagont's is a mile from the library
 - B: No. Not that newsagant's. Not the one that's next to the fish and chip shop. I mean the one that's near the butchers.
 - A: Oh, yes. Well, what do yo want?
 - B: Same chocolates and a tin af sweets and an address book.
- The sound /ə/ is usually written with the letters 'a' (again, woman), 'o' (today, police), 'e' (open, quiet), 'er' (water, mother).

Some words have the sound /ə/ when they are weakly stressed in a sentence, and are written with 'a' (am, a, an, and, as, at, shall), 'o' (for, from of, to) and 'e' (the, them).

UNIT 14 REVIEW

- 1 1 pull 2 fall 3 could 4 word
- 2 1 were, burn, early, shirt, worst
 - 2 torn, water, all, four, talk
 - 3 shoe, two, through, super, do
 - 4 full, cook, would, look, good
- 3 1 2 3 4 5 6

Additional review task

Unit 8 Onwash, wrong, Mrs Bloggs, want, holiday, horrible, job, washing, socks. bottle, soft, strong, lots, hot, long, often, sorry, got, wants, popular

Unit 9 sports, report, four, morning, Roarers, football, York, Laura Short, reporter, airport, all, footballers, walking, towards, George Ball, awful, score, fortyfour, fault

/fo:lt/ or /folt/, forwards, always, falling, ball

Unit 10 book, Mr Cook, could, put, bookshelf, full, cookery, shouldn't (should here is the weak form /∫od/), look, took, foot, good

Note: room, bedroom can also be pronounced /ru:m/.

Unit 11 two, rudest, students, school, afternoon, Miss Luke, soup, computers, unit, twenty-two, excuse me, Lucy, chewing gum, shoe, who (strong form), threw, you (strong form), Susan Duke, Julie, excuse, continue, rudeness, pool

Unit 12 worst, nurse, thirsty, hurts, dirty, shirts, work, early, er, Turner, weren't (strong form), were (strong form), Thursday, Sherman, Sir Herbert, Colonel Burton, world

Unit 13 See Key for 4b on page 196.

UNIT 15 /ei/ male

2b Pair 2: 1, 1, 1, 2, 1

Pair 3: 2, 1, 1, 2, 1

Pair 4: 1, 2, 1, 2, 1

Pair 5: 2, 2, 1, 1, 2

Pair 6: 1, 1, 2, 2, 1

2d 1 (2) 2 (1) 3 (2) 4 (2) 5 (1) 6 (1)

2e Pair 1: What an <u>aw</u>ful <u>pen!/What an aw</u>ful <u>pain!</u>

Pair 2: The <u>dog's</u> in the <u>shed</u>./The <u>dog's</u> in the <u>shade</u>.

Pair 3: It's a difficult edge./It's a difficult age.

Pair 4: Just wet./Just wait.

Pair 5: Test this food./Taste this food.

Pair 6: That's too much pepper./That's too much paper.

2f 1 a – This student has a very bad pen.

2 a - Let's sit in the shed.

3 a – Please give me some more pepper.

4 b - The children were late out from school.

5 a – Her letter writing is very good.

6 a - Open the door and get ready to leave.

4b 2 To<u>day</u>?

3 Eighty-eight

4 Going away?

5 By plane?

6 To Spain?

7 Me?

The sound /eɪ/ is usually written with the letters 'a' (take), 'ay' (day) or 'ai' (wait).

Some other spellings: 'ey' (grey), 'ea' (break), 'eigh' (eight).

UNIT 16 /ai/ fine

2b Pair 2: 2, 2, 1, 2, 1

Pair 3: 1, 1, 2, 2, 1

Pair 4: 2, 1, 2, 1, 2

Pair 5: 1, 1, 2, 1, 2

Pair 6: 1, 2, 2, 1, 2

2d 1 (2) 2 (1) 3 (1) 4 (2) 5 (2) 6 (1)

2e Pair 1: That was a good bar./That was a good buy.

Pair 2: What a noisy bark./What a noisy bike.

Pair 3: He loves his Pa./He loves his pie.

Pair 4: It's got two R's./It's got two eyes.

Pair 5: It's a cart./It's a kite.

Pair 6: Check the heart./Check the height.

2f 1 a – I want a new cart.

2 b - The old lady was dining.

3 a – What a big star!

4 b - She has a good life.

5 a - This leather's hard.

6 b – Do you like pie?

3c 1 nice 2 iced 3 type 4 bike 5 mobile 6 library 7 tonight

8 Friday 9 climbing 10 spider

The sound /aɪ/ is usually written with the letters 'i' (time) or 'y' (sky).

Some other spellings: 'igh' (high), 'ey' (eye), 'ie' (lie), 'uy' (buy).

UNIT 17 /or/ boy

2b Pair 2: 2, 1, 2, 2, 2

Pair 3: 1, 1, 2, 1, 2

Pair 4: 2, 2, 2, 1, 1

Pair 5: 1, 2, 2, 1, 1

2d 1 (2) 2 (1) 3 (2) 4 (1) 5 (2)

2e Pair 1: It's <u>all</u> there./It's <u>oil</u> there.

Pair 2: It's a ball on his head./It's a boil on his head.

Pair 3: Look at that golden corn./Look at that golden coin.

Pair 4: The paper tore./The paper toy.

Pair 5: Hear the engine roar./Hear the engine, Roy.

```
2
            1 b – I found this coin in the garden.
            2 b – The little boy was boiling with anger.
            3 a - Look! It's all on the floor.
            4 a – Aw! You've broken that glass.
            5 b – He's a terrible boy.
             6 a – Did you put all of it in the salad?
 4a
             annoying
                                  unemployment
                                                      oyster
             employer
                                  appointment
                                                      enjoy
             poisonous
                                  destrover
                                                      ointment
             moist
                                  embroidery
                                                      toilet
             disappointed
                                  join
 4b
             Disappointed / disappointed and unemployment / Animploimant/ have
             secondary stress on the first syllable. The main strong stress is on the third
             syllable.
 5
             The sound /ɔɪ/ is written with the letters 'oi' (noise) or 'oy' (boy).
 UNIT 18 /au/ house
 2b
             Pair 2: 1, 1, 2, 2, 1
             Pair 3:
                     1, 2, 1, 2, 1
             Pair 4:
                     2, 1, 2, 1, 1
             Pair 5:
                    1, 1, 2, 1, 2
2d
             1(2)
                     2(2)
                             3(1)
                                     4(1)
                                             5(1)
2e
             Pair 1: It's the best car./It's the best cow.
             Pair 2: It was a long bar./It was a long bow.
             Pair 3: Her bra was wrinkled./Her brow was wrinkled.
             Pair 4: There's beautiful grass here./There's beautiful grouse here.
             Pair 5: 'Arch!' he said loudly. / 'Ouch!' he said loudly.
2f
             1 a – The bus drove into the car.
             2 a - There's a lot of grass near the farm.
             3 b - Her brow was white.
             4 a - 'Ha!' he said loudly.
             5 b - 'Ow!' he said, 'You hit me.'
             6 b – Near the mountain there is a little town.
3b
             pronouncing shouting; Calm Sit; town brown; down out; Now? How?;
             on the mountain in the town
4b
             1 c
                   2 a
                          3 b
                                 4 f
```

5 d

5 d

3 b

4 a

4d

5

1 e

2 c

6 e

The sound /au/ is written with the letters 'ou' (about) or 'ow' (down).



UNIT 19 /อบ/ phone

Minimal pairs A

2b Pair 2: 1, 1, 2, 1, 2

Pair 3: 2, 1, 1, 2, 2

Pair 4: 1, 1, 1, 2, 2

Pair 5: 1, 2, 2, 1, 2

Pair 6: 2, 2, 1, 1, 2

2d 1 (2) 2 (1) 3 (2) 4 (1) 5 (2)

2e Pair 1: It's a large <u>burn</u>./It's a large <u>bone</u>.

Pair 2: It's a green fern./It's a green phone.

Pair 3: That's my Bert./That's my boat.

Pair 4: I work early./I woke early.

Pair 5: He likes flirting./He likes floating.

Minimal pairs B

2b Pair 2: 1, 1, 2, 2, 2

Pair 3: 1, 2, 1, 2, 2

Pair 4: 2, 2, 1, 1, 1

Pair 5: 1, 1, 2, 2, 2

2d 1(1) 2(2) 3(2) 4(1) 5(1)

2e Pair 1: Gino's <u>caught</u>./Gino's <u>coat</u>.

Pair 2: It's a nought./It's a note.

Pair 3: We had a bought picnic./We had a boat picnic.

Pair 4: It's my jaw./It's my Joe.

Pair 5: Give me the <u>ball</u>./Give me the <u>bowl</u>.

2f 1 a – They have a nice green fern in the hall.

2 a – You can have coffee. Or do you want tea?

3 b – It's a very heavy bowl.

4 a – Don't burn the chicken.

5 a – I walk early in the morning.

4a old: cold, sold, hold, told, gold

hole: bowl, stole

4b Across: 1 lonely 2 won't 3 no 4 go 5 pillow Down: 1 low 2 on 3 no 4 go 5 yellow

The sound /əu/ is usually written with the letters 'o' (go, old), 'oa' (boat) or 'ow' (know).

UNIT 20 /1ə/ year

2b Pair 2: 1, 2, 2, 2, 1

Pair 3: 2, 1, 2, 1, 2

Pair 4: 1, 1, 2, 1, 1

Pair 5: 2, 1, 1, 2, 2

2d 1 (1) 2 (1) 3 (2) 4 (2) 5 (1)

Pair 1: That <u>E's</u> too big./That <u>ear's</u> too big.

Pair 2: It's a small bee./It's a small beer.

Pair 3: This tea tastes salty./This tear tastes salty.

Pair 4: It's an old pea./It's an old pier.

Pair 5: He has a black bead./He has a black beard.

2f 1 b – I've just swallowed a beer.

2 a – The tea fell on the floor.

3 a - What a funny bead!

4 b – That's a very unusual pier.

5 a – There should be two 'E's and you've only got one.

6 b - How are you, dear?

3c 1 beer 2 year 3 clear 4 mountaineer 5 beard 6 beer 7 hear

8 Cheers

4b He can hear jus too.

Dear_old Mrs Lear_is here_in the kitchen.

This mountaineer_always spends some time each year_in the mountains.

5 The sound /19/ is usually written with the letters 'ea' (dear, ear).

Other spellings: 'ere' (here).

UNIT 21 /ea/ chair

2b Pair 2: 1, 2, 2, 2, 1

Pair 3: 2, 2, 1, 1, 2

Pair 4: 2, 1, 2, 1, 2

Pair 5: 1, 1, 1, 1, 2

Pair 6: 2, 1, 1, 2, 2

2d 1 (1) 2 (2) 3 (2) 4 (2) 5 (1) 6 (1)

Pair 1: The ear isn't good./The air isn't good.

Pair 2: It's a sweet beer./It's a sweet bear.

Pair 3: That's an old pier./That's an old pear.

Pair 4: How do you spell 'hear'?/How do you spell 'hair'?

Pair 5: That's a tear./That's a tear.

Pair 6: 'Three cheers!' he said. /'Three chairs!' he said.

- 2f 1 a 'Three cheers', he said.
 - 2 b There was a small bear on the table.
 - 3 a That's a very big pier.
 - 4 a Look! It's here.
 - 5 a Can I borrow your pen, please, Dan, dear?
 - 6 b He said her name but it wasn't Claire.
- 4b There it is.

They're under a table.

I've looked everywhere in the house.

5 The sound /eə/ is usually written with the letters 'are' (square) or 'ere' (where).

Other spellings: 'eir' (their), 'ear' (wear).

UNIT 22 REVIEW

- 1 1 buy b here c air d weigh e toe
- 2 1 page, weight, pain
 - 2 shy, frightened, sigh
 - 3 how's, owl, found
 - 4 home, snow, though
 - 5 their, they're, stare
- We're looking for a builder or an architect, Adler and Anderson.
 - 2 Where are their offices?
 - 3 They're over there, aren't they?
 - 4 Are you an engineer or an architect, Mr_Adler?
 - 5 I'm a structu<u>r</u>al enginee<u>r</u> and this is Blai<u>r</u> Anderson, ou<u>r</u> architect.
- 4 <u>time</u>table to<u>day cy</u>cling <u>horse riding appoint</u>ment <u>snow</u>ball <u>atmosphere nowhere work it out turn it down</u>

Additional review task

- Unit 15 railway, station, Mr Grey, waiting, train, late, ages, eight eighteen, Baker, afraid, made, mistake, timetable, changed, April, May, today, say
- Unit 16 Heidi, Caroline, Nigel, typing, smiling, Hi, nice, silence, like, iced, ninetynine, type, mind, Friday, bike, riding, sometimes, mobile, Riley, five, librar nineteen, High, bye, tonight, drive, climbing, Miles, right, behind, spider
- Unit 17 Joyce Royal, Rolls Royce, noisy, employed, boy, Roy Coyne, noise, annoying oil, pointing, boiling, spoilt, destroyed, disappointing, voice, toy, appointment
- Unit 18 mouse, house, shouting, loudly, found, ow, down, frown, brown, round, around, lounge, ground, couch, now, out, how, upside down, somehow, town, Mrs Brown

Note: our, ours are also pronounced /a:/, /a:z/.

- Unit 19 snow, October, Joe Jones, woke, ago, hello, oh, Joanna, window, no, closed, going, go, don't, over, joking, OK, coat, snowball, throw, nose
- Unit 20 bearded, mountaineer, Mr Lear, Austria, beer, here, dear, idea, year, atmosphere, clear, windier, beard, nearly, disappeared, hear, cheers
- Unit 21 pair, hairclips, Claire, they're, carefully, everywhere, nowhere, anywhere, upstairs, downstairs, there, square, Mary, wearing, hair, where's, chair.



Section B Consonants

Making English sounds

1	1 unv.	2 unv.	3 v.	4 unv.
	5 v.	6 unv.	7 v.	8 v.
	9 unv.	10 v.	11 unv.	
2	1 d 2 i 3	31 4a 5c 6k	7e 8g 9b	10 h 11 j 12 f
3	1 b 2 c	3a 4f 5d 6g	7 e	

UNIT 23 /p/ pen							
3c	2 pocket 3 pota	to 4 pepper 5	past 6 policeman				
	b stop c cup	d help e dropped	d f upstairs				
4a	a <u>pin</u>	a <u>pen</u> cil	a paper <u>plate</u>				
	a <u>pen</u>	a <u>post</u> card	a <u>pepp</u> er pot				
	a <u>pear</u>	a <u>pic</u> ture	a <u>plas</u> tic <u>spi</u> der				
	some <u>soap</u>	a <u>car</u> pet	a pi <u>a</u> no				
	a <u>pipe</u> a <u>spoon</u>	a <u>pupp</u> y an <u>a</u> pple	an ex <u>pen</u> sive <u>pres</u> ent for <u>Poppy</u>				
5	The sound /p/ is written with the letters 'p' (paper, shop) or 'pp' (happy, shopping).						

UNIT 24 /b/ baby

9.1 2	, rer Bub ,				
2b	Pair 2: 1, 1, 2, 1, 2				
	Pair 3: 1, 1, 2, 2, 2				
	Pair 4: 2, 2, 1, 1, 2				
	Pair 5: 1, 2, 1, 1, 2				
	Pair 6: 1, 2, 2, 1, 2				
2d	1 (1) 2 (1) 3 (1) 4 (2) 5 (2)				
2e	Pair 1: It's a <u>use</u> ful <u>pin</u> ./It's a <u>use</u> ful <u>bin</u> .				
	Pair 2: <u>Pen</u> , please!/ <u>Ben</u> , please!				
	Pair 3: Look at the yellow pear./Look at the yellow bear.				
	Pair 4: It's an old cap./It's an old cab.				
	Pair 5: What a <u>live</u> ly <u>pup</u> !/What a <u>live</u> ly <u>pub</u> !				
	Pair 6: Do you <u>like Poppy</u> ?/Do you <u>like Bobb</u> y?				
2f	1 b – That's a very small bin.				
	2 a – My friend's name is Poppy.				
	3 a – That pup is very noisy.				

2 a - My friend's name is Poppy.
3 a - That pup is very noisy.
4 a - It's a pig house.
5 b - Put it on the horse's back.
6 a - What a lovely peach!

				- Date			
3c	Bob job pub	cab proverb					
4b	1 handbag	2 football	3 ping pong ball	4 shopping bag			
	5 hairbrush	6 paintbrush	7 postcard	8 birthday card			
	9 policeman	10 postman					
4c	shopkeeper	pet shop,	hip pocket	blood bank			
	blackboard bathrobe	beach ball backpack	bookshop baseball	bus stop peppermint			
5		-	s 'b' (cab) or 'bb' (ca				
		recon with the letter	o b (cab) or bb (ca	bbie).			
UNIT 25	/t/ table						
3a	travel agent (LQ)	twenty-two (QLL)	0	tudent (LQ)			
	important (LQ) department store (QQL) tomatoes (LL) toilet (LQ)						
	to (L) skirts (Q) exactly (Q) cafet	basement (Q) teria (L) tomatoes	-	cket bat (QQ) tell (L)			
	top (L) Thai (L)	time (L) next (ten (L)			
3b	2 Thai 3 tomato			time			
	b fruit c next		staurant f cricket	bat g exactly			
4c	1 Which floor is the	e <u>res</u> taurant on?	new				
	2 Which floor is the restaurant? old						
	3 What's on the next floor?						
	4 Where can I buy a <u>hat</u> ? new						
	5 Where's the sport's department? old						
	6 Which floor is the toilet?						
	7 Where's the <u>trav</u> el	-	new				
	8 Where's the super		old				
5			't' (sit) or 'tt' (sitting	g).			
	Other spelling: 'th'	(Thai).					
UNIT 26	/d/ door						
2b	Pair 2: 1, 1, 2, 1, 2						
	Pair 3: 2, 2, 2, 1, 1						
	Pair 4: 1, 2, 1, 2, 2						
	Pair 5: 2, 2, 1, 1, 2						
	Pair 6: 2, 1, 2, 2, 1						
2d	1 (2) 2 (1) 3 (2)) 4 (1) 5 (2)	6 (1)				
2e	Pair 1: You <u>too</u> ?/You <u>do</u> ?						
	Pair 2: You <u>sent</u> the <u>e</u> mails?/You <u>send</u> the <u>e</u> mails?						
	Pair 3: Is the <u>red cart hers?</u> /Is the <u>red card hers</u> ?						
	Pair 4: Can he write well?/Can he ride well? Pair 5: Does this train smell?/Does this drain smell?						
	Pair 6: Is there a <u>trunk</u> outside?/Is there a <u>drunk</u> outside?						

2f 1 b – I don't like riding.

2 a - That's a nice cart.

3 a - He bought a bat, racquet and some balls.

4 b – I send all the parcels by air mail.

5 a – That's the worst sight.

6 b – I want to dry this shirt

The sound /d/ is louder here before a vowel.

nobody (L) darling (L) bad (Q) cards (Q) Daisy (L) date (L) played (Q) dancing (L) listened (Q) don't (L) phoned (Q) tried (Q) today (L) rained (Q)

3b 2 darling 3 date 4 nobody 5 today 6 don't 7 dancing b bad c phoned d played e cards f listened g tried

The sound /d/ is written with the letters 'd' (day) or 'dd' (midday).

UNIT 27 /k/ key

5

They are all statements. The intonation goes down. The first four sentences have an adjective and a noun. The most important word for the speaker's meaning is the last one.

It's a hairy coat.

He's got a lovely coal.

It's a brilliant class.

She's got a strong back.

It's <u>crew</u>ing.

3a /k/ is louder before a vowel and the two words join together.

1/ks/ 2/kt/ 3/kw/ 4/kl/ 5/kr/

milk (Q) cuckoo (LL) like (Q) next (Q) Kate (L) fork (Q) make (Q) American (L) carved (L) call (L) coffee (L) plastic (Q) course (L) cream (L)

3b 2 Call 3 Kate 4 cream 5 American 6 carved 7 course 8 Cuckoo

b milk c make d fork e next f plastic

4b 1 It's an electric cuckoo clock.

2 It's a plastic key ring.

3 It's a dirty egg whisk.

4 It's a dirty cola bottle.

5 It's an expensive cream cake.

6 It's a comfortable car coat.

7 It's a black address book.

The sound /k/ is written with the letters 'k' (ask), 'ke' (like), 'ck' (back), 5 'c' (can), 'qu' (question), 'x' (taxi). Other spelling: 'sch' (school). UNIT 28 /g/ girl Pair 2: 1, 2, 2, 1, 2 2b Pair 3: 2, 2, 2, 1, 1 Pair 4: 1, 1, 2, 2, 2 Pair 5: 1, 2, 1, 2, 1 2d 1(2)2(1) 3(2) 4(1)5(1)2e Pair 1: It's a hairy coat./It's a hairy goat. Pair 2: He's got a lovely curl./He's got a lovely girl. Pair 3: It's a brilliant class!/It's a brilliant glass! Pair 4: She's got a strong back./She's got a strong bag. Pair 5: It's crowing./It's growing. 2f 1 b – That man looks like a gold fish. 2 a – There's a fly on your back. 3 a - My grandmother bought a Dutch clock. 4 a - What a beautiful curl! 5 b – There's a green frog in the garden. 6 b – The detective was looking for a good glue. 3a The sound /g/ is louder before a vowel. computer postcard weekend catch cut camp couple Carol Craig 3c 2 Glasgow, beginning, August 3 Carol, catch, gossip 4 computer, games, girls 5 guess, weekend 6 postcard, Portugal 7 Greece, camp, garden 8 cut, grass 4 1/gz/2 /gl/ 3 /gr/ 5 The sound /g/ is written with the letters 'g' (big) or 'gg' (bigger). **UNIT 29** REVIEW 1 1 tore 2 Bill 3 pay 4 key 5 do 2 1 strong, retry, distrust, entrance, electric 2 enclosed, class, clothes, chocolate, quickly

3 appreciate, impressive, probably, present, prawn

3 combed

cafeteria

American

4 pushed

photographer's

<u>some</u>body

5 shouted

a po<u>lice</u>man

a green coffee cup

2 filled

remember

a paper <u>plate</u>

3

4

1 emptied

telephone

a postcard

Additional review task

- Unit 23 passports, please, Tupman, airport, plane, Paris, Poppy, stupid, put, pocket. pen, pencil, pipe, postcard, envelope, stamp, pin, stop, perhaps, plastic, newspaper, apple, pear, plastic, cup, spoon, paper, plates, piece, potato pie. pepper pot, pulling, Peter, people, impatient, help, dropped, past, upstairs. policeman
- Unit 24 birthday, Barbara, Bob, somebody, blouse, beautiful, blue, butterflies, big, black, buttons, Ruby, buy, brother, book, birds, remember, terribly, been, busy, job, pub, cab, cabbie, about, but, remember, proverb, better
- Unit 25 department store, customer, assistant, want, to, skirt, skirts, upstairs, next, get, Thai, cafeteria, first, fruit, next, counter, left, tins, tomatoes, try, supermarket, basement, tell, travel, agent's, it's, right, restaurant, cricket, bat, get, sports, equipment, take, lift, department, top, telephone, twelfth, opposite, photographer's, what's, time, exactly, twenty-two, minutes, ten
- Unit 26 damaged, Daisy, David, darling, did, do, yesterday, date, didn't, rained, day, and, had, bad, cold, decided, phoned, nobody, answered, repaired, today, don't, Donald, Dianne, dancing, didn't, stayed, played, cards, Jordan, listened, radio, studied, told, tried
- Unit 27 cuckoo, clock, like, cream, coffee, Kate Clark, call, Karen Cook, OK, thanks, milk, cream cakes, thank, make, take, cake fork, excuse, next, bookshelf, electric, American, plastic, carved, exactly, six, o'clock, quiet, course, look fantastic, exciting, clever
- Unit 28 Craig, Maggie, Greg, Glasgow, beginning, August, giggling, gossip, got together, games, girls, guess, Portugal, going, go, Greece, garden, grateful. grass

UNIT 30 /s/ sun

- That <u>Sue</u> was a<u>ma</u>zing.
 - It's pronounced /siz/.

Sip it slowly.

I heard a bus.

I want the big piece.

What's the price?

- 4b 2 In winter let's ski in the snow.
 - 3 Sam takes_such good photographs.
 - 4 Sarah laughs silently.
 - 5 In summer let's sail into the sunset.
 - 6 Sue likes some cats.
 - 7 Lucas sends lots of text messages.
 - 8 Is Chris such a cheapskate?
- The sound /s/ is written with the letters 's' (bus), 'ss' (boss), 'x' (box), 'ce' (price).

UNIT 31 /z/ zoo

2b Pair 2: 1, 2, 2, 2, 1 Pair 3: 2, 2, 1, 2, 1 Pair 4: 2, 1, 2, 1, 2

Pair 5: 1, 1, 2, 2, 2

Pair 6: 1, 2, 1, 2, 1

2d 1 (1) 2 (1) 3 (2) 4 (2) 5 (1) 6 (2)

2f 1 b – I heard a buzz.

2 a – Sip it slowly.

3 a – What's the price?

4 b – I only have a few pens.

5 b – 'Help, please!' he shouted.

6 a – He lived in a town called Sackville.

3a 1/s//z/ 2/s//z/ 3/s//z/ 4/s//z/ 5/s//z/ 6/s//z/ 7/z//s/

8 /s/ /z/ 9 /s/ /s/ 10 /z/ /z/

2 j (other possible answers are d and k) 3 k 4 h 5 g 6 i 71

8a 9d 10c 11b 12e

5 The sound /z/ is written with the letters 'z' (zoo), 's' (dogs), 'x' (example).

UNIT 32 /ʃ/ shoe

2b Pair 2: 1, 1, 2, 1, 2

Pair 3: 1, 2, 2, 1, 1

Pair 4: 1, 1, 1, 2, 1

Pair 5: 1, 2, 2, 1, 2

Pair 6: 2, 2, 1, 2, 1

2d 1 (2) 2 (2) 3 (1) 4 (2) 5 (1) 6 (1)

2e

Pair 1: 1 is third./She is third.

Pair 2: I <u>like Sue's./I like shoes</u>.

Pair 3: Sip it carefully./Ship it carefully.

Pair 4: Look at that ass./Look at that ash.

Pair 5: He won't sew it./He won't show it.

Pair 6: 'Puss!' he shouted./'Push!' he shouted.

2f 1 a – Those are Sue's.

2 b - Look at that dirty ash.

3 a – 'Puss!' he shouted.

4 b – The mice lived in a shack.

5 a – I'm going to buy some new seats.

6 a - Tom should save.

3c 1 a, b, c, d, j

2 h

3 e, f, g

4 i

4b 2 Danish ships

3 Scottish sheep

4 Swedish shampoo

5 French champagne

6 Irish sheets

7 Polish shirts

8 Finnish shorts

9 Turkish sugar

10 Spanish shoes

The sound $/\int /$ is written with the letters 'sh' (shop).

Other spelling: 'ch' (champagne).

UNIT 33 /3/ television

2c She also has a casual job doing sports massage.

She does sports massage occasionally, not every day.

Yesterday Michelle saw a collision outside the shoe shop.

She was measuring a shoe for a customer.

An <u>ambulance took two injured people to casualty.</u>

5 The sound /3/ is written with the letter 's' (usual, decision).

Other spelling: 'g' (garage).

UNIT 34 /ts/ chip

2b Pair 2: 1, 1, 2, 2, 1

Pair 3: 2, 2, 2, 1, 1

Pair 4: 2, 1, 2, 1, 2

Pair 5: 1, 1, 1, 2, 2

D: 0 0 1 0 0 1

Pair 6: 2, 1, 2, 2, 1

2d 1 (1) 2 (2) 3 (1) 4 (1) 5 (2) 6 (2)

2e Pair 1: We <u>like ships./We like chips.</u>

Pair 2: This is a sheep farm./This is a cheap farm.

Pair 3: It's a sherry trifle./It's a cherry trifle.

Pair 4: I'll buy this shop./I'll buy this chop.

Pair 5: I couldn't cash it./I couldn't catch it.

Pair 6: He's washing the television./He's watching the television.

2f 1 b – That's a very expensive chop. 2 b - Would you like cherry or orange? 3 a - He's washing the television. 4 a – There are too many ships here. 5 a - I fell down and cut my shin. 6 b – I want to choose, please. 3c (2) ... mor ... Church (5) ... mor ... Charles ... chops ... chil ... lunch (2) Chump ... shoul (4) ... four ... shou ... small ... chick (3) ... like ... choose ... chick (2) Which ... chea (4) This ... chea ... lic ... chick (8) How ... much ... that ... have ... cash ... pay ... cred ... card (2) ... course ... Church 5 The sound /t f/ is written with the letters 'ch' (church). Other spelling: 'tch' (kitchen), 't' (question). UNIT 35 /d3/ January 2b Pair 2: 1, 1, 2, 2, 2 Pair 3: 1, 2, 2, 2, 1 Pair 4: 2, 1, 2, 1, 1 Pair 5: 2, 2, 1, 2, 1 Pair 6: 1, 1, 2, 1, 2 2d 1(2)2(1)3(2)4(1) 5(1) 6(2)2e Pair 1: It's a cheap type of car./It's a jeep type of car. Pair 2: Are you choking?/Are you joking? Pair 3: A land full of riches./A land full of ridges. Pair 4: Do you like cherries?/Do you like Jerry's? Pair 5: I want a larch tree./I want a large tree. Pair 6: Do I write 'H' here?/Do I write age here? 2f 1 a – I don't want you to choke. 2 b – She planted a large tree in the garden. 3 a – I don't like those cheap kinds of cars. 4 b – This is my new watch, Jane. 5 a – It's chilly in the garden. 6 b - The crowed jeered when he finished speaking. 3b1 village 2 January 3 dangerously 4 manager 5 bridge 6 passenger 7 damaged 8 jokes

4b Across: 1 church 2 jam 3 jar 4 choc 5 chess 6 tor 7 such Down: 1 chicken 2 Jock's 3 just 4 reach 5 ok 6 larger

The sound /dʒ/ is written with the letters 'j' (joke), ge (age), 'dge' (edge).

UNIT 36 REVIEW

- 1 1 zoo 2 jam 3 so 4 she 5 chap
- 2 1 chance, inside, answer, instructions (second and third letters but not the last two letters), ancestors
 - 2 range, sponge, stranger, exchange, lounge
 - 3 intonation, electrician, expansion, Russian, fashion
- 3 1 kisses 2 sings 3 bicycles 4 Luke's 5 books
- 4 1 2 3 4 5 6 7 8 9 10

Additional review task

- Unit 30 it's, expensive, let's, seaside, Saturday, sweetie, yes, sailing, water-skiing, that's exciting, just, sit, sun, swimming, instead, stay, Six Star, spend, Sunday, sensible, Sue, sleep, outside, sand, smallest, possible, sum, Sam Smith, such, cheapskate
- Unit 31 Zena, Susan, workers, busy, parcels, Susan's, smells, Lazarus, something's, does, says, contains, isn't, animals, noise, is, buzzing, buzzes, Zzzzzzzzzzzzzzzzzz, those, bees, parcels, surprising, amazing, zoo
- Unit 32 special, washing, machine, Mrs Marsh, Mr Shaw, shop, machines, Swedish, English, show, washes, shall, demonstration, sheets, shirts, shut, push, shouldn't, shake, should, finished, shrunk, wish, sure
- Unit 33 television, treasure, unusual, collision, casual, Asia, measure, garage, pleasure
- Unit 34 butcher's, Charles Cheshire, cheerful, charming, butcher, Mrs Church, chops, children's, lunch, chump, chicken, choose, which, cheaper, cheapest, much
- Unit 35 dangerous, bridge, Jerry, John, Just, village, jeeps, January, George, larger, dangerously, ginger-haired, manager, agency, jokes, injured, edge, passenger, damaged, jail

UNIT 37 /f/ fan

Minimal pairs A

- 2b Pair 2: 1, 1, 2, 2, 2
 Pair 3: 2, 1, 1, 2, 1
 Pair 4: 1, 1, 2, 1, 2
 Pair 5: 2, 2, 2, 1, 1
 Pair 6: 1, 1, 2, 1, 2
- **2d** 1 (1) 2 (2) 3 (2) 4 (2) 5 (1) 6 (1)

Pair 1: It's a sharp pin./It's a sharp fin. 2e Pair 2: <u>Peel</u> this <u>orange</u>./<u>Feel</u> this <u>orange</u>. Pair 3: There's no pork here./There's no fork here. Pair 4: The sign said 'Pull'./The sign said 'Full'. Pair 5: Snip these flowers./Sniff these flowers. Pair 6: He showed me his palm./He showed me his farm. Minimal pairs B 2b Pair 2: 2, 1, 2, 1, 2 Pair 3: 1, 1, 2, 2, 1 Pair 4: 2, 2, 1, 2, 1 Pair 5: 1, 1, 2, 1, 1 Pair 6: 1, 2, 2, 1, 2 2d2(2)3(2)1(1)4(1) 5(2)6(1)2e Pair 1: Hold this paper./Fold this paper. Pair 2: I like heat on the back./I like feet on the back. Pair 3: That sign said 'Hill'./That sign said 'Fill'. Pair 4: This heel's different./This feels different. Pair 5: This is honey./This is funny. Pair 6: It's got a little hole./It's got a little foal. 2f 1 b – That's a long fin. 2 a – Peel this potato, please. 3 b – She walked round the garden sniffing flowers. 4 b - Please feel this shoe. 5 a – We don't harm these animals. 6 b – That's a very big hole. 3b c 5 d 2 b 3 e 4 f 1 4 2a 3g 4e 5d 6 b 7 c The sound /f/ is written with the letters 'f' (fun) or 'ff' (fluffy). 5 Other spelling: 'ph' (photo), 'fe' (wife). UNIT 38 /v/ van Minimal pairs A 2b Pair 2: 2, 2, 1, 2, 1 Pair 3: 1, 1, 1, 2, 2 Pair 4: 1, 2, 1, 2, 1

Pair 5:

Pair 6:

1(2)

2d

2, 2, 1, 1, 2

1, 2, 1, 1, 2

3(1)

4(2)

5 (2)

6(1)

2(1)

2e

Pair 1: Safe here?/Save here?

Pair 2: Fine in the garden?/Vine in the garden?

Pair 3: It's a fail?/It's a veil?

Pair 4: This room has a few?/This room has a view?

Pair 5: They need a fast ship?/They need a vast ship?

Pair 6: Ferry late?/Very late?

Minimal pairs B

2b Pair 2: 1, 1, 1, 1, 2

Pair 3: 2, 1, 2, 1, 2

Pair 4: 1, 2, 2, 1, 2

Pair 5: 2, 2, 1, 2, 1

Pair 6: 1, 1, 1, 2, 2

2d 1 (2) 2 (2) 3 (1) 4 (1) 5 (1) 6 (2)

2e Pair 1: They're good bets./They're good vets.

Pair 2: He wore his best./He wore his vest.

Pair 3: Can they <u>lift</u> that <u>ban</u>?/Can they <u>lift</u> that <u>van</u>?

Pair 4: We <u>need</u> more <u>bolts</u>./We <u>need</u> more <u>volts</u>.

Pair 5: <u>Jones</u> won the <u>boat</u>./<u>Jones</u> won the <u>vote</u>.

Pair 6: It's a berry red colour./It's a very red colour.

2f 1 a – We always lift carefully.

2 b - Halve the apple.

3 a - New York is a fast city.

4 a – We've got the boat.

5 a – There should be fifty bolts.

6 a - Is safe an adjective or a verb?

at a <u>village./in a valley./driving a van./of November./very cold./of the photograph.</u>

4b 1 <u>van</u> ... The <u>far</u>mer.

2 vine Four.

3 villagers ... In the valley.

4 arriving ... Arriving.

5 fir tree A vine.

6 five fir trees? ... Five.

5 The sound v is written with the letter v (van).

Other spellings: 've' (have), 'f' (of).

UNIT 39 /w/ window

2b Pair 2: 1, 2, 2, 2, 1 Pair 3: 2, 2, 1, 1, 2 Pair 4: 1, 2, 1, 2, 1

Pair 5: 2, 2, 1, 1, 1

2d 1 (2) 2 (1) 3 (2) 4 (1) 5 (2) 6 (1)

Pair 1: \underline{V} didn't come before \underline{U} ./ \underline{We} didn't come before \underline{you} .

Pair 2: That's the vest./That's the west.

Pair 3: The dog's vet./The dog's wet.

Pair 4: This is my best vine./This is my best wine.

Pair 5: It's a blue veil./It's a blue whale.

2f 1 a – What a beautiful vine!

2 b – He wrote 'we' at the beginning of the sentence.

3 a - Please change this veal.

4 b – This book is worse.

5 b – We were surprised to see some whales in the water.

6 a – Give him the vet food.

3c (4) <u>Oh</u> ... <u>Will</u> ... <u>Well</u> ... <u>happ</u>

(4) ... went ... love ... walk ... woods ...

(6) Oh ... wet ... Was ... ver ... wet ... Wednes ...

(6) ... was ... cold ... wet ... wear ... ver ... clothes

(4) ... walked ... quick ... keep ... warm

(6) ... that ... woods ... next ... rail ... not ... quiet ...

(6) Yes ... fur ... way ... rail ... ver ... quiet

(4) ... <u>wild</u> ... <u>squir</u> ... <u>ev</u> ... <u>coun</u>

(2) <u>twen</u> ... <u>squirr</u>

(5) ... \underline{twen} ... \underline{squirr} ... \underline{what} ... \underline{do} ... \underline{lunch}

(2) ... <u>pic</u> ... <u>squirr</u>

(5) ... <u>too</u> ... <u>wet</u> ... <u>Af</u> ... <u>went</u> ... <u>res</u> ...

(6) twelve ... clock ... wal ... cake ... sweet ... wine ...

(1) <u>won</u> ...

(3) <u>So</u> ... <u>Will</u> ... <u>Well</u> ...

(1) Well ...

4a 1 d 2 a 3 h 4 b 5 c 6 g 7 e 8 f

4b 3 <u>Vic</u>tor (new information) 4 <u>Why</u> (old information)

5 <u>Vic</u>tor (new information) 6 <u>Where</u> (old information).

4c 1 A: Helloweverybody. Howware you?
B: HellowEmma. OhwI'm OK nowwI had the fluwand felt terrible.
2 A: Whowisn't here?
B: Joewisn't. A fewwothers aren't.
3 A: Is SuewOK? Anybody knowwabout Sue?

B: I don't know if Sue is off with the flu as well.

4 A: How dowI get towa garage?
B: You gowunder a bridge and throughwa village.

5 A: Do you wunderstand? B: Now I don't really.

6 A: Oh wit's so unfair! You always get two ice creams. B: Grow up!

5 The sound /w/ is usually written with the letter 'w' (well). Other spellings: 'wh' (what), 'qu' (quick), 'o' (one).

UNIT 40 /j/ yellow

2b Pair 2: 1, 1, 2, 1, 2
Pair 3: 1, 1, 1, 2, 2
Pair 4: 2, 2, 1, 2, 1
Pair 5: 2, 1, 2, 1, 2

2d 1 (1) 2 (1) 3 (2) 4 (2) 5 (2)

Pair 1: That's a wonderful joke./That's a wonderful yolk.

Pair 2: There's no juice./There's no use.

Pair 3: Would you like jam?/Would you like yam?

Pair 4: <u>Iess</u>, I <u>love</u> you./<u>Yes</u>, I <u>love</u> you.

Pair 5: He sang over the jeers./He sang over the years.

2f 1 b – That's a bad yolk.

2 a - Let's eat jam.

3 a - Jess, let's go to the cinema.

4 b - These were terrible years for him.

5 a – What juice is that?

6 a - He hasn't flown by jet.

3b 1 university 2 music 3 tuba 4 knew 5 New 6 tubes 7 Europe 8 stupid

4a 1b 2a 3d 4e 5c

4b 1 A: Let's play a card game. B: OK ! I'll deal.

2 A: That boy is very rude.

B: Yes. He jought to be more polite.

3 A: Are those printouts of my emails? B: Yes, they are.

- 4 A: Hej always feels sad when he's alone.
 - B: Ii understand. Ii often do too.
- 5 A: Say it again, please.
 - B: I said today is my eightieth birthday.
- 6 A: They all had a good cry at the funeral.
 - B: There wasn't a dryjeyej in the church.
- The sound /j/ is written with the letters 'y' (yes) or 'u' (student).

 Other spelling 'ew' (new).

UNIT 41 /h/ hat

- **2b** Pair 2: 1, 2, 2, 1, 1
 - Pair 3: 2, 1, 1, 2, 1
 - Pair 4: 1, 1, 2, 2, 2
 - Pair 5: 2, 1, 2, 1, 2
 - Pair 6: 2, 2, 1, 1, 2
- 2d 1 (1) 2 (2) 3 (2) 4 (1) 5 (2) 6 (1)
- 2f 1 a I don't like these eels.
 - 2 a He hurt his foot, leg and arm.
 - 3 b These children have got beautiful high brows.
 - 4 b Do you like heart?
 - 5 b 'How!' he shouted loudly.
 - 6 a What lovely air!
- 3c 2 how/injured 3 hospital/ambulance 4 hit/ice-cream
 - 5 having/operation 6 Helena/unhappy 7 he/all
- 4b 1 Who found (h)im?
 - 2 What's (h) is name? Harry?
 - 3 Who else (h) ave you spoken to? She's (h) is wife?
 - 4 What's (h)er phone number? She hasn't a phone? (H)as she got a mobile?
 - 5 What (h) as the neighbour said about (h) im?
 - 6 What (h)ad (h)e eaten?
- The sound /h/ is written with the letter 'h' (hill). Other spelling: 'who' (who).

UNIT 42 /θ/ thin

Minimal pairs A

- **2b** Pair 2: 1, 1, 2, 2, 1
 - Pair 3: 1, 2, 2, 2, 1
 - Pair 4: 2, 2, 1, 2, 1
 - Pair 5: 2, 2, 2, 1, 1

```
218 Key
```

2d 1 (2) 2 (1) 3 (2) 4 (1) 5 (1) 6 (2)

2e Pair 1: What a <u>sweet</u> little <u>mouse!/What a sweet</u> little <u>mouth!</u>

Pair 2: Is this sum OK?/Is this thumb OK?

Pair 3: It's very sick./It's very thick.

Pair 4: He's sinking./He's thinking.

Pair 5: There's a mountain pass./There's a mountain path.

Minimal pairs B

2b Pair 2: 1, 1, 2, 2, 1

Pair 3: 1, 1, 1, 2, 1

2d 1 (2) 2 (1) 3 (1) 4 (2)

2e Pair 1: He's got a first./He's got a thirst.

Pair 2: A fin soup, please./A thin soup, please.

Pair 3: I'd like a half./I'd like a hearth.

Minimal pairs C

2b Pair 2: 1, 2, 2, 1, 2

Pair 3: 1, 1, 2, 2, 1

2d 1 (2) 2 (2) 3 (2) 4 (1)

2e That's a big <u>tree</u>./That's a big <u>three</u>.

The President sends his tanks./The President sends his thanks.

The knife was hidden in a sheet./The knife was hidden in a sheath.

2f 1 a - I always sink in the bath.

2 b – He's got a big mouth.

3 a - Don't burn it. That saucepan is only tin.

4 b - The teacher thought quickly.

5 a – Look at that moss on that stone.

6 a - The two men fought very hard.

3c 2 month 3 three 4 mathematician 5 Roth's 6 I

4b 2c 3e 4a 5g 6d 7f

The sound θ is written with the letters 'th' (think).

UNIT 43 /ð/ the feather

Minimal pairs A

2b Pair 2: 1, 1, 1, 2, 2

Pair 3: 1, 2, 1, 2, 1

Pair 4: 2, 2, 1, 1, 2

Pair 5: 2, 1, 1, 2, 2

2d 1(1) 2(2) 3(2) 4(1) 5(2)

Pair 1: <u>Smith</u> is <u>bigger</u>, Dan <u>Jones</u>./<u>Smith</u> is bigger than Jones.

Pair 2: Day arrived./They arrived.

Pair 3: Jim dares his friend./Jim there's his friend.

Pair 4: Doze after lunch./Those after lunch.

Pair 5: I don't know her sister, Ida./I don't know her sister either.

Minimal pairs B

2b Pair 2: 2, 1, 1, 2, 1

Pair 3: 1, 1, 2, 2, 2

Pair 4: 2, 2, 1, 1, 2

2d 1 (1) 2 (2) 3 (2) 4 (1)

2e Pair 1: The <u>shop</u> sign said '<u>Clo</u>sing'./The <u>shop</u> sign said '<u>Clo</u>thing'.

Pair 2: Breeze means air moving./ Breathe means air moving.

Pair 3: The boos echoed loudly./The booth echoed loudly.

Pair 4: That's a large size./That's a large scythe.

2f l a – We don't like his wife, Ida.

2 a – Day came later than in summer.

3 a – Jim dares his friend.

4 a – She needs a smaller size.

5 b – Will they sea bathe?

6 b – The booth sounded very bad.

4b 1d 2e 3g 4c 5f 6a 7b

The sound /ð/ is written with the letters 'th' (the, this, that, these, those, they, there, their, they're, then, that, them).

UNIT 44 REVIEW

1 1 we 2 how 3 foe 4 thigh 5 this

2 1 coughed, laughed, lofty, soft, lift

2 months, lengths, Judith's, naturopaths, tablecloths

3 Swedish, sweeten, swum, swear, suite, swift

3 I jasked you <u>a</u> question, Wesley.

Oh wI'm sorry i I didn't hear you, Yasmin.

You woften do that, and I jalways get annoyed.

Oh wis that so? Why is that, Yasmin?

It's just annoying! Why jare you doing it, Wesley?

Just to wannoy you, Yasmin.

4 <u>valley village beautiful railway Europe perhaps hos</u>pital mathema<u>tic</u>ian author leather

Additional review task

- Unit 37 funny, photographer, afternoon, Fred Phillips, photograph, myself, wife, Phillippa, fill, form, felt-tipped, prefer, full, front, profile, finished, sofa, comfortable, feels, fine, friendly, laugh, difficult, if, soft, beautiful, for, fifth, February, phone, office, after, five
- Unit 38 view, Vander, lived, very, Victor, five, Vivienne, arrived, of, lovely, have, village, valley, love, living
- Unit 39 walk, woods, William, Wednesday, Winona, well, what, we, went, wet, wasn't, Wednesday, were, wearing, warm, walked, railway, quiet, away, was, wild, squirrels, everywhere, twenty, with, afterwards, twelve, walnut, sweet, white, wine, wonderful
- Unit 40 stupid, Yee, you, use, York, Young, yes, university, years, Hugh Yip, music, student, used to, yellow, beautiful, tunes, tuba, knew, news, millionaire, New York, produces, onion, stew, tubes, Europe, newspaper, yesterday
- Unit 41 horrible, Hi, Holly, have, heard, happened, Helena's, husband, has, had, his, horse, how, he, he's, hospital, happen, hit, behind, house, having, unhappy, perhaps, he'll, hope
- Unit 42 Catherine, Ruth, Samantha Roth, thirty, thought, thirty-three, Samantha's, birthday, Thursday, month, Roths', worth, thousand, three, author, moths, mathematician, thirsty, something, nothing, thank you
- Unit 43 Miss Brothers, the, with, there, together, feathers, other, that, either, leather, another, than, smoother, rather, clothes

 Note: with can also be pronounced /wiθ/.

UNIT 45 /m/ mouth

The <u>mile</u> is very <u>old</u>.

This is mine.

He loves his mummy.

I want a comb.

He's proud of his name.

- 2 met 3 remember 4 manners 5 come 6 make 7 maybe 8 time 9 Mum 10 tomorrow
- 4c 1 What did you say?
 - 2 I'm thinking about what to say.
 - 3 Yes.
 - 4 How nice!
 - 5 What did you say?
 - 6 Yes.
 - 7 How nice!
- The sound /m/ is written with the letter 'm' (make).
 Other spelling: 'mm' (summer), 'mn' (autumn), 'me' (time).

UNIT 46 /n/ nose

2b Pair 2: 1, 2, 2, 1, 2

Pair 3: 2, 2, 1, 2, 1

Pair 4: 1, 1, 2, 1, 2

Pair 5: 1, 2, 1, 2, 1

2d 1 (2) 2 (2) 3 (1) 4 (2) 5 (2)

2e Pair 1: c) **oOoooO** The <u>mile</u> is very <u>old</u>./The <u>Nile</u> is very <u>old</u>.

Pair 2: b) **ooO** This is mine./This is nine.

Pair 3: e) ooOo He loves mummy./He loves money.

Pair 4: a) **oooO** I want a <u>comb</u>./I want a <u>cone</u>.

Pair 5: d) oOooO He's proud of his name./He's proud of his mane.

2f 1 b - I want two cones, please.

2 b – I'll give you nine.

3 b - What a beautiful mane!

4 b - I only want sunflowers.

5 a – Please warm the children.

6 b – He loves his mummy.

3c 1 Nelson 2 Certainly 3 station 4 oven 5 garden 6 eleven

7 television 8 prison.

The sound /n/ is written with the letter 'n' (no).

Other spellings: 'kn' (know), 'nn' (funny), 'ne' (phone).

UNIT 47 /ŋ/ ring

Minimal pairs A

2b Pair 2: 2, 2, 1, 1, 2

Pair 3: 1, 2, 1, 1, 2

Pair 4: 2, 2, 1, 1, 1

Pair 5: 1, 1, 2, 2, 1

Pair 6: 1, 2, 1, 2, 1

2d 1 (1) 2 (2) 3 (2) 4 (1) 5 (2) 6 (1)

2e Pair 1: What a win!/What a wing!

Pair 2: Why this thin?/Why this thing?

Pair 3: Ban the book./Bang the book.

Pair 4: They ran for an hour./They rang for an hour.

Pair 5: She has never run before./She has never rung before.

Pair 6: Is it Ron?/Is it wrong?

Minimal pairs B

2b Pair 2: 2, 2, 1, 1, 1

Pair 3: 1, 1, 2, 1, 2

Pair 4: 1, 1, 2, 1, 1

Pair 5: 1, 1, 1, 2, 2

2d 1 (1) 2 (1) 3 (2) 4 (2) 5 (1

2e Pair 1: I'll give you a wink./I'll give you a wing.

Pair 2: He's sinking./He's singing.

Pair 3: The rink was a perfect circle./The ring was a perfect circle.

Pair 4: What a terrible stink!/What a terrible sting!

Pair 5: Bank it quickly./Bang it quickly.

2f 1 a – That's Ron.

2 b - Somebody rang.

3 a – Tom always sinks in the bath.

4 b - What a beautiful wink!

5 c - You should bang it.

6 b – This is not the right place for sinkers.

3b evening morning; talking singing; putting hanging; saying doing; interesting pink; falling going; whispering shouting; walking running; thinking about getting my revenge sleeping

4a 1 What's Angus Lang doing? He's banging some nails into the wall.

2 What's Angus doing? He's hanging some strong string on the nail.

3 What's Susan Lang doing? She's bringing something for Angus to drink.

4 What's Mr Lang doing? He's hanging from the string.

 $5\,\mbox{What's}$ Mrs Lang doing? She's ringing the bell.

6 What's Duncan King doing? He's sleeping.

The sound /ŋ/ is written with the letters 'ng' (sing).
Other spelling: 'n' (drink, English).

UNIT 48 /l/ letter

2b Pair 2: 1, 2, 1, 1, 2

Pair 3: 2, 2, 1, 2, 1

Pair 4: 1, 2, 2, 2, 1

Pair 5: 2, 2, 1, 2, 1

2d 1 (2) 2 (1) 3 (2) 4 (2) 5 (2

2e Pair 1: We need <u>no tables./We need low tables.</u>

Pair 2: It's a bright night./It's a bright light.

Pair 3: That <u>nine</u> is too <u>long</u>./That <u>line</u> is too <u>long</u>.

Pair 4: I love Jenny./I love jelly.

Pair 5: That's a snapping noise./That's a slapping noise.

2f l a – Look! The moon's shining. What a lovely night!

2 a – There are no chairs here.

3 a - This shouldn't be on the bin.

4 b – It's a lot of string.

5 a – I'm wearing snow shoes.

6 b – I'm going to buy some slacks.

3c 1 early 2 o'clock 3 left 4 lamb 5 salad 6 olives 7 really

8 glass 9 slice 10 jelly

4d 1 beautiful 2 careful 3 special 4 sensible 5 gentleman

6 bicycle

The sound /l/ is written with the letter 'l' (like).

Other spellings: 'le' (apple), 'll' (all).

UNIT 49 /r/ rain

2b Pair 2: 2, 1, 2, 2, 1

Pair 3: 1, 2, 1, 2, 2

Pair 4: 2, 1, 1, 1, 2

Pair 5: 1, 2, 2, 1, 1

Pair 6: 2, 2, 1, 1, 1

2d 1(1) 2(2) 3(1) 4(2) 5(1) 6(1)

2e Pair 1: a) **ooOO** It's the <u>long road</u>./It's the <u>wrong road</u>.

Pair 2: c) **ooO** Is it <u>light</u>?/Is it <u>right</u>?

Pair 3: d) **ooOO** It's a <u>long load</u>./It's a <u>long road</u>.

Pair 4: f) oooOo Do you like jelly?/Do you like Jerry?

Pair 5: e) **oOoOo** I'd <u>like</u> to <u>fly</u> it./I'd <u>like</u> to fry it.

Pair 6: b) OoO There's some glass./There's some grass.

2f 1 a – That sentence is long.

2 b – Susan likes Jerry.

3 a – There's some glass in the garden.

4 a – Please collect the homework.

5 b - We walked in the rain.

6 b - This is a free house.

4a 1 he's a lorry driver.

2 she's a waitress.

3 he's a pilot.

4 she's a <u>sec</u>retary

5 she's a librarian.

The sound /r/ is written with the letter 'r' (red).
Other spellings: 'rr' (tomorrow), 'wr' (write).

UNIT 50 REVIEW

- 1 1 pang 2 mull 3 sun 4 Tim 5 rye
- 2 1 bridge, umbrella, brush, embrace, bride
 - 2 wrongs, kings, springs, songs, thongs
- eleven, forbidden, prison, certainly, kitchen, passenger, person, television, listen, suddenly, oven
- 4 Syllabic /l/ minimal, syllable, table, careful, central, example, little, special Syllabic /m/ random, system, rhythm, madam, bottom, curriculum

Additional review task

- Unit 45 Mum, muffins, Malcolm, Mrs MacCallum, may, Tim Mitcham, come, home, me, tomorrow, met, him, summer, small, remember, smart, charming, manners, family, from, Cambridge, make, some, home-made, tomorrow, mm, maybe, time, coming
- Unit 46 accommodation agency, morning, name, Martin Nelson, manager, can, want, an, apartment, in, central, London, certainly, rent, no, than, £1,000 (one thousand pounds), month, don't, often, inexpensive, not, one, £2,179 (two thousand, one hundred and seventy-nine pounds), Notting Hill, down, near, station, Northend Avenue, furnished, unfurnished, kitchen, oven, forbidden, garden, friends, eleven, evening, noise, and, television, 11.15 (eleven, fifteen), prison
- Unit 47 Duncan King, lying, trying, standing, watching, Angus Lang, bang, Langs, doing, morning, singing, banging, looking, hanging, strong, string, bringing, something, interesting, putting, happening, going, holding, fingers, shouting, helping, running, ringing, RING!, sleeping
- Unit 48 early, lunch, Lesley, Lily Carpello, nearly, always, hello, only, eleven, o'clock, later, usually, left, like, leg, lamb, please, plate, salad, lettuce, black, olives, lovely, really, glass, lemonade, love, slice, melon, yellow, jelly
- Unit 49 proud, parent, are all, children, grown, Ruth, Lara, Ruby, cleverest, librarian, library, very, interesting, Laura, secretary, central, railway, Rose, pretty, waitress, restaurant, Paris, married, electrician, Jerry, Roland, drives, lorry, everywhere in Europe, really, countries, drive, France, Austria, Greece, Russia, Australia, America

OVERVIEW

- 1 1 bit 2 could 3 A 4 T 5 show 6 V 7 pan
- 2 1
- 3 2c 3a 4g 5f 6e 7d

Track listings

CD A

Track A1 - A75

Duration: 70' 57"

CD B

Track B1 - B96

Duration: 76' 23"

CD C

Track C1 - C73

Duration: 71' 52"

CD D

Track D1 - D81

Duration: 70' 15"

Ship or Sheep?

An intermediate pronunciation course

Do you have trouble with your pronunciation? Are you sometimes misunderstood, even when you know the word is right? This book can help you!

This fully-revised edition of the classic title, now in full colour, will help you make the distinction between similar sounds and make sure that you are understood – first time.

The new edition has been re-written to make it suitable for either self-study or classroom use.


- MORE AUDIO
 Four audio CDs give lots of listening and pronunciation practice.
- EASY TO USE
 Stand-alone units allow you to focus on sounds that you find difficult.
- SYSTEMATIC
 Each unit offers comprehensive practice of sounds, with additional work on stress and intonation.
- EXTRA WEB SUPPORT
 Visit www.cambridge.org/elt/shiporsheep for extra practice and support.

The book comes in a self-study pack with four audio CDs. The book is also available separately for classroom use.

We also recommend the following titles:







ISBN 978-0-521-68087-5

